

DATA SHEET

AV103-12, AV103-12LF: GaAs IC 35 dB Voltage Variable Attenuator Single Positive Control 0.5–2.5 GHz

Features

- Single positive 5 V control voltage
- 35 dB attenuation Range @ 0.9 GHz
- Less than ±1 dB attenuation change over temperature
- Excellent linearity performance
- Available lead (Pb)-free and RoHS-compliant MSL-1 @ 260 °C per JEDEC J-STD-020

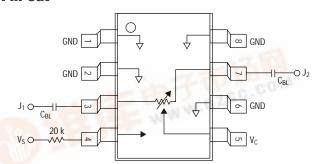
Description

The AV103-12 GaAs IC FET voltage variable attenuator provides 35 dB attenuation range at 900 MHz controlled by a single positive voltage. The VVA has a linear transfer curve of 9 dB/V slope, with input and output VSWR better than 2.1:1 over all states. Its attenuation range at 1900 MHz is 33 dB. It operates with supply voltage of 5 V and control voltage of 0 V to 5 V in a low-cost SOIC-8 package. The RF ports require 100 pF DC blocking capacitors.



Skyworks offers lead (Pb)-free, RoHS (Restriction of Hazardous Substances)-compliant packaging.

Pin Out



DC blocking capacitors (C_{BL}) supplied externally. $C_{BL}=100\ pF$ for operation $>\!500\ MHz$.

Electrical Specifications at 25 °C ($V_S = 5 V$)

Parameter ⁽¹⁾	Frequency	Min.	Тур.	Max.	Unit
Insertion loss $(V_C = 5 V)$	0.5-1.0 GHz		2.5	2.7	dB
	1.0-2.0 GHz		2.8	3.0	dB
	2.0-2.5 GHz		3.2	3.4	dB
Maximum attenuation $(V_C = 0 V)^{(2)}$	0.5-0.8 GHz	28	32	CC.DU	dB
	0.8-1.0 GHz	31	35		dB
	1.0-1.7 GHz	30	34		dB
	1.7-2.0 GHz	29	33		dB
	2.0-2.5 GHz	28	32		dB
VSWR (I/O) ⁽³⁾	0.5–2.5 GHz		2.1:1		

- 1. All measurements made in a 50 Ω system, unless otherwise specified.
- 2. Maximum attenuation includes insertion loss.
- 3. For worst-case state.



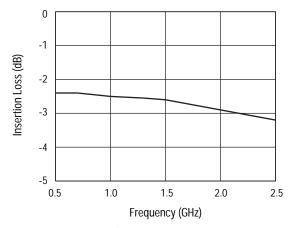
Operating Characteristics at 25 °C ($V_S = 5 V$)

Parameter ⁽¹⁾	Condition	Frequency	Min.	Тур.	Max.	Unit
Switching characteristics						
Rise, on	10/90% or 50% CTL to 90% RF			130		ns
Fall, off	90/10% RF or 50% CTL to 10% RF			60		ns
Intermodulation intercept point (IIP3)(2)	For two-tone input power 0 dBm	0.9 GHz		12		dBm
Thermal resistance				25		°C/W
Control voltage (V _C)			0		V _S	V
Supply voltage (V _S)				5		V
Control current (I _C)				1.1 x V _C		mA
Supply current (I _S)				150		μA

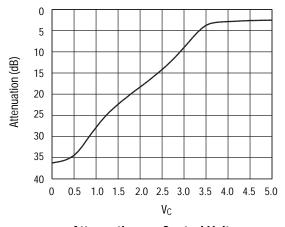
^{1.} All measurements made in a 50 Ω system, unless otherwise specified.

Typical Performance Data @ 0.9 GHz

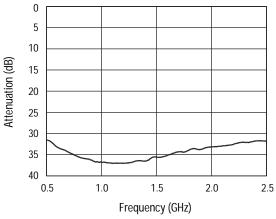
(Unless Otherwise Specified)



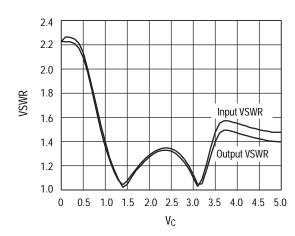
Insertion Loss vs. Frequency



Attenuation vs. Control Voltage

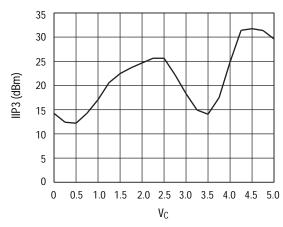


Maximum Attenuation vs. Frequency

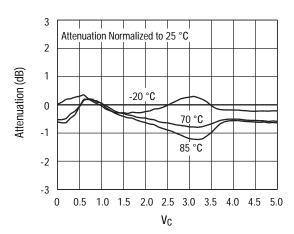


VSWR vs. Control Voltage

^{2.} For worst-case state.



Input IP3 vs. Control Voltage



Attenuation vs. Control Voltage Over Temperature

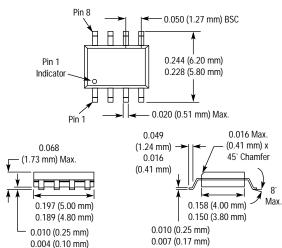
Absolute Maximum Ratings

•				
Characteristic	Value			
RF input power	50 mW > 500 MHz			
Supply voltage	4 to 8 V			
Control voltage	-0.2 V, +6.5 V (Do not allow control voltage to exceed Vs voltage.)			
Operating temperature	-40 °C to +85 °C			
Storage temperature	-65 °C to +150 °C			

Performance is guaranteed only under the conditions listed in the specifications table and is not guaranteed under the full range(s) described by the Absolute Maximum specifications. Exceeding any of the absolute maximum/minimum specifications may result in permanent damage to the device and will void the warranty.

CAUTION: Although this device is designed to be as robust as possible, ESD (Electrostatic Discharge) can damage this device. This device must be protected at all times from ESD. Static charges may easily produce potentials of several kilovolts on the human body or equipment, which can discharge without detection. Industry-standard ESD precautions must be employed at all times.

SOIC-8



Recommended Solder Reflow Profiles

Refer to the "<u>Recommended Solder Reflow Profile</u>" Application Note.

Tape and Reel Information

Refer to the "Discrete Devices and IC Switch/Attenuators Tape and Reel Package Orientation" Application Note.

Copyright © 2002, 2003, 2004, 2005, 2006, 2007, Skyworks Solutions, Inc. All Rights Reserved.

Information in this document is provided in connection with Skyworks Solutions, Inc. ("Skyworks") products or services. These materials, including the information contained herein, are provided by Skyworks as a service to its customers and may be used for informational purposes only by the customer. Skyworks assumes no responsibility for errors or omissions in these materials or the information contained herein. Skyworks may change its documentation, products, services, specifications or product descriptions at any time, without notice. Skyworks makes no commitment to update the materials or information and shall have no responsibility whatsoever for conflicts, incompatibilities, or other difficulties arising from any future changes.

No license, whether express, implied, by estoppel or otherwise, is granted to any intellectual property rights by this document. Skyworks assumes no liability for any materials, products or information provided hereunder, including the sale, distribution, reproduction or use of Skyworks products, information or materials, except as may be provided in Skyworks Terms and Conditions of Sale.

THE MATERIALS, PRODUCTS AND INFORMATION ARE PROVIDED "AS IS" WITHOUT WARRANTY OF ANY KIND, WHETHER EXPRESS, IMPLIED, STATUTORY, OR OTHERWISE, INCLUDING FITNESS FOR A PARTICULAR PURPOSE OR USE, MERCHANTABILITY, PERFORMANCE, QUALITY OR NON-INFRINGEMENT OF ANY INTELLECTUAL PROPERTY RIGHT; ALL SUCH WARRANTIES ARE HEREBY EXPRESSLY DISCLAIMED. SKYWORKS DOES NOT WARRANT THE ACCURACY OR COMPLETENESS OF THE INFORMATION, TEXT, GRAPHICS OR OTHER ITEMS CONTAINED WITHIN THESE MATERIALS. SKYWORKS SHALL NOT BE LIABLE FOR ANY DAMAGES, INCLUDING BUT NOT LIMITED TO ANY SPECIAL, INDIRECT, INCIDENTAL, STATUTORY, OR CONSEQUENTIAL DAMAGES, INCLUDING WITHOUT LIMITATION, LOST REVENUES OR LOST PROFITS THAT MAY RESULT FROM THE USE OF THE MATERIALS OR INFORMATION, WHETHER OR NOT THE RECIPIENT OF MATERIALS HAS BEEN ADVISED OF THE POSSIBILITY OF SUCH DAMAGE.

Skyworks products are not intended for use in medical, lifesaving or life-sustaining applications, or other equipment in which the failure of the Skyworks products could lead to personal injury, death, physical or environmental damage. Skyworks customers using or selling Skyworks products for use in such applications do so at their own risk and agree to fully indemnify Skyworks for any damages resulting from such improper use or sale.

Customers are responsible for their products and applications using Skyworks products, which may deviate from published specifications as a result of design defects, errors, or operation of products outside of published parameters or design specifications. Customers should include design and operating safeguards to minimize these and other risks. Skyworks assumes no liability for applications assistance, customer product design, or damage to any equipment resulting from the use of Skyworks products outside of stated published specifications or parameters.

Skyworks, the Skyworks symbol, and "Breakthrough Simplicity" are trademarks or registered trademarks of Skyworks Solutions, Inc., in the United States and other countries. Third-party brands and names are for identification purposes only, and are the property of their respective owners. Additional information, including relevant terms and conditions, posted at www.skyworksinc.com, are incorporated by reference.