### 查询BAS20HT1G供应商

# BAS20HT1

Preferred Device

# **High Voltage Switching Diode**

#### Features

• Pb–Free Package is Available

### **MAXIMUM RATINGS**

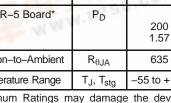
Rating	Symbol	Value	Unit
Continuous Reverse Voltage	V <sub>R</sub>	200	Vdc
Repetitive Peak Reverse Voltage	V <sub>RRM</sub>	200	Vdc
Peak Forward Current	١ <sub>F</sub>	200	mAdc
Peak Forward Surge Current	I <sub>FM(surge)</sub>	625	mAdc

#### THERMAL CHARACTERISTICS

Characteristic	Symbol	Max	Unit	
Total Device Dissipation FR-5 Board* $T_A = 25^{\circ}C$ Derate above 25°C	P <sub>D</sub>	200 1.57	mW mW/°C	
Thermal Resistance Junction-to-Ambient	$R_{\thetaJA}$	635	°C/W	
Junction and Storage Temperature Range	T <sub>J</sub> , T <sub>stg</sub>	-55 to +150	°C	

Stresses exceeding Maximum Ratings may damage the device. Maximum Ratings are stress ratings only. Functional operation above the Recommended Operating Conditions is not implied. Extended exposure to stresses above the Recommended Operating Conditions may affect device reliability. \*FR-5 Minimum Pad

ELECTRICAL CHARACTERISTICS (T <sub>A</sub> = 25°C unless otherwise noted)				
Characteristic	Symbol	Min	Max	Unit
OFF CHARACTERISTICS				
Reverse Voltage Leakage Current ( $V_R = 200 \text{ Vdc}$ ) ( $V_R = 200 \text{ Vdc}, T_J = 150^{\circ}\text{C}$ )	I <sub>R</sub>		1.0 100	μAdc
Reverse Breakdown Voltage (I <sub>BR</sub> = 100 μAdc)	V <sub>(BR)</sub>	250	-	Vdc
Forward Voltage (I <sub>F</sub> = 100 mAdc) (I <sub>F</sub> = 200 mAdc)	VF	10	1000 1250	mV
Diode Capacitance $(V_R = 0, f = 1.0 \text{ MHz})$	CD	-	5.0	pF
Reverse Recovery Time ( $I_F = I_R = 30 \text{ mAdc}, R_L = 100 \Omega$ )	t <sub>rr</sub>	-	50	ns





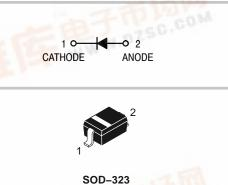
,24小时加急出货

专业PCB打样工厂

## **ON Semiconductor®**

http://onsemi.com

# **HIGH VOLTAGE** SWITCHING DIODE



**CASE 477** STYLE 1

## MARKING DIAGRAM



JR = Specific Device Code M = Date Code\*

= Pb-Free Package

(Note: Microdot may be in either location) \*Date Code orientation may vary depending upon manufacturing location.

## **ORDERING INFORMATION**

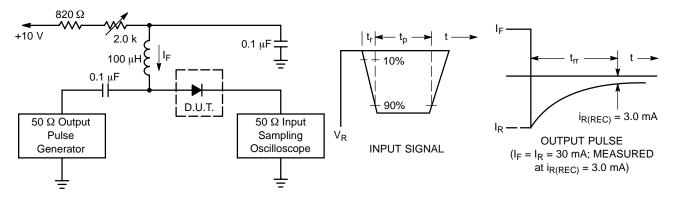
Device	Package	Shipping <sup>†</sup>
BAS20HT1	SOD-323	3000/Tape & Reel
BAS20HT1G	SOD-323 (Pb-Free)	3000/Tape & Reel

+For information on tape and reel specifications, including part orientation and tape sizes, please refer to our Tape and Reel Packaging Specification Brochure, BRD8011/D.

Preferred devices are recommended choices for future use and best overall value.



## BAS20HT1



Notes: 1. A 2.0 k $\Omega$  variable resistor adjusted for a Forward Current (I<sub>F</sub>) of 30 mA. 2. Input pulse is adjusted so I<sub>R(peak)</sub> is equal to 30 mA. 3. t<sub>p</sub> » t<sub>rr</sub>



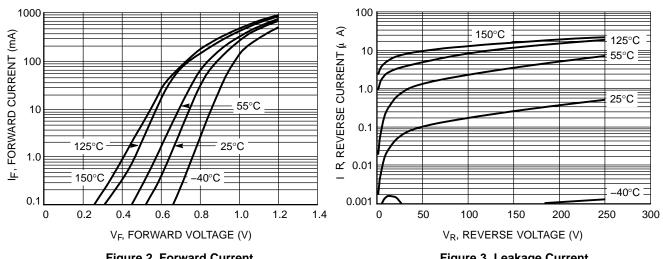




Figure 3. Leakage Current

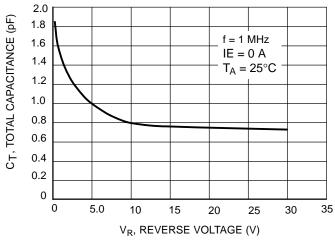
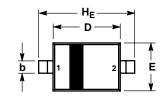


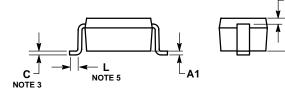
Figure 4. Total Capacitance

## BAS20HT1

#### PACKAGE DIMENSIONS

SOD-323 CASE 477-02 **ISSUE G** 





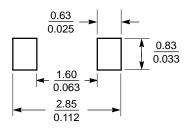
NOTES: 1. DIMENSIONING AND TOLERANCING PER ANSI

- Y14.5M, 1982. CONTROLLING DIMENSION: MILLIMETERS. 2. 3.
- LEAD THICKNESS SPECIFIED PER L/F DRAWING WITH SOLDER PLATING.
- 4.
- DIMENSIONS A AND B DO NOT INCLUDE MOLD FLASH, PROTRUSIONS OR GATE BURRS. DIMENSION L IS MEASURED FROM END OF 5. RADIUS

	MILLIMETERS			INCHES		
DIM	MIN	NOM	MAX	MIN	NOM	MAX
Α	0.80	0.90	1.00	0.031	0.035	0.040
A1	0.00	0.05	0.10	0.000	0.002	0.004
A3	0.15 REF			0.006 REF		
b	0.25	0.32	0.4	0.010	0.012	0.016
С	0.089	0.12	0.177	0.003	0.005	0.007
D	1.60	1.70	1.80	0.062	0.066	0.070
Е	1.15	1.25	1.35	0.045	0.049	0.053
L	0.08			0.003		
HE	2.30	2.50	2.70	0.090	0.098	0.105

STYLE 1: PIN 1. CATHODE 2. ANODE

#### **SOLDERING FOOTPRINT\***



\*For additional information on our Pb-Free strategy and soldering details, please download the ON Semiconductor Soldering and Mounting Techniques Reference Manual, SOLDERRM/D.

ON Semiconductor and 💷 are registered trademarks of Semiconductor Components Industries, LLC (SCILLC). SCILLC reserves the right to make changes without further notice to any products herein. SCILC makes no warranty, representation or guarantee regarding the suitability of its products for any particular purpose, nor does SCILC assume any liability arising out of the application or use of any product or circuit, and specifically disclaims any and all liability, including without limitation special, consequential or incidental damages. "Typical" parameters which may be provided in SCILLC data sheets and/or specifications can and do vary in different applications and actual performance may vary over time. All operating parameters, including "Typicals" must be validated for each customer application by customer's technical experts. SCILLC does not convey any license under its patent rights nor the rights of others. SCILLC products are not designed, intended, or authorized for use as components in systems intended for surgical implant into the body, or other applications intended to support or sustain life, or for any other application in which the failure of the SCILLC product could create a situation where personal injury or death may occur. Should Buyer purchase or use SCILLC products for any such unintended or unauthorized application, Buyer shall indemnify and hold SCILLC and its officers, employees, subsidiaries, affiliates, and distributors harmless against all claims, costs, damages, and expenses, and reasonable attorney fees arising out of, directly or indirectly, any claim of personal injury or death associated with such unintended or unauthorized use, even if such claim alleges that SCILLC was negligent regarding the design or manufacture of the part. SCILLC is an Equal Opportunity/Affirmative Action Employer. This literature is subject to all applicable copyright laws and is not for resale in any manner

#### PUBLICATION ORDERING INFORMATION

#### LITERATURE FULFILLMENT:

Literature Distribution Center for ON Semiconductor P.O. Box 61312, Phoenix, Arizona 85082-1312 USA Phone: 480-829-7710 or 800-344-3860 Toll Free USA/Canada Fax: 480-829-7709 or 800-344-3867 Toll Free USA/Canada Email: orderlit@onsemi.com

N. American Technical Support: 800-282-9855 Toll Free USA/Canada

Japan: ON Semiconductor, Japan Customer Focus Center 2-9-1 Kamimeguro, Meguro-ku, Tokyo, Japan 153-0051 Phone: 81-3-5773-3850

ON Semiconductor Website: http://onsemi.com

Order Literature: http://www.onsemi.com/litorder

For additional information, please contact your local Sales Representative.