查询TSB43EA42供应商

TSB43EA/EB/EC42 TSB43EA/EB/EC43 Released - v1.1

TI IEEE 1394a-2000 **Consumer Electronics Solution** SLLA275A – April 2008 – Revised July 2008

捷多邦,专业PCB打样工厂,24小时加急出货

TSB43EA/EB/EC42 TSB43EA/EB/EC43 IEEE Std 1394a-2000 **Consumer Electronics Solution** Data Sheet Extract *Rev* 1.1

No duplication of this document is allowed without written consent from Texas Instruments.

Please be aware that an important notice concerning availability, standard warranty, and use in critical applications of Texas Instruments semiconductor products and disclaimers thereto appears at the end of this data sheet extract.

NOTE

Designing with this device may require extensive support. Before incorporating this device into a design, customers should contact TI or an Authorized TI Distributor.

PRODUCTION DATA Information is current as of publication date. Products conform to specifications per the terms of Texas Instruments standard warranty. Production



TEXAS

TSB43EA/EB/EC42

TSB43EA/EB/EC43

Released – v1.1

TI IEEE 1394a-2000 Consumer Electronics Solution

SLLA275A – April 2008 – Revised July 2008

Table of Contents

1	Re	vision History	3
2		erview	
3	Fe	atures	.5
	3.1	1394 Features	.5
	3.2	DTCP and AES Encryption Support for MPEG-DVB and DSS (TSB43EA42/43 and	
	TSB4	43EC42/43 Only)	
	3.3	Video Interfaces	
	3.4	External CPU Interfaces	
	3.5	DMA	.5
	3.6	Data Buffers	
	3.7	Hardware Packet Formatting for the Following Standards	
	3.8	Additional Features	.6
4	Ge	neral Information	.7
	4.1	Disclaimer	
	4.2	Package Size/Ordering information	
	4.3	Operating Voltage	
	4.4	Operating Temperature	.7
5		plication Diagram	
6		ock Diagram	
7	Me	chanical Data	11
	7.1	MicroStar™ BGA Package Information	11

List of Figures

Figure 1. TSB43EC42 in HDTV Application	8
Figure 2. TSB43EC2/43 in STB Application	
Figure 3. TSB43EA/EB/EC42, TSB43EA/EB/EC43 Block Diagram	

MicroStar BGA is a trademark of Texas Instruments.



TI IEEE 1394a-2000 **Consumer Electronics Solution** SLLA275A - April 2008 - Revised July 2008

Revision History 1

Version	Date	Notes
1.0 - Released	April 2008	Initial release
1.1 - Released	July 2008	Modification on operating ambient temperature
		range(section 4.4)



SLLA275A – April 2008 – Revised July 2008

2 Overview

The TSB43Ex42/43 is high-performance consumer electronics 1394 link layer and integrated physical layer device designed for digitally interfacing advanced video consumer electronics applications. It supports formatting and transmission of IEC61883 data, including IEC61883-1 (general), IEC61883-2 (SD-DVCR), IEC61883-4 (MPEG2-TS), and IEC61883-7 (ITU-R BO.1294 SystemB-DSS). TSB43Ex42/43 also supports standard 1394 data types, such as asynchronous, asynchronous streams, and PHY packets.

The TSB43EAxx/ECxx version incorporates DTCP (M6) baseline per the DTLA (5C) specification to support transmit and receive of up to two MPEG2 transport streams with encryption and decryption. The TSB43EAxx/ECxx version also includes hardware acceleration for content key generation.

The TSB43EBxx devices are identical to the TSB43EAxx/ECxx devices, except without implementation of the encryption/decryption features. The TSB43EB42xx/43xx devices allow customers that do not require the encryption/decryption features to incorporate the TSB43Ex42/43 function without becoming DTLA licensees.

The TSB43Ex42/43 features an integrated 2-port/3-port PHY. The PHY operates at 100 Mbps, 200 Mbps, or 400 Mbps. They follow all requirements as stated in IEEE Std 1394-1995 and IEEE Std 1394a-2000.





SLLA275A – April 2008 – Revised July 2008

3 Features

3.1 1394 Features

- Integrated 400/200/100-Mbps 2-port/3-port PHY ٠
- Compliant with IEEE Std 1394-1995 and IEEE Std 1394a-2000 •
- Supports bus manager functions and automatic 1394 self-id verification •
- Separate asynchronous acknowledgement (Ack) buffers decrease Ack-tracking burden on external CPU

DTCP and AES Encryption Support for MPEG-DVB and DSS 3.2 (TSB43EA42/43 and TSB43EC42/43 Only)

- DTCP encryption support on 1394 bus
- AES128 encryption support on HSDI path (TSB43EC42/43 only) •
- Support for up to two encrypted/decrypted streams at one time •
- Full or restricted AKE performed with hardware assist •
- Secure method for loading DTCP and AES128 information using Ex-CPU interface •
- Localization support compliant with DTCP draft revision 1.51.

3.3 Video Interfaces

- Two configurable high-speed data ports for video data .
 - One port configurable as parallel or serial
 - One port serial only 0
- Pass-through modes for HSDI0 and HSDI1 •
- Packet Insertion Two insertion buffers per HSDI for PAT, PMT, SIT, and DIT packets
- PID filtering (32 PID filters per HSDI port)

3.4 External CPU Interfaces

- Motorola 68K-style 16-bit asynchronous interface •
- SRAM-like 16-bit asynchronous interface
- PCI interface (33 MHz) compliant to PCI specification version 3.0 (supports PCI slave and master functions)

3.5 DMA

- Higher asynchronous throughput with DMA hardware enhancements (available in PCI • mode only)
- Internal DMA controller Asynchronous, asynchronous Stream TX/RX
 - 0 General DMA
 - Auto-response DMA for SBP2 transactions 0

Data Buffers 3.6

- Two 4-KByte isochronous buffers for video data •
- Two 2-KByte asynchronous/asynchronous stream transmit buffers •
- Two 2-KByte asynchronous/asynchronous stream receive buffers
- One 1-KByte self-ID buffer •
- Insertion buffers for MPEG-DVB/DSS packet insertion •
- Programmable data/space available indicators for buffer flow control •



Released - v1.1

3.7 Hardware Packet Formatting for the Following Standards

- IEC61883-1 (general)
- IEC61883-2 (SD-DVCR) •
- IEC61883-4 (MPEG2-TS)
- IEC61883-7 (ITU-R BO.1294 System B) DSS •
- Generic 61883 mode •
- Asynchronous packets •
- Asynchronous streams •
- PHY packets (including self-IDs) •
- MPEG4 supported under IEC61883-4 (no new requirement for MPEG4 over 1394) •

3.8 Additional Features

- JTAG interface to support post-assembly scan of device I/O boundary scan •
- Unique "binding" method for protecting sensitive data on the circuit board traces at the • **Ex-CPU** interface
- Unique "EMI-AES Binding" method to prevent protected data from being transmitted in • the clear.





4 General Information

4.1 Disclaimer

Any operations not described by this data sheet are undefined. TI is not responsible for the results if the user operates TSB43Ex42/43 in a manner not described by this document.

4.2 Package Size/Ordering information

Only the devices in the green rows are available for order. Other devices are previews and are scheduled to be released.

Ordering Number	Availability	Number of PHY Ports	5C/Non-5C	Voltage	Package	Package Type
TSB43EA42	Available	2	5C only	3.3 V/1.5 V	MicroStar BGA™ 144	ZGU
TSB43EB42	Preview	2	Non-5C	3.3 V/1.5 V	MicroStar BGA144	ZGU
TSB43EC42	Preview	2	5C + AES	3.3 V/1.5 V	MicroStar BGA 144	ZGU
TSB43EB43	Preview	3	Non-5C	3.3 V/1.5 V	MicroStar BGA 144	ZGU
TSB43EA43	Preview	3	5C only	3.3 V/1.5 V	MicroStar BGA 144	ZGU
TSB43EC43	Preview	3	5C + AES	3.3 V/1.5 V	MicroStar BGA 144	ZGU

4.3 Operating Voltage

		MIN	MAX	UNIT
Nominal voltage	1.5 V	1.35	1.65	V
Nominal voltage	3.3 V	3	3.6	V

Note: I/Os are not 5-V tolerant (including PCI interface)

4.4 Operating Temperature

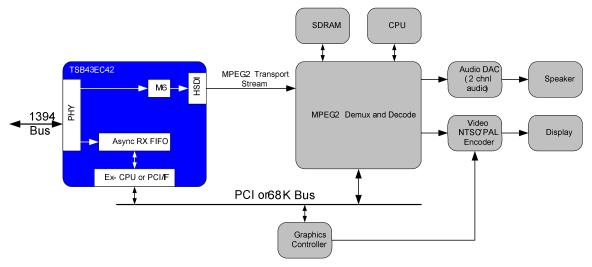
		MIN	NOM	MAX	UNIT
Operating ambient	Commercial	0		70	°C
temperature	Industrial	-40		85	°C
	(To be released)				
Storage temperature		-65		150	°C

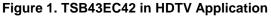


TI IEEE 1394a-2000 Consumer Electronics Solution

SLLA275A – April 2008 – Revised July 2008

5 **Application Diagram**





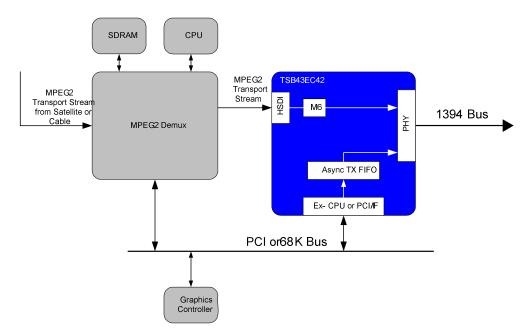
In the HDTV application, the TSB43EC42/43 receives the MPEG2 transport stream, decrypts it using the M6 cipher, and outputs it to the application over the HSDI port AES encrypted. The MPEG2 demultiplex and decode device separates the audio and video streams, decodes them, and outputs the 2-channel audio to an audio DAC for listening and the video to an NTSC/PAL encoder for display.

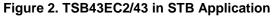
The HDTV receives on-screen display (OSD) information from the video source, such as a set top box, using the EIA775 standard. The system processor receives the OSD data through the TSB43EC42/43 asynchronous receive buffer. The system graphics controller controls the OSD and mixes it with the video data for display.



TI IEEE 1394a-2000 **Consumer Electronics Solution**

SLLA275A – April 2008 – Revised July 2008





The set top box receives the MPEG2 transport stream from either satellite or cable sources. The MPEG2 transport stream is input to the TSB43EC42/43 HSDI port in AES encrypted format. The TSB43EC42/43 decrypts the packets received over the HSDI port, performs any PID filtering or packet insertion, encrypt the stream using M6 cipher, and transmit the stream over 1394.

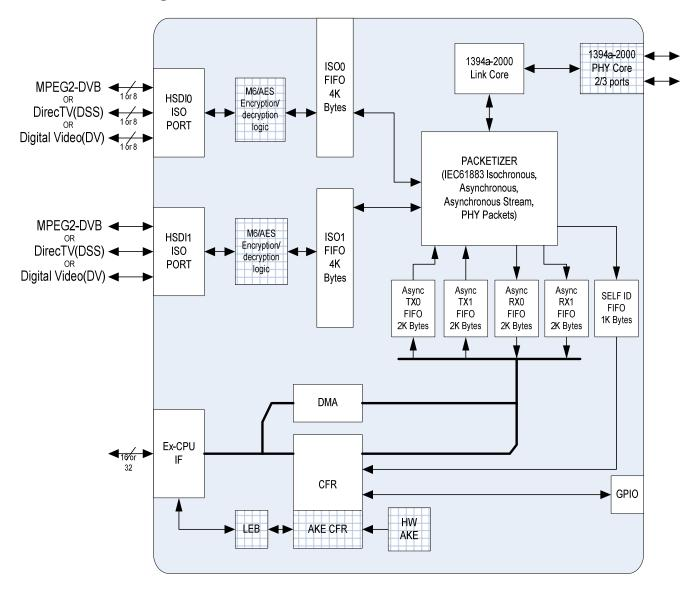
The set top box also creates on-screen display (OSD) graphics to transmit to the sink device. The system inputs the OSD data to the TSB43Ex42/43 asynchronous transmit buffer. The TSB43EC42/43 transmits the OSD using asynchronous packets to the sink device.





TI IEEE 1394a-2000 **Consumer Electronics Solution** SLLA275A - April 2008 - Revised July 2008

6 **Block Diagram**



Note: Blocks with the checked and shaded pattern are available only in selected versions of the device.

Figure 3. TSB43EA/EB/EC42, TSB43EA/EB/EC43 Block Diagram





7 Mechanical Data

7.1 MicroStar[™] BGA Package Information

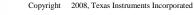
MECHANICAL DATA

ZGU (S-PBGA-N144) PLASTIC BALL GRID ARRAY 12,10 11,90 SQ 9,60 TYP 0,80 4 Ν М L К J 0000 0000 0,80 0000 0000 н ÷ G 000- $\Theta \Theta \Theta \Theta$ F 0000 0000 0000 0000 Е A1 Corner-0000000000000000 D С В А 1 2 3 4 5 6 7 8 9 10 11 12 13 Bottom View 0,95 0,85 1.40 MAX ¥ ¥ Seating Plane ≱ 0.7 0 C J î - 0,55 0,45 ⊕ Ø 0,08₪ 0,10 0,45 0,35

NOTES: A. All linear dimensions are in millimeters.

- B. This drawing is subject to change without notice.
- C. Micro Star BGA configuration
- D. This is a lead-free solder ball design.





4204394-2/B 07/05

PACKAGING INFORMATION

Orderable Device	Status ⁽¹⁾	Package Type	Package Drawing	Pins F	Package Qty	e Eco Plan ⁽²⁾	Lead/Ball Finish	MSL Peak Temp ⁽³⁾
TSB43EA42ZGU	ACTIVE	BGA	ZGU	144	160	Green (RoHS & no Sb/Br)	SNAGCU	Level-3-260C-168 HR
TSB43EC42ZGU	ACTIVE	BGA	ZGU	144	126	Green (RoHS & no Sb/Br)	SNAGCU	Level-3-260C-168 HR

⁽¹⁾ The marketing status values are defined as follows:

ACTIVE: Product device recommended for new designs.

LIFEBUY: TI has announced that the device will be discontinued, and a lifetime-buy period is in effect.

NRND: Not recommended for new designs. Device is in production to support existing customers, but TI does not recommend using this part in a new design.

PREVIEW: Device has been announced but is not in production. Samples may or may not be available.

OBSOLETE: TI has discontinued the production of the device.

⁽²⁾ Eco Plan - The planned eco-friendly classification: Pb-Free (RoHS), Pb-Free (RoHS Exempt), or Green (RoHS & no Sb/Br) - please check http://www.ti.com/productcontent for the latest availability information and additional product content details.

TBD: The Pb-Free/Green conversion plan has not been defined.

Pb-Free (RoHS): TI's terms "Lead-Free" or "Pb-Free" mean semiconductor products that are compatible with the current RoHS requirements for all 6 substances, including the requirement that lead not exceed 0.1% by weight in homogeneous materials. Where designed to be soldered at high temperatures, TI Pb-Free products are suitable for use in specified lead-free processes.

Pb-Free (RoHS Exempt): This component has a RoHS exemption for either 1) lead-based flip-chip solder bumps used between the die and package, or 2) lead-based die adhesive used between the die and leadframe. The component is otherwise considered Pb-Free (RoHS compatible) as defined above.

Green (RoHS & no Sb/Br): TI defines "Green" to mean Pb-Free (RoHS compatible), and free of Bromine (Br) and Antimony (Sb) based flame retardants (Br or Sb do not exceed 0.1% by weight in homogeneous material)

⁽³⁾ MSL, Peak Temp. -- The Moisture Sensitivity Level rating according to the JEDEC industry standard classifications, and peak solder temperature.

Important Information and Disclaimer:The information provided on this page represents TI's knowledge and belief as of the date that it is provided. TI bases its knowledge and belief on information provided by third parties, and makes no representation or warranty as to the accuracy of such information. Efforts are underway to better integrate information from third parties. TI has taken and continues to take reasonable steps to provide representative and accurate information but may not have conducted destructive testing or chemical analysis on incoming materials and chemicals. TI and TI suppliers consider certain information to be proprietary, and thus CAS numbers and other limited information may not be available for release.

In no event shall TI's liability arising out of such information exceed the total purchase price of the TI part(s) at issue in this document sold by TI to Customer on an annual basis.

IMPORTANT NOTICE

Texas Instruments Incorporated and its subsidiaries (TI) reserve the right to make corrections, modifications, enhancements, improvements, and other changes to its products and services at any time and to discontinue any product or service without notice. Customers should obtain the latest relevant information before placing orders and should verify that such information is current and complete. All products are sold subject to TI's terms and conditions of sale supplied at the time of order acknowledgment.

TI warrants performance of its hardware products to the specifications applicable at the time of sale in accordance with TI's standard warranty. Testing and other quality control techniques are used to the extent TI deems necessary to support this warranty. Except where mandated by government requirements, testing of all parameters of each product is not necessarily performed.

TI assumes no liability for applications assistance or customer product design. Customers are responsible for their products and applications using TI components. To minimize the risks associated with customer products and applications, customers should provide adequate design and operating safeguards.

TI does not warrant or represent that any license, either express or implied, is granted under any TI patent right, copyright, mask work right, or other TI intellectual property right relating to any combination, machine, or process in which TI products or services are used. Information published by TI regarding third-party products or services does not constitute a license from TI to use such products or services or a warranty or endorsement thereof. Use of such information may require a license from a third party under the patents or other intellectual property of the third party, or a license from TI under the patents or other intellectual property of TI.

Reproduction of TI information in TI data books or data sheets is permissible only if reproduction is without alteration and is accompanied by all associated warranties, conditions, limitations, and notices. Reproduction of this information with alteration is an unfair and deceptive business practice. TI is not responsible or liable for such altered documentation. Information of third parties may be subject to additional restrictions.

Resale of TI products or services with statements different from or beyond the parameters stated by TI for that product or service voids all express and any implied warranties for the associated TI product or service and is an unfair and deceptive business practice. TI is not responsible or liable for any such statements.

TI products are not authorized for use in safety-critical applications (such as life support) where a failure of the TI product would reasonably be expected to cause severe personal injury or death, unless officers of the parties have executed an agreement specifically governing such use. Buyers represent that they have all necessary expertise in the safety and regulatory ramifications of their applications, and acknowledge and agree that they are solely responsible for all legal, regulatory and safety-related requirements concerning their products and any use of TI products in such safety-critical applications, notwithstanding any applications-related information or support that may be provided by TI. Further, Buyers must fully indemnify TI and its representatives against any damages arising out of the use of TI products in such safety-critical applications.

TI products are neither designed nor intended for use in military/aerospace applications or environments unless the TI products are specifically designated by TI as military-grade or "enhanced plastic." Only products designated by TI as military-grade meet military specifications. Buyers acknowledge and agree that any such use of TI products which TI has not designated as military-grade is solely at the Buyer's risk, and that they are solely responsible for compliance with all legal and regulatory requirements in connection with such use.

TI products are neither designed nor intended for use in automotive applications or environments unless the specific TI products are designated by TI as compliant with ISO/TS 16949 requirements. Buyers acknowledge and agree that, if they use any non-designated products in automotive applications, TI will not be responsible for any failure to meet such requirements.

Following are URLs where you can obtain information on other Texas Instruments products and application solutions:

Products	
Amplifiers	am
Data Converters	data
DSP	dsp
Clocks and Timers	ww
Interface	inte
Logic	logi
Power Mgmt	pow
Microcontrollers	mic
RFID	WW
RF/IF and ZigBee® Solutions	ww

mplifier.ti.com ataconverter.ti.com sp.ti.com ww.ti.com/clocks iterface.ti.com ogic.ti.com ower.ti.com icrocontroller.ti.com ww.ti-rfid.com ww.ti.com/lprf

Applications Audio Automotive Broadband Digital Control Medical Military Optical Networking Security Telephony Video & Imaging

www.ti.com/audio www.ti.com/automotive www.ti.com/broadband www.ti.com/digitalcontrol www.ti.com/medical www.ti.com/military www.ti.com/opticalnetwork www.ti.com/security www.ti.com/security www.ti.com/video www.ti.com/video www.ti.com/wireless

Mailing Address: Texas Instruments, Post Office Box 655303, Dallas, Texas 75265 Copyright © 2008, Texas Instruments Incorporated

Wireless