T-1 3/4 (5mm) SOLID STATE LAMP

WP1513EC

HIGH EFFICIENCY RED

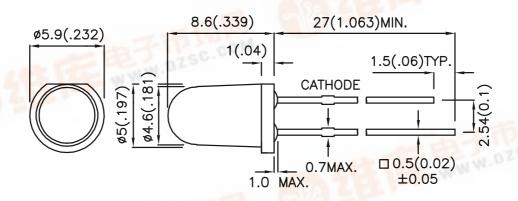
Features

- LOW POWER CONSUMPTION.
- VERSATILE MOUNTING ON P.C. BOARD OR PANEL.
- T-1 3/4 DIAMETER PACKAGE, TAPERED TYPE.
- RELIAB<mark>LE AND RUGGED.</mark>
- RoHS COMPLIANT.

Description

The High Efficiency Red source color devices are made with Gallium Arsenide Phosphide on Gallium Phosphide Orange Light Emitting Diode.

Package Dimensions



Notes

SPEC NO: DSAE9100

- 1. All dimensions are in millimeters (inches).
- 2. Tolerance is ±0.25(0.01") unless otherwise noted.
- 3. Lead spacing is measured where the leads emerge from the package.
- Specifications are subject to change without notice.



REV NO: V.2

DATE: APR/19/2005

PAGE: 1 OF 4

Selection Guide

Part No.	Dice	Lens Type	lv (mcd) @ 10mA		Viewing Angle
		, ,	Min.	Тур.	2 θ 1/2
WP1513EC	HIGH EFFICIENCY RED(GaAsP/GaP)	WATER CLEAR	40	80	20°

Note:

Electrical / Optical Characteristics at Ta=25°C

Symbol	Parameter	Device	Тур.	Max.	Units	Test Conditions
λpeak	Peak Wavelength	High Efficiency Red	627		nm	IF=20mA
λD	Dominant Wavelength	High Efficiency Red	625		nm	IF=20mA
Δλ1/2	Spectral Line Half-width	High Efficiency Red	45		nm	IF=20mA
С	Capacitance	High Efficiency Red	15		pF	VF=0V;f=1MHz
VF	Forward Voltage	High Efficiency Red	2.0	2.5	V	IF=20mA
IR	Reverse Current	High Efficiency Red		10	uA	VR = 5V

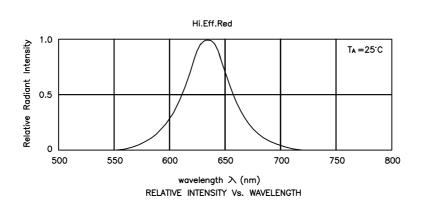
Absolute Maximum Ratings at Ta=25°C

Parameter	High Efficiency Red	Units			
Power dissipation	105	mW			
DC Forward Current	30	mA			
Peak Forward Current [1]	160	mA			
Reverse Voltage	5	V			
Operating/Storage Temperature	-40°C To +85°C				
Lead Solder Temperature [2]	260°C For 3 Seconds				
Lead Solder Temperature [3]	260°C For 5 Seconds				

Notes:

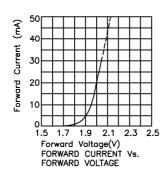
- 1. 1/10 Duty Cycle, 0.1ms Pulse Width.
- 2. 2mm below package base.
- 3. 5mm below package base.

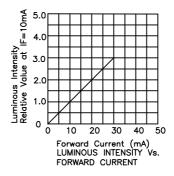
 $^{1. \}theta 1/2$ is the angle from optical centerline where the luminous intensity is 1/2 the optical centerline value.

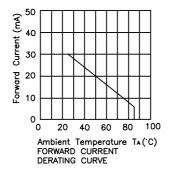


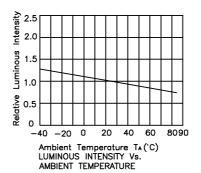
High Efficiency Red

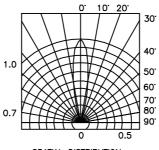
WP1513EC







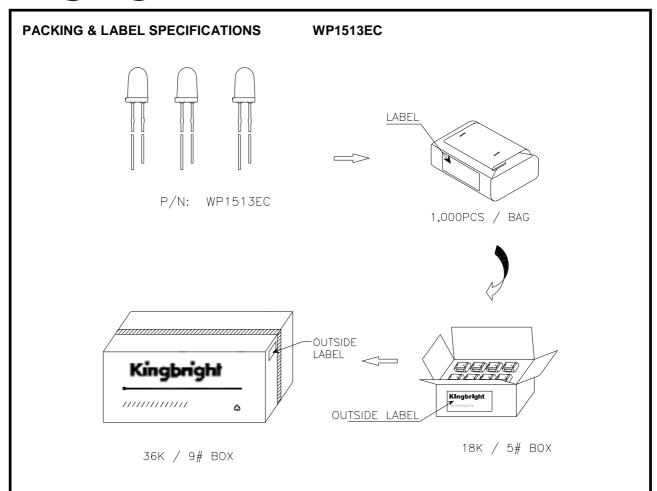


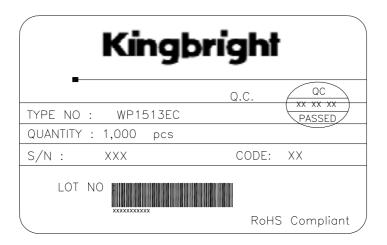


SPATIAL DISTRIBUTION

DATE: APR/19/2005

PAGE: 3 OF 4





Remarks:

If special sorting is required (e.g. binning based on forward voltage, luminous intensity, or wavelength), the typical accuracy of the sorting process is as follows:

- 1. Wavelength: +/-1nm
- 2. Luminous Intensity: +/-15%
- 3. Forward Voltage: +/-0.1V

Note: Accuracy may depend on the sorting parameters.