

SAW Components

Data Sheet B3715





SAW ComponentsB3715Low Loss Filter869,0 MHz

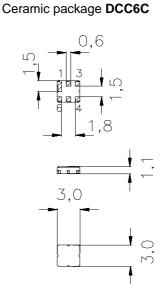
Data Sheet

Features

- RF low-loss filter for remote control receivers
- Package for Surface Mounted Technology (SMT)
- Hermetically sealed ceramic package
- No matching network required for operation at 50 Ω
- Passivation layer: Elpas
- AEC-Q200 qualified component family

Terminals

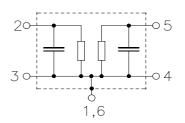
Ni, gold plated



Dimensions in mm, approx. weight 0,1 g

Pin configuration

2	Input
5	Output
1,3,4,6	Ground



Туре	Ordering code	Marking and Package according to	Packing according to
B3715	B39871-B3715-U410	C61157-A7-A67	F61074-V8168-Z000

Electrostatic Sensitive Device (ESD)

Maximum ratings

Operable temperature range	T _A	-40/+85	°C	
Storage temperature range	T _{stg}	-40/+85	°C	
DC voltage	$V_{\rm DC}$	0	V	
Source power	Ps	13	dBm	within passband (source 50 Ω)



SAW Components	B3715
Low Loss Filter	869,0 MHz
Data Sheet	

Characteristics

Reference temperature:	T_{A}	= 25 °C
Terminating source impedance:	Z_{S}	= 50 Ω
Terminating load impedance:	Z_{L}	= 50 Ω

		min.	typ.	max.	
Center frequency	f _c	_	869,0	—	MHz
Maximum insertion attenuation					
868,00 870,00 MHz	$lpha_{max}$	_	2,4	3,1	dB
Amplitude ripple (p-p)	Δα				
868,00 870,00 MHz			0,6	1,2	dB
Attenuation	α				
10,00 845,00 MHz		37	41	-	dB
845,00 851,00 MHz		32	36	-	dB
851,00 858,00 MHz		20	24	_	dB
883,00 892,00 MHz		35	40	-	dB
892,00 1000,00 MHz		42	47	-	dB
Temperature coefficient of frequency	TC _f		-30		ppm/K

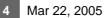


SAW Components	B3715
Low Loss Filter	869,0 MHz
Data Sheet	

Characteristics

Reference temperature:	$T_{\rm A} = -40 \dots +85 \ ^{\circ}{\rm C}$
Terminating source impedance:	$Z_{\rm S}$ = 50 Ω
Terminating load impedance:	$Z_{\rm L}$ = 50 Ω

		min.	typ.	max.	
Center frequency	f _c	_	869,0	_	MHz
Maximum insertion attenuation					
868,00 870,00 MHz	$lpha_{max}$		2,6	3,3	dB
Amplitude ripple (p-p)	Δα				
868,00 870,00 MHz			0,6	1,2	dB
Attenuation	α				
10,00 845,00 MHz		37	41	_	dB
845,00 851,00 MHz		32	36		dB
851,00 856,80 MHz		20	24	_	dB
883,00 892,00 MHz		20	35	_	dB
892,00 1000,00 MHz		42	47		dB
Temperature coefficient of frequency	TC _f		-30		ppm/K

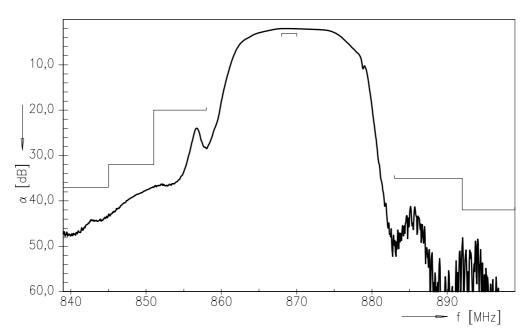




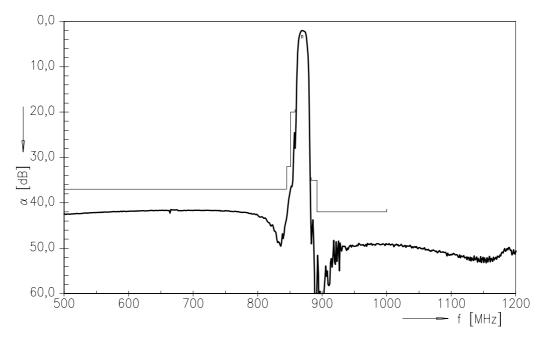
SAW Components	B3715
Low Loss Filter	869,0 MHz

Data Sheet

Transfer function



Transfer function (wideband)



5



SAW Components	B3715
Low Loss Filter	869,0 MHz

Data Sheet

Published by EPCOS AG Surface Acoustic Wave Components Division, SAW CE AE PD P.O. Box 80 17 09, D-81617 München

© EPCOS AG 2005. All Rights Reserved. Reproduction, publication and dissemination of this brochure and the information contained therein without EPCOS' prior express consent is prohibited.

The information contained in this brochure describes the type of component and shall not be considered as guaranteed characteristics. Purchase orders are subject to the General Conditions for the Supply of Products and Services of the Electrical and Electronics Industry recommended by the ZVEI (German Electrical and Electronic Manufacturers' Association), unless otherwise agreed.

This brochure replaces the previous edition.

For questions on technology, prices and delivery please contact the Sales Offices of EPCOS AG or the international Representatives.

Due to technical requirements components may contain dangerous substances. For information on the type in question please also contact one of our Sales Offices.

