PRODUCT FAMILY DATA SHEET

Cree® PLCC4 1 in 1 SMD LED CLA1A-WKW/MKW



PRODUCT DESCRIPTION

CREE 🔶

SMD LEDs is packaged in the industry standard package. These LEDs have high reliability performance and are designed to work under a wide range of environmental conditions. This high reliability feature makes them ideally suited to be used under illumination application conditions.

Its wide viewing angle makes these LEDs ideally suited for channel letter, or general backlighting and illumination applications. The flat top emitting surface makes it easy for these LEDs to mate with light pipes.

FEATURES

- Size (mm):3.2 x 2.8
- Color Temperatures(K): Cool White : Min . (4600) / Typical (5500) Warm White : Min . (2500) / Typical (3200)
- Luminous Intensity (mcd) CLA1A-WKW:(1800 - 4500) CLA1A-MKW:(1400 - 3550)
- CRI Typical CRI for Cool White is 72 Typical CRI for Warm White is 80
- Lead-Free
- RoHS Compliant

APPLICATIONS

- Light Strip
- Channel Letter



Cree, Inc. 4600 Silicon Drive Durham, NC 27703 USA Tel: +1.919.313.5300

ABSOLUTE MAXIMUM RATINGS ($T_A = 25^{\circ}C$)

Items	Symbol	Absolute Maximum Rating	Unit
Forward Current	I _F	35	mA
Peak Forward Current Note	I _{FP}	100	mA
Reverse Voltage	V _R	5	V
Power Dissipation	P _D	147	mW
Operation Temperature	T _{opr}	-40 ~ +100	°C
Storage Temperature	T _{stg}	-40 ~ +100	°C
Junction Temperature	Τ,	110	°C
Junction/Ambient	R _{THJA}	350	°C/W
Junction/Solder Point	R _{THJS}	200	°C/W

Note: Pulse width ≤ 0.1 msec, duty $\leq 1/10$.

TYPICAL ELECTRICAL & OPTICAL CHARACTERISTICS (T_A = 25^{\circ}C)

Characteristics	Color	Symbol	Condition	Unit	Minimum	Typical	Maximum
Forward Voltage	Cool/Warm	V _F	I _F = 30 mA	V		3.6	4.2
Reverse Current	Cool/Warm	I _R	$V_{R} = 5 V$	μA			10
Luminaus Eluis	Cool	Φ _v	$I_{F} = 30 \text{ mA}$	mlm		7000	
Luminous Flux	Warm	Φ _v	I _F = 30 mA	mlm		6000	
Luminous Intensity	Cool	Iv	$I_F = 30 \text{ mA}$	mcd	1800	2800	
	Warm	Iv	$I_F = 30 \text{ mA}$	mcd	1400	2500	
	Cool	х	$I_{F} = 30 \text{ mA}$			0.3325	
Chromaticity	000	У	$I_F = 30 \text{ mA}$			0.3411	
Coordinates	Warm	х	$I_{F} = 30 \text{ mA}$			0.4234	
	wdfill	У	$I_{F} = 30 \text{ mA}$			0.3990	

INTENSITY BIN LIMIT (I_F = 30 mA)

Cool White(CLA1A-WKW)

Bin Code	Min.(mcd)	Max.(mcd)
Ха	1800	2240
Xb	2240	2800
Ya	2800	3550
Yb	3550	4500

Bin Code	Min.(mcd)	Max.(mcd)
Wb	1400	1800
Xa	1800	2240
Xb	2240	2800
Ya	2800	3550

Tolerance of measurement of luminous intensity is $\pm 10\%$.

VF BIN LIMIT ($I_F = 30 \text{ mA}$)

Cool Wh	ite (CL	A1A-W	/KW)
---------	---------	-------	------

Bin Code	Min.(V)	Max.(V)
27	2.8	3.0
28	3.0	3.2
29	3.2	3.4
2a	3.4	3.6
2b	3.6	3.8
2c	3.8	4.0
2d	4.0	4.2

Warm White (CLA1A-MKW)

Bin Code	Min.(V)	Max.(V)
27	2.8	3.0
28	3.0	3.2
29	3.2	3.4
2a	3.4	3.6
2b	3.6	3.8
2c	3.8	4.0
2d	4.0	4.2

Tolerance of measurement of VF is ± 0.05 V.

CREE 🚖

COLOR BIN LIMIT ($I_F = 30 \text{ mA}$)

Cool White

Bin Code	Sub- bin	x	У
		0.2545	0.2480
	Wa	0.2633	0.2410
	vva	0.2545	0.2245
		0.2450	0.2290
		0.2633	0.2410
	Wb	0.2720	0.2340
	VVD	0.2640	0.2200
W1		0.2545	0.2245
VVI		0.2545	0.2480
	Wc	0.2640	0.2670
	VVC	0.2720	0.2575
		0.2633	0.2410
		0.2633	0.2410
	Wd	0.2720	0.2575
		0.2800	0.2480
		0.2720	0.2340
		0.2640	0.2670
	We	0.2735	0.2860
	we	0.2808	0.2740
		0.2720	0.2575
		0.2720	0.2575
	Wf	0.2808	0.2740
	VVI	0.2880	0.2620
W2		0.2800	0.2480
VVZ		0.2735	0.2860
	10/0	0.2830	0.3050
	Wg	0.2895	0.2905
		0.2808	0.2740
		0.2808	0.2740
	Wh	0.2895	0.2905
	VVII	0.2960	0.2760
		0.2880	0.2620

Bin Code	Sub- bin	x	У
		0.2830	0.3050
	14/5	0.2950	0.3210
	Wj	0.2998	0.3028
		0.2895	0.2905
		0.2895	0.2905
	Wk	0.2998	0.3028
	VVK	0.3045	0.2865
W3		0.2960	0.2760
VV 5		0.2950	0.3210
	Wm	0.3070	0.3370
	VVIII	0.3100	0.3150
		0.2998	0.3028
		0.2998	0.3028
	Wn	0.3100	0.3150
		0.3130	0.2970
		0.3045	0.2865
		0.3070	0.3370
	14/100	0.3185	0.3485
	Wp	0.3200	0.3270
		0.3100	0.3150
		0.3100	0.3150
	Wq	0.3200	0.3270
	۷۷q	0.3215	0.3075
W4		0.3130	0.2970
VV4		0.3185	0.3485
	Wr	0.3300	0.3600
	VVI	0.3300	0.3390
		0.3200	0.3270
		0.3200	0.3270
	Ws	0.3300	0.3390
	113	0.3300	0.3180
		0.3215	0.3075

Bin Code	Sub- bin	x	У
		0.3300	0.3600
	Wt	0.3455	0.3725
	VVL	0.3443	0.3535
		0.3300	0.3390
		0.3300	0.3390
	Wu	0.3443	0.3535
		0.3430	0.3345
W5		0.3300	0.3180
VV J		0.3455	0.3725
	Wv	0.3610	0.3850
	***	0.3585	0.3680
	Ww	0.3443	0.3535
		0.3443	0.3535
		0.3585	0.3680
	****	0.3560	0.3510
		0.3430	0.3345

Tolerance of measurement of the color coordinates is ± 0.01 .

CREE ≑

COLOR BIN LIMIT ($I_F = 30 \text{ mA}$)

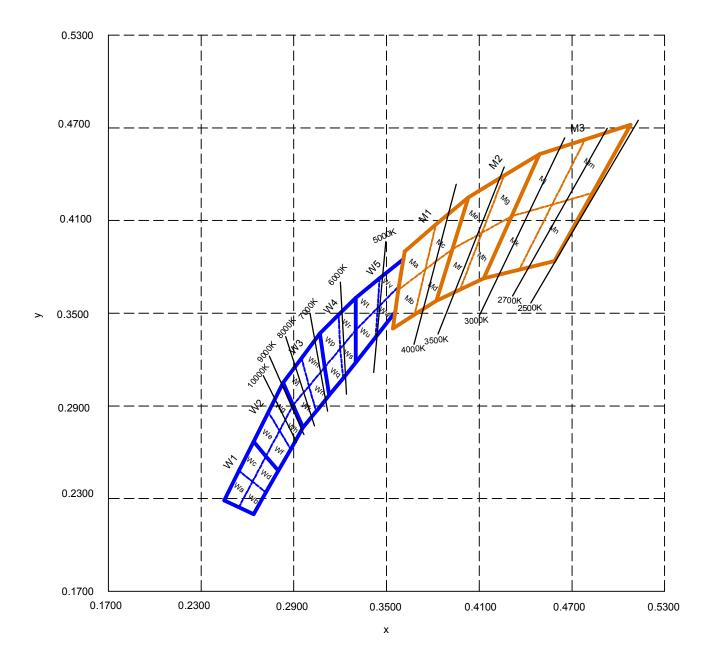
Warm W	/hite											
Bin Code	Sub- bin	x	У	Bin Code	Sub- bin	x	У		Bin Code	Sub- bin	x	У
		0.3610	0.3900			0.4030	0.4250				0.4490	0.4530
	Ма	0.3576	0.3651		Mo	0.3926	0.3915			N4-	0.4310	0.4128
	Ма	0.3751	0.3783		Me	0.4118	0.4021			Mj	0.4572	0.4203
		0.3820	0.4075			0.4260	0.4390				0.4785	0.4625
		0.3576	0.3651			0.3926	0.3915				0.4310	0.4128
	Mb	0.3541	0.3401		Mf	0.3822	0.3580			Mk	0.4129	0.3726
	MD	0.3682	0.3491			0.3976	0.3653				0.4359	0.3782
M1		0.3749	0.3781	M2		0.4118	0.4021		М3		0.4572	0.4203
INIT		0.3820	0.4075	IMZ		0.4260	0.4390		CIVI		0.4785	0.4625
	Мс	0.3751	0.3783		Mg Mh	0.4118	0.4021			Mm	0.4572	0.4203
	MC	0.3926	0.3915			0.4310	0.4128				0.4834	0.4279
		0.4030	0.4250			0.4490	0.4530				0.5080	0.4720
		0.3751	0.3783			0.4118	0.4021				0.4572	0.4203
	Md	0.3682	0.3491			0.3976	0.3653			Mp	0.4359	0.3782
	Md	0.3822	0.3580			0.4129	0.3725			Mn	0.4588	0.3838
		0.3926	0.3915			0.4310	0.4128				0.4834	0.4279

Tolerance of measurement of the color coordinates is ± 0.01 .

Copyright © 2016 Cree, Inc. All rights reserved. The information in this document is subject to change without notice. Cree and the Cree logo are registered trademarks of Cree, Inc.



CIE CHROMATICITY DIAGRAM



ORDER CODE TABLE*

Color	Kit Number	Luminous Int	tensity (mcd)	Color Bin Code
COIOI		Min.	Max.	
Cool White	CLA1A-WKW-CXaYb153	1800	4500	W1,W2,W3,W4,W5
Cool White	CLA1A-WKW-CXaYb453	1800	4500	W4,W5
Cool White	CLA1A-WKW-CXbYb453	2240	4500	W4,W5

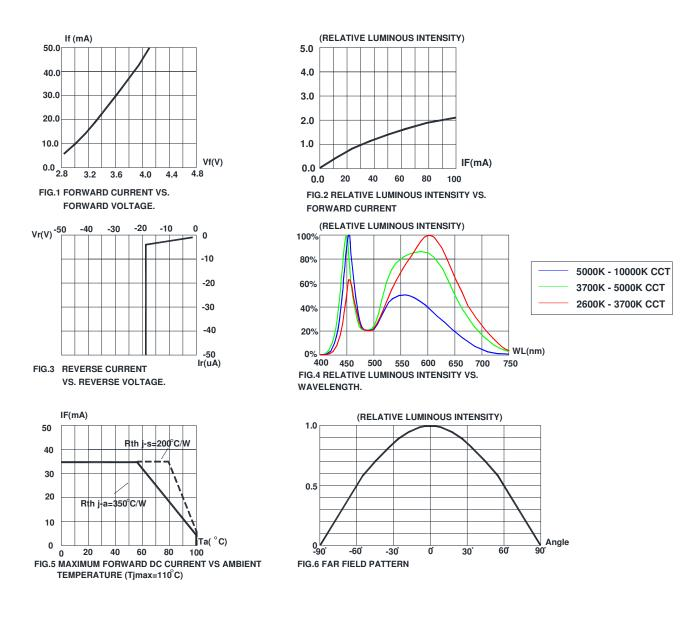
Color	Kit Number	Luminous Intensity (mcd)		Color Bin Code
		Min.	Max.	
Warm White	CLA1A-MKW-CWbYa133	1400	3550	M1,M2,M3
Warm White	CLA1A-MKW-CWbYa513	1400	3550	W5,M1
Warm White	CLA1A-MKW-CWbYa233	1400	3550	M2,M3
Warm White	CLA1A-MKW-CXaYa233	1800	3550	M2,M3
Warm White	CLA1A-MKW-CXaYa513	1800	3550	W5,M1

Notes:

- 1. The above kit numbers represent order codes that include multiple intensity-bin and color-bin codes. Only one intensity-bin code and one color-bin code will be shipped on each bulk. Single intensity-bin code and single color-bin codes will not be orderable.
- 2. Please refer to the "Cree LED Lamp Reliability Test Standards" document for reliability test conditions.
- 3. Please refer to the "Cree LED Lamp Soldering & Handling" document for information about how to use this LED product safely.



GRAPHS

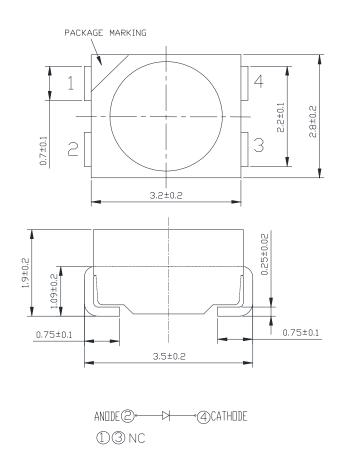


The above data are collected from statistical figures that do not necessarily correspond to the actual parameters of each single LED. Hence, these data will be changed without further notice.



MECHANICAL DIMENSIONS

All dimensions are in mm.



NOTES

RoHS Compliance

The levels of environmentally sensitive, persistent biologically toxic (PBT), persistent organic pollutants (POP), or otherwise restricted materials in this product are below the maximum concentration values (also referred to as the threshold limits) permitted for such substances, or are used in an exempted application, in accordance with EU Directive 2002/95/ EC on the restriction of the use of certain hazardous substances in electrical and electronic equipment (RoHS), as amended through April 21, 2006.

Vision Advisory Claim

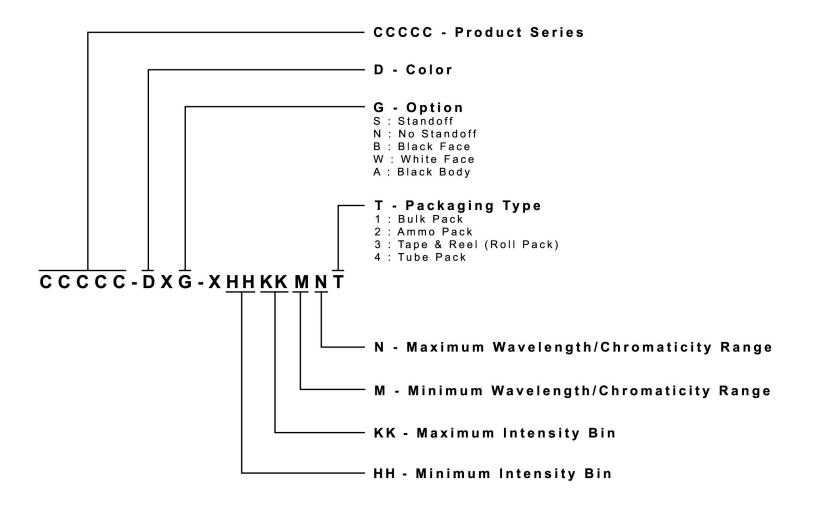
Users should be cautioned not to stare at the light of this LED product. The bright light can damage the eye.



KIT NUMBER SYSTEM

Cree LED lamps are tested and sorted into performance bins. A bin is specified by ranges of color, forward voltage, and brightness. Sorted LEDs are packaged for shipping in various convenient options. Please refer to the "Cree LED Lamp Packaging Standard" document for more information about shipping and packaging options.

Cree LEDs are sold by order codes in combinations of bins called kits. Order codes are configured in the following manner:





PACKAGING

- The boxes are not water resistant and they must be kept away from water and moisture.
- The LEDs are packed in cardboard boxes after packaging in normal or anti-electrostatic bags.
- Cardboard boxes will be used to protect the LEDs from mechanical shocks during transportation.
- The reel pack is applied in SMD LED.
- Max 2000 pcs per reel.

