



Micro Commercial Components 20736 Marilla Street Chatsworth CA 91311

Phone: (818) 701-4933 Fax: (818) 701-4939

2N7002W

Features

- Low ON-Resistance
- Low Input Capacitance
- Low Gate Threshold Voltage
- Fast Switching Speed
- Low Input/Output Leakage
- Epoxy meets UL 94 V-0 flammability rating
- Moisture Sensitivity Level 1

Mechanical Data

- Halogen free available upon request by adding suffix "-HF"
- Case: SOT-323, Molded Plastic
- Terminals: Solderable per MIL-STD-202, Method 208
- Terminal Connections: See Diagram
- Marking: K72

Maximum Ratings

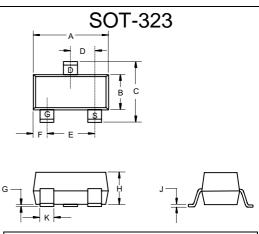
- Operating Temperature: -55°C to +150°C
 Storage Temperature: -55°C to +150°C
- Maximum Thermal Resistance; 625K/W Junction To Ambient

Parameter	Symbol	Value	Unit
Drain-Source-Voltage	V _{DSS}	60	V
Drain-Gate Voltage $R_{GS} \le 1.0M\Omega$	V_{DGR}	60	V
Gate-Source-Voltage Continuous Pulsed	V_{GSS}	±20 ±40	V
Drain Current (Note 1) Continuous Continuous @ 100°C Pulsed	I _D	115 73 800	mA
Total Power Dissipation (Note 1) Derating above T _A = 25°C	P _D	200 1.60	mW/°C

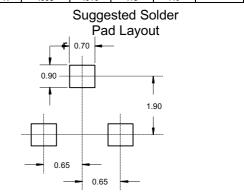
Note: 1. Valid provided that terminals are kept at specified ambient temperature.

2. Pulse width $\leq 300 \mu s$, duty cycle $\leq 2\%$

N-Channel Enhancement Mode Field Effect Transistor



DIMENSIONS					
	INCHES		М		
DIM	MIN	MAX	MIN	MAX	NOTE
Α	.071	.087	1.80	2.20	
В	.045	.053	1.15	1.35	
С	.083	.096	2.10	2.45	
D	.026 Nominal		0.65Nominal		
Е	.047	.055	1.20	1.40	
F	.012	.016	.30	.40	
G	.000	.004	.000	.100	
Н	.035	.039	.90	1.00	
J	.004	.010	.100	.250	
K	.006	.016	.15	.40	



2N7002W



Micro Commercial Components

Electrical Characteristics

@ T_A = 25 C unless otherwise specified

Characteristic		Symbol	Min	Тур	Max	Unit	Test Condition	
OFF CHARACTERISTICS (Note 2)				•	•	•		
Drain-Source Breakdown Voltage		BV _{DSS}	60	70		V	V _{GS} = 0V, I _D = 10 A	
Zero Gate Voltage Drain Current	@ T _C = 25°C @ T _C = 125°C	I _{DSS}			1.0 500	μA	V _{DS} = 60V, V _{GS} = 0V	
Gate-Body Leakage		I _{GSS}			±10	nA	$V_{GS} = \pm 20V, V_{DS} = 0V$	
ON CHARACTERISTICS (Note 2)								
Gate Threshold Voltage		V _{GS(th)}	1.0		2.0	V	V _{DS} = V _{GS} , I _D =-250 A	
Static Drain-Source On-Resistance	@ T _j = 25°C @ T _i = 125°C	R _{DS} (ON)		3.2 4.4	7.5 13.5	Ω	$V_{GS} = 5.0V, I_D = 0.05A$ $V_{GS} = 10V, I_D = 0.5A$	
On-State Drain Current	· · · · · · · · · · · · · · · · · · ·	I _{D(ON)}	0.5	1.0		Α	V _{GS} = 10V, V _{DS} = 7.5V	
Forward Transconductance		g _{FS}	80			mS	V _{DS} =10V, I _D = 0.2A	
DYNAMIC CHARACTERISTICS				'		•		
Input Capacitance		C _{iss}		22	50	pF	V _{DS} = 25V, V _{GS} = 0V f = 1.0MHz	
Output Capacitance		Coss		11	25	pF		
Reverse Transfer Capacitance		Crss		2.0	5.0	pF		
SWITCHING CHARACTERISTICS				•		•		
Turn-On Delay Time		t _{D(ON)}		7.0	20	ns	$V_{DD} = 30V, I_D = 0.2A,$	
Turn-Off Delay Time		t _{D(OFF)}		11	20	ns	$R_{L} = 150$, $V_{GEN} = 10V$, $R_{GEN} = 25$	

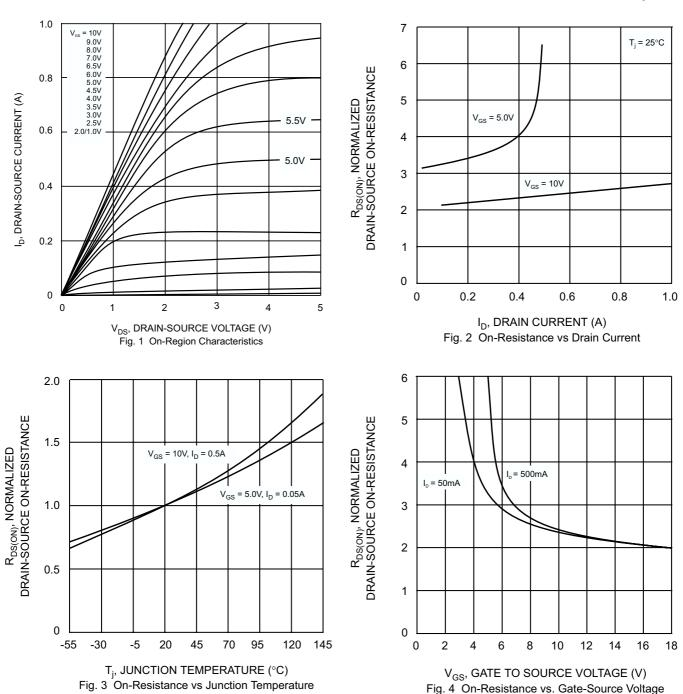
Note: 1. Valid provided that terminals are kept at specified ambient temperature.

^{2.} Pulse width $\leq 300 \mu s$, duty cycle $\leq 2\%$.

2N7002W



Micro Commercial Components





Micro Commercial Components

Ordering Information:

Device	Packing
Part Number-TP	Tape&Reel: 3Kpcs/Reel

Note: Adding "-HF" suffix for halogen free, eg. Part Number-TP-HF

IMPORTANT NOTICE

Micro Commercial Components Corp. reserves the right to make changes without further notice to any product herein to make corrections, modifications, enhancements, improvements, or other changes. **Micro Commercial Components Corp.** does not assume any liability arising out of the application or use of any product described herein; neither does it convey any license under its patent rights, nor the rights of others. The user of products in such applications shall assume all risks of such use and will agree to hold **Micro Commercial Components Corp.** and all the companies whose products are represented on our website, harmless against all damages.

LIFE SUPPORT

MCC's products are not authorized for use as critical components in life support devices or systems without the express written approval of Micro Commercial Components Corporation.

CUSTOMER AWARENESS

Counterfeiting of semiconductor parts is a growing problem in the industry. Micro Commercial Components (MCC) is taking strong measures to protect ourselves and our customers from the proliferation of counterfeit parts. MCC strongly encourages customers to purchase MCC parts either directly from MCC or from Authorized MCC Distributors who are listed by country on our web page cited below. Products customers buy either from MCC directly or from Authorized MCC Distributors are genuine parts, have full traceability, meet MCC's quality standards for handling and storage. MCC will not provide any warranty coverage or other assistance for parts bought from Unauthorized Sources. MCC is committed to combat this global problem and encourage our customers to do their part in stopping this practice by buying direct or from authorized distributors.