

452/454 Series Fuse











Agency Approvals

AGENCY	AGENCY FILE NUMBER	AMPERE RANGE
<i>51</i> 7.	E10480	0.375A - 12A
(29862	0.375A - 12A
PSE	NBK030205-E10480B	1A - 5A

Electrical Characteristics for Series

% of Ampere Rating	Opening Time
100%	4 hours, Minimum
200%	1 sec., Min.; 60 sec., Max.
300%	0.2 sec., Min.; 3 sec., Max
800%	0.02 sec., Min.; 0.1 sec., Max.

Description

The NANO^{2®} Slo-Blo[®] fuse has enhanced inrush withstand characteristics over the NANO^{2®} Fast-Acting fuse. The unique time delay feature of this fuse design helps solve the problem of nuisance "opening" by accommodating inrush currents that normally cause a fast-acting fuse to open.

Features

- Small size
- Wide range of current rating available (0.375A to 12A)
- Wide operating temperature range
- Low temperature rerating
- RoHS compliant and Halogen Free

Applications

- Notebook PC
- LCD/PDPTV
- LCD monitor
- LCD/PDP panel
- LCD backlight inverter
- Portable DVD player
- Power supply
- Networking
- PC server
- · Cooling fan system

- Storage system
- Telecom system
- Wireless basestation
- White goods
- Game console
- Office Automation equipment
- Battery charging circuit protection
- Industrial equipment

Electrical Specifications by Item

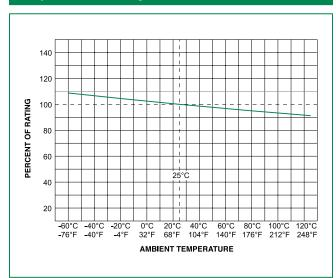
Ampere		Max Voltage	Interrupting	Interrupting Nominal Cold Nominal		Agency Approvals		
Rating (A)	Amp Code	Rating (V)	Rating	Resistance (Ohms)	Melting I ² t (A ² sec)	<i>9</i> 17	(1)	PS E
0.375	.375	125	50A @ 125 VAC/VDC 300A @ 32 VDC PSE: 100A @ 100 VAC	1.2000	0.101	×	х	
0.500	.500	125		0.7000	0.240	Х	х	
0.750	.750	125		0.3600	0.904	Х	х	
001.	001.	125		0.2250	1.98	×	x	х
1.50	01.5	125		0.0930	3.65	×	X	x
2.00	002.	125		0.0625	8.20	Х	х	Х
2.50	02.5	125		0.0450	15.0	Х	х	Х
3.00	003.	125		0.0340	20.16	Х	х	х
3.50	03.5	125		0.0224	26.53	×	X	х
4.00	004.	125		0.0186	34.40	х	х	Х
5.00	005.	125		0.0136	53.72	Х	х	Х
7.00	007.	75	50A @ 72 VAC 50A @ 60 VDC 100A @ 75 VDC	0.0105	123.83	х	х	
8	008.	75		0.0088	137.34	X	×	
12	012.	75	1000 \$ 73 VDC	0.0061	260.46	×	x	

Notes:

- I2t calculated at 8ms.
- Resistance is measured at 10% of rated current, 25°C



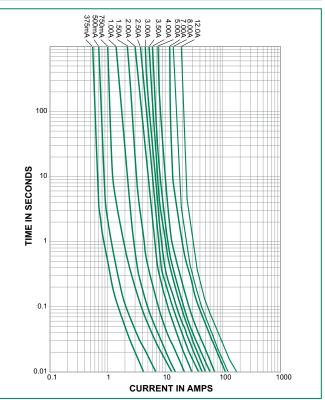
Temperature Re-rating Curve



Note:

 Rerating depicted in this curve is in addition to the standard derating of 25% for continuous operation.

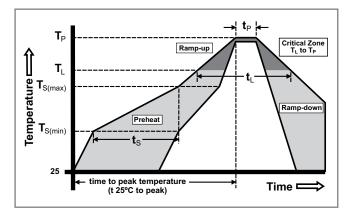
Average Time Current Curves



Soldering Parameters

Reflow Condition		Pb – Free assembly	
	-Temperature Min (T _{s(min)})	150°C	
Pre Heat	-Temperature Max (T _{s(max)})	200°C	
	-Time (Min to Max) (t _s)	60 – 120 secs	
Average ramp up rate (Liquidus Temp (T_L) to peak		5°C/second max.	
T _{S(max)} to T _L - Ramp-up Rate		5°C/second max.	
Reflow	-Temperature (T _L) (Liquidus)	217°C	
	-Temperature (t _L)	60 – 90 seconds	
PeakTemp	perature (T _P)	260+0/-5 °C	
Time within 5°C of actual peak Temperature (t _p)		20 – 40 seconds	
Ramp-down Rate		5°C/second max.	
Time 25°C to peakTemperature (T _P)		8 minutes max.	
Do not exceed		260°C	
		260°C Peak	

Temperature, 3 seconds max.



Wave Soldering Parameters

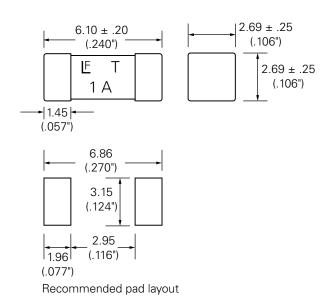
Surface Mount Fuses NANO^{2®} > Slo-Blo[®] Fuse > 452/454 Series

Product Characteristics


Materials	Body: Ceramic Terminations: Gold-plated Caps / Sn-dipped Silver Plated Caps (452 Series) Silver-plated Caps (454 Series)	
Product Marking	Brand, Ampere Rating	
Operating Temperature	-55°C to 125°C	
Moisture Sensitivity Level	Level 1, J-STD-020	
Solderability	MIL-STD-202, Method 208	
Insulation Resistance (after Opening)	MIL-STD-202, Method 302, Test Condition A (10,000 ohms minimum)	

Thermal Shock	MIL-STD-202, Method 107, Test Condition B, 5 cycles, -65°C / +125°C, 15 minutes @ each extreme	
Mechanical Shock	MIL-STD-202, Method 213, Test I: Deenergized. 100G's pk amplitude, sawtooth wave 6ms duration, 3 cycles XYZ+xyz = 18 shocks	
Vibration	MIL-STD-202, Method 201: 0.03" amplitude, 10-55 Hz in 1 min. 2hrs each XYZ=6hrs	
Moisture Resistance	MIL-STD-202, Method 106, 10 cycles	
Salt Spray	MIL-STD-202, Method 101, Test Condition B (48hrs)	
Resistance to Soldering Heat	MIL-STD-202, Method 210, Test condition B (10 sec at 260°C)	

Dimensions



Part Numbering System



Notes:

452 series may be ordered as "RoHS and HF (Gold Plated Caps)" ("L" suffix).
454 series is available only as "RoHS and HF" version and does not require "L" suffix.
Please do not include "L" suffix within 454 series ordering instructions.

Packaging

Packaging Option	Packaging Specification	Quantity	Quantity & Packaging Code
12mm Tape and Reel	EIA RS-481-1 (IEC 286, part 3)	5000	NR
12mm Tape	EIA RS-481-1 (IEC 286, part 3)	1000	MR

Additional Information



Datasheet 452 Series



Datasheet 454 Series



Resources 452 Series



Resources 454 Series



Samples 452 Series



Samples 454 Series