

Technical Data Data Sheet N0660, Rev. - **Green Products** 

# **12CWQ10FN SCHOTTKY RECTIFIER**

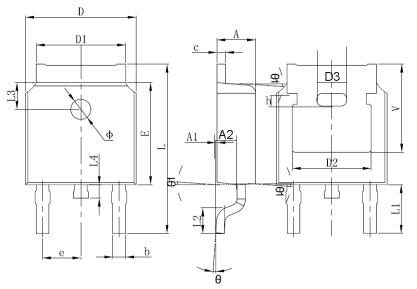
#### Applications:

- Disk drives
- Switching power supply
- Converters
- Free-Wheeling diodes
- Reverse battery protection
- Battery charging

#### Features:

- Center tap configuration
- Small foot print, surface mountable
- Low forward voltage drop
- High frequency operation
- Guard ring for enhanced ruggedness and long term reliability
- Green products in compliance with the ROHS directive
- This is a Pb Free Device
- All SMC parts are traceable to the wafer lot
- Additional testing can be offered upon request

### Mechanical Dimensions: In mm /Inches

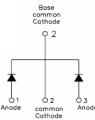


Symbol	Dimensions In Millimeters		Dimensions In Inches		
	Min.	Max.	Min.	Max.	
A	2.200	2.380	0.087	0.094	
A1	0.000	0.100	0.000	0.004	
b	0.710	0.810	0.028	0.032	
с	0.460	0.560	0.018	0.022	
D	6.500	6.700	0.256	0.264	
D1	5.130	5.460	0.202	0.215	
D2	4.830	REF.	0.190	REF.	
E	6.000	6.200	0.236	0.244	
е	2.186	2.386	0.086	0.094	
L	9.800	10.400	0.386	0.409	
L1	2.900	REF.	0.114 REF.		
L2	1.400	1.700	0.055	0.067	
L3	1.600	1.600 REF. 0.063 REF.		REF.	
L4	0.600	1.000	0.024	0.039	
Φ	1.100	1.300	0.043	0.051	
θ	0°	8°	0°	8°	
A2	0.910	1.110	0.036	0.044	
V	5.350 REF.		0.211 REF.		
D3	1.778REF.		0.070REF.		
h	0.762REF		0.030REF.		
<b>0</b> 1	7°		7'°		

## DPAK (CJ)

China - Germany - Korea - Singapore - United States http://www.smc-diodes.com - sales@ smc-diodes.com -







#### **Green Products**

### Marking Diagram:



Where XXXXX is YYWWL

12	= Forward Current (12A)
CW	= Configuration
Q	= Device Type
10	= Reverse Voltage (100V)
FN	= Package type
SSG	= SSG
ΥY	= Year
WW	= Week
L	= Lot Number

Cautions: Molding resin Epoxy resin UL:94V-0

### **Ordering Information:**

Device	Package	Shipping
12CWQ10FN	DPAK (Pb-Free)	2500 pcs / reel

For information on tape and reel specifications, including part orientation and tape sizes, please refer to our Tape and Reel Packaging Specification.

#### **Maximum Ratings:**

Characteristics	Symbol	Condition	Max.	Units
Peak Repetitive Reverse Voltage Working Peak Reverse Voltage DC Blocking Voltage	V <sub>rrm</sub> V <sub>rwm</sub> V <sub>r</sub>	-	100	V
Average Forward Current		50%dutycycle@Tc=105°C,	6(per leg)	А
	F(AV)	rectangular wave form	12(per device)	A
Peak One Cycle Non- repetitive Surge Current(per leg)	I <sub>FSM</sub>	8.3ms,half sine pulse	132	А

China - Germany - Korea - Singapore - United States http://www.smc-diodes.com - sales@ smc-diodes.com -



### Green Products

### **Electrical Characteristics:**

Characteristics	Symbol	Condition	Max.	Units
Forward Voltage Drop	V <sub>F1</sub>	@ 6A, Pulse, T <sub>J</sub> = 25 °C	0.80	V
(per leg)*	V <sub>F2</sub>	@ 6A, Pulse, T <sub>J</sub> = 125 °C	0.65	V
Reverse Current (per leg)*	I <sub>R1</sub>	$@V_R = rated V_R$ ,Pulse, T <sub>J</sub> = 25 °C	1.0	mA
	I <sub>R2</sub>	@ $V_R$ = rated $V_R$ , Pulse, T <sub>J</sub> = 125 °C	4.0	mA
Junction Capacitance (per leg)	C <sub>T</sub>	@V <sub>R</sub> = 5V, T <sub>C</sub> = 25 °C f <sub>SIG</sub> = 1MHz	183	pF
Typical Series Inductance (per leg)	L <sub>S</sub>	Measured lead to lead 5 mm from package body	5.0	nH

\*Pulse Width < 300µs, Duty Cycle <2%

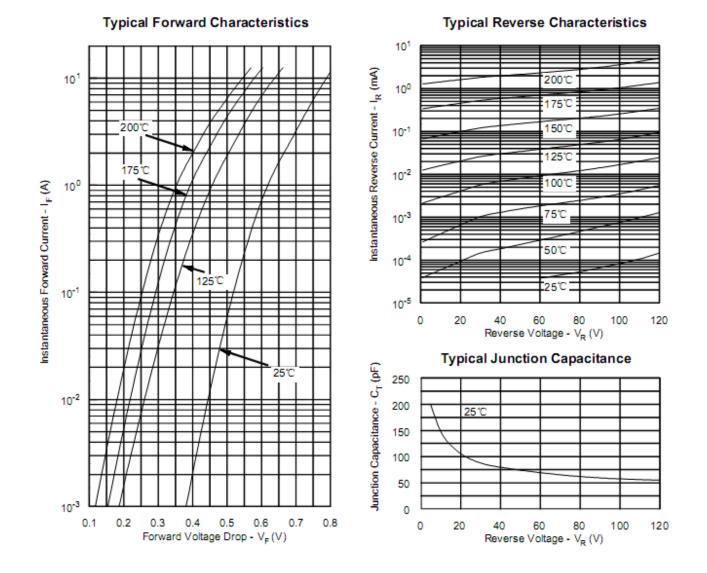
### **Thermal-Mechanical Specifications:**

Characteristics	Symbol	Condition	Specification	Units
Junction Temperature	TJ	-	-55 to +150	°C
Storage Temperature	T <sub>stg</sub>	-	-55 to +150	°C
Maximum Thermal			3.0(per leg)	
Resistance Junction To Case	$R_{ ext{ heta}JC}$	DC operation	1.5(per device)	°C/W
Approximate Weight	wt	-	0.39	g
Case Style		DPAK		

#### **Green Products**



#### Technical Data Data Sheet N0660, Rev. -





#### Technical Data Data Sheet N0660, Rev. -

#### **Green Products**

#### DISCLAIMER:

1- The information given herein, including the specifications and dimensions, is subject to change without prior notice to improve product characteristics. Before ordering, purchasers are advised to contact the SMC - Sangdest Microelectronics (Nanjing) Co., Ltd sales department for the latest version of the datasheet(s).

2- In cases where extremely high reliability is required (such as use in nuclear power control, aerospace and aviation, traffic equipment, medical equipment, and safety equipment), safety should be ensured by using semiconductor devices that feature assured safety or by means of users' fail-safe precautions or other arrangement.

3- In no event shall SMC - Sangdest Microelectronics (Nanjing) Co., Ltd be liable for any damages that may result from an accident or any other cause during operation of the user's units according to the datasheet(s). SMC - Sangdest Microelectronics (Nanjing) Co., Ltd assumes no responsibility for any intellectual property claims or any other problems that may result from applications of information, products or circuits described in the datasheets.

4- In no event shall SMC - Sangdest Microelectronics (Nanjing) Co., Ltd be liable for any failure in a semiconductor device or any secondary damage resulting from use at a value exceeding the absolute maximum rating.

5- No license is granted by the datasheet(s) under any patents or other rights of any third party or SMC - Sangdest Microelectronics (Nanjing) Co., Ltd.

6- The datasheet(s) may not be reproduced or duplicated, in any form, in whole or part, without the expressed written permission of SMC - Sangdest Microelectronics (Nanjing) Co., Ltd.

7- The products (technologies) described in the datasheet(s) are not to be provided to any party whose purpose in their application will hinder maintenance of international peace and safety nor are they to be applied to that purpose by their direct purchasers or any third party. When exporting these products (technologies), the necessary procedures are to be taken in accordance with related laws and regulations.