TP Series Tiny Pushbutton Switches

Features/Benefits

- Subminiature size—capable of switching 1 AMP
- Vertical & right angle terminations
- PC & panel mount models
- Snap-in front panel mounting available
- Epoxy terminal seal-compatible with bottom wash cleaning
- RoHS compliant models available



Models Available

Typical Applications

- Telecommunications and networking equipment
- Computers and peripherals
- Instrumentation and controls



Specifications

CONTACT RATING: B contact material: 0.4 VA max. @ 20 V AC or DC max. Q contact material: 1 AMP @ 120 V AC or 28 V DC. See page A-19 for additional ratings.

ELECTRICAL LIFE: TP11, TP21 MODELS: 60,000 make-and-break cycles at full load. TP12 MODELS: 30,000 cycles.

CONTACT RESISTANCE: Below 20 m Ω typ. initial @

2-4 V DC, 100 mA, for both silver and gold plated contacts.

INSULATION RESISTANCE: $10^9\Omega$ min.

DIELECTRIC STRENGTH: 1000 Vrms min. @ sea level.

OPERATING TEMPERATURE: -30°C to 85°C.

SOLDERABILITY: Per MIL-STD-202F method 208D, or

EIA RS-186E method 9 (1 hour steam aging).

NOTE: Any models supplied with Q, B, P, R or G contact material are RoHS compliant.

NOTE: Specifications and materials listed above are for switches with standard options. For information on specific and custom switches, consult Customer Service Center.

Materials

CASE: Glass filled nylon 4/6 or 6/6, flame retardant, heat stabilized or diallyl phthalate (DAP), (UL 94V-0).

PLUNGER: Thermoplastic polyester (UL 94V-0).

CAP & FRAME: Nylon, black standard.

BUSHING: Brass, nickel plated.

HOUSING: Stainless steel.

SWITCH SUPPORT: Brass, matte-tin plated.

END CONTACTS: B contact material: Copper alloy, with gold plate over nickel plate. Q contact material: Coin silver, silver plated. See page A-19 for additional contact materials.

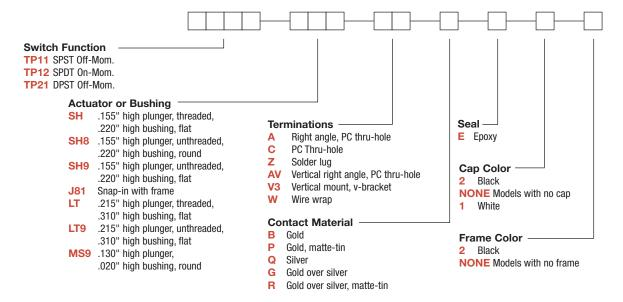
CENTER CONTACT & ALL TERMINALS: B contact material: Copper alloy, with gold plate over nickel plate. Q contact material: Copper alloy, silver plated. See page A-19 for additional contact materials.

TERMINAL SEAL: Epoxy. Refer to soldering and cleaning in Technical Data Chapter

HARDWARE: Nut & Locking Ring: Brass nickel plated. Lockwasher: Steel, nickel plated.

Build-A-Switch

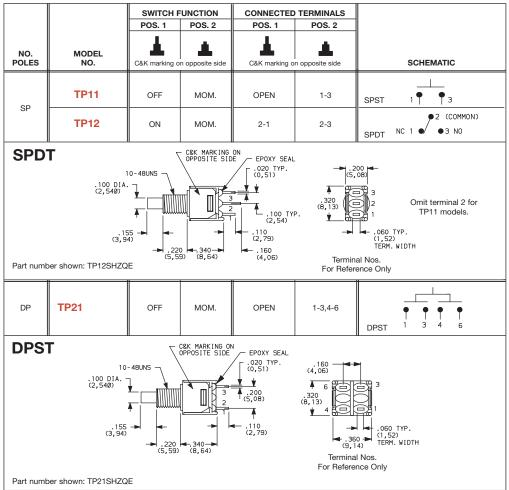
To order, simply select desired option from each category and place in the appropriate box. Available options are shown and described on pages A-16 thru A-20. For additional options not shown in catalog, consult Customer Service Center. All models have epoxy terminal seal and are compatible with all "bottom-wash" PCB cleaning methods.







TP Series Tiny Pushbutton Switches

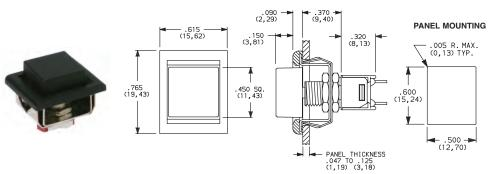


MOM. = Momentary

All models Twith all options when ordered with G, Q or R contact material.

ACTUATOR—SNAP-IN FRONT MOUNT ACTUATOR OR BUSHING FRAME COLOR FRAME COLOR

J81 SNAP-IN WITH FRAME



OPTION CODE	CAP COLOR
2	BLACK
1	WHITE

OPTION CODE	FRAME COLOR	
2	BLACK	
NONE	No Frame Color (J80 option)	

Cap and Frame Finish: matte. Other colors available, consult Customer Service Center.

NOTE: Available with Z, C, or W terminations.

NOTE: Caps & frames available separately, see page A-20.





TP Series Tiny Pushbutton Switches

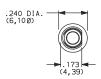
SH .155" HIGH PLUNGER, .220" HIGH BUSHING, THREADED, FLAT SH8 .155" HIGH PLUNGER, .220" HIGH BUSHING, UNTHREADED

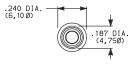
SH9 .155" HIGH PLUNGER, .220" HIGH BUSHING, UNTHREADED, FLAT LT .215" HIGH PLUNGER, MS9 .310" HIGH BUSHING, THREADED

MS9 .130" HIGH PLUNGER

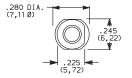
LT9 .215" HIGH PLUNGER, .310" HIGH BUSHING, UNTHREADED

1/4 IN. BUSHING

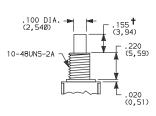


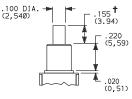


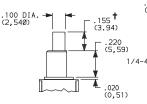


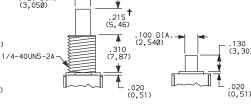












Standard with Z, C, W terminations.

Standard with A, AV, V3 terminations.

Not available with Z terminations.

† Subtract .016 (0,41) for models with A, AV or V3 terminations.

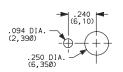
NOTE: Caps available for plunger options, see page A-20.

PANEL MOUNTING

10-48 BUSHING

.094 DIA. (2,390)...(2,390)...(4,950)...(4,950)

.234 (5,94)



Without locking ring

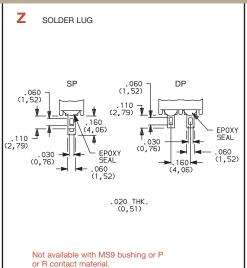
With standard locking ring

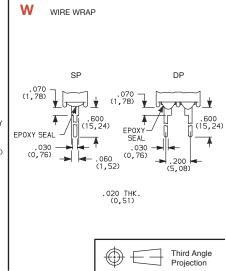
Without locking ring

With standard locking rin

NOTE: One mounting nut, locking ring and lockwasher supplied standard with 10-48 threaded bushings (two nuts with 1/4-40 bushings). Optional mounting nut and locking ring styles and finishes available separately, see section "Technical Data and Additional Hardware".

TERMINATIONS Z SOLDER LUG SP DP SP DP (3,30) EPOXY (0,76) (3,30) (0,76) (3,30) PC MOUNTING PC MOUNTING (5,08) (1,52) (1,79) (1,79) (1,79) (1,79) (1,030) (1,52) (1,030) (1,52) (1,030) (1,52) (1,030) (1,52) (1,030) (1,52) (1,030) (1,52) (1,030) (1,52) (1,030) (1,52) (1,030) (1,52) (1,030) (1,52) (1,030) (1,52) (1,030) (1,52) (1,030) (1,52) (1,030) (1,52) (1,030) (1,52) (1,030) (1,52) (1,030) (1,03

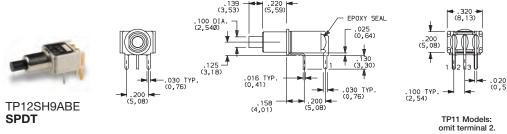




TP Series Tiny Pushbutton Switches

TERMINATIONS -

A RIGHT ANGLE, PC THRU-HOLE



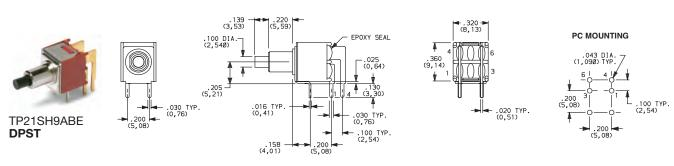
PC MOUNTING

100 TYP.

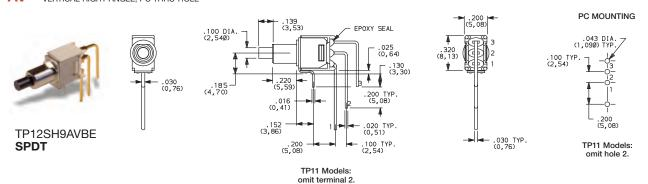
100

omit hole 2.

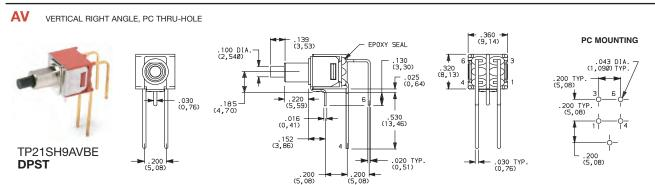
A RIGHT ANGLE, PC THRU-HOLE




AV VERTICAL RIGHT ANGLE, PC THRU-HOLE



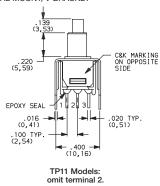
NOTE: Terminal bend radii and lead-in manufacturing option.

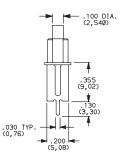



NOTE: Terminal bend radii and lead-in manufacturing option.







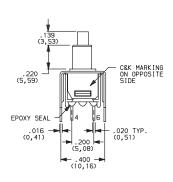


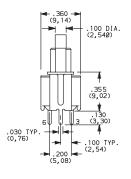


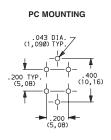


TP12SH9V3BE **SPDT**

V3 VERTICAL MOUNT, V-BRACKET









TP21SH9V3BE **DPST**

CONTACT MATERIAL

OPTION CODE	CONTACT MATERIAL	TERMINAL PLATING	RATINGS	
В	00101	GOLD ¹	LOWER FLIFT (PRIV OIDOURT	
Р	GOLD ¹	MATTE-TIN ⁶	LOW LEVEL/DRY CIRCUIT	0.4 VA MAX. @ 20 V AC OR DC MAX.
Q	SILVER 4,5	SILVER ⁵	POWER	1 AMP @ 120 V AC OR 28 V DC.
G	GOLD OVER SILVER ^{2,3}	GOLD ³	LOW LEVEL/DRY CIRCUIT OR POWER	0.4 VA MAX @ 20 V AC OR DC MAX. OR 1 AMP @ 120 V AC OR 28 V DC.
R		MATTE-TIN ⁶		

^{*} Note: See Technical Data section of this catalog for RoHS compliant and compatible definitions and specifications.

- ¹ CONTACTS & TERMINALS: Copper alloy, with gold plate over nickel plate.
- 2 END CONTACTS: Coin silver, with gold plate over nickel plate.
- ³ CENTER CONTACTS & ALL TERMINALS: Copper alloy, with gold plate over nickel plate.
- ⁴ END CONTACTS: Coin silver, silver plated.
- ⁵ CENTER CONTACT & ALL TERMINALS: Copper alloy, silver plated.
- $^{\rm 6}$ TERMINALS: Copper alloy, with matte-tin over nickel plate.

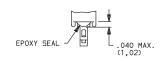
NOTE: Any models supplied with P, R, Q, B or G contact material are RoHS compliant.

All models , with all options when ordered with R, G, or Q contact material. B contact material standard with A. AV. V3 & W terminations.

- Q contact material standard with C & Z terminations
- P. R contact materials not available with Z terminations.



EPOXY SEAL

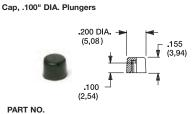






TP Series Tiny Pushbutton Switches

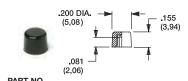
AVAILABLE HARDWARE



508101000 WHITE 508102000 BLACK

Material: Nylon Finish: Gloss

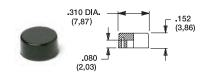
Cap, .100" DIA. Plungers (Recommended for S9 plunger)



538701000 WHITE **538702000** BLACK

Material: Nylon Finish: Gloss

Cap, .100" DIA. Plungers

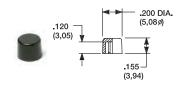


PART NO.

465801000 WHITE 465802000 BLACK

Material: Nylon Finish: Gloss

Cap, .120" DIA. Plungers



PART NO.

708901000 WHITE **708902000** BLACK

Material: Nylon Finish: Gloss

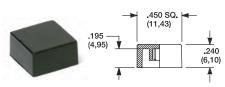
Cap, .120" DIA. Plungers (.301) 1.000° MAX. 090 R.015 R.012 R.012 R.012

6X 45 ° X .010 CHAMFER OR .010 R. LEAD IN PART NO. 891D01000 WHITE 891D02000 BLACK

Material: Nylon Finish: Gloss

CAVITY ID

Cap, J81 option only



PART NO.

484601000 WHITE **484602000** BLACK

Material: Nylon Finish: Gloss **PART NO. 798201000** WHITE

798202263 BLACK Material: Nylon

NOTE: Additional nuts, locking rings and lockwashers available separately, see section "Technical Data and Additional Hardware".

Frames snap into panel opening and are independent from switch mounting. Accurate positioning of the PC mounted switch relative to the panel opening is necessary to provide proper clearance between actuator and frame. Available in two basic styles and four panel thicknesses .047-.125 in. Material: Nylon. Finish: Matte.

TYPICAL APPLICATION





.047" (1,19) PANEL THK.

.062" (1,57) PANEL THK.

TUNNEL GATE AS CLOSE
AS POSSIBLE TO THIS SURFACE

.090" (2,29) PANEL THK.

.125" (3,18) PANEL THK.

PART NO. 432502263 PART NO.

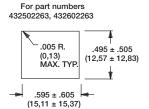
PART NO.

PART NO.

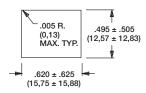
432702263

432802263 BLACK

PANEL MOUNTING

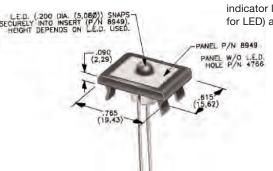


For part numbers 432702263, 432802263



Panel Inserts

Above frames (part nos. 432XXXXXX) are also available with insert which accepts LED for indicator light assembly. Order insert separately from frame. Blank insert panel (without hole for LED) also available. **LED not included.**



PANEL INSERT WITH HOLE FOR LED BLANK PANEL INSERT WITHOUT HOLE FOR LED

PART NO.

894902000

476602000 BLACK



