Vishay Dale Thin Film

High Frequency (up to 20 GHz) Resistor, Thin Film Surface Mount Chip



www.vishay.com

FC series chip resistors are designed with low internal reactance. They function as almost pure resistors on a very high range of frequencies. The specialized laser edge trimming allows for precision tolerances to 0.1 %.

FEATURES

- Small standard size 0402 case size
- Edge trimmed block resistors
- High purity alumina substrate
- Ohmic range (10 Ω to 1000 $\Omega)$
- Small internal reactance (< 10 mΩ)
- Low TCR (down to ± 25 ppm/°C)
- Epoxy bondable termination available
- Material categorization: for definitions of compliance please see <u>www.vishay.com/doc?99912</u>

Note


* This datasheet provides information about parts that are RoHS-compliant and/or parts that are non-RoHS-compliant. For example, parts with lead (Pb) terminations are not RoHS-compliant. Please see the information/tables in this datasheet for details.

APPLICATIONS

- Low noise amplifiers
- Attenuation
- Line termination

STANDARD ELECTRICAL SPECIFICATIONS					
TEST	SPECIFICATIONS	CONDITIONS			
Material	Passivated nichrome	-			
Resistance Range	10 Ω to 1000 Ω	Case size dependent			
TCR: Absolute	± 25 ppm/°C to ± 100 ppm/°C	-55 °C to +125 °C			
Tolerance: Absolute	± 0.1 % to ± 5.0 %	+25 °C			
Stability: Absolute	$\Delta R \pm 0.02 \%$	2000 h at 70 °C			
Stability: Ratio	-	-			
Voltage Coefficient	0.1 ppm/V	-			
Working Voltage	30 V to 75 V	-			
Operating Temperature Range	-55 °C to +155 °C	-			
Storage Temperature Range	-55 °C to +155 °C	-			
Noise	< -35 dB	-			
Shelf Life Stability: Absolute	$\Delta R \pm 0.01 \%$	1 year at +25 °C			

COMPONENT RATINGS						
CASE SIZE	POWER RATING (mW)	WORKING VOLTAGE (V)	RESISTANCE RANGE (Ω)			
0402	50	30	10 to 1000			
0505	125	37	20 to 1000			
0603	125	50	10 to 1000			
0805	200	50	10 to 1000			
1005	250	75	10 to 1000			
1206	330	75	10 to 1000			



Document Number: 60093



FC



GREEN (5-2008) Available

THIS DOCUMENT IS SUBJECT TO CHANGE WITHOUT NOTICE. THE PRODUCTS DESCRIBED HEREIN AND THIS DOCUMENT ARE SUBJECT TO SPECIFIC DISCLAIMERS, SET FORTH AT www.vishay.com/doc?91000

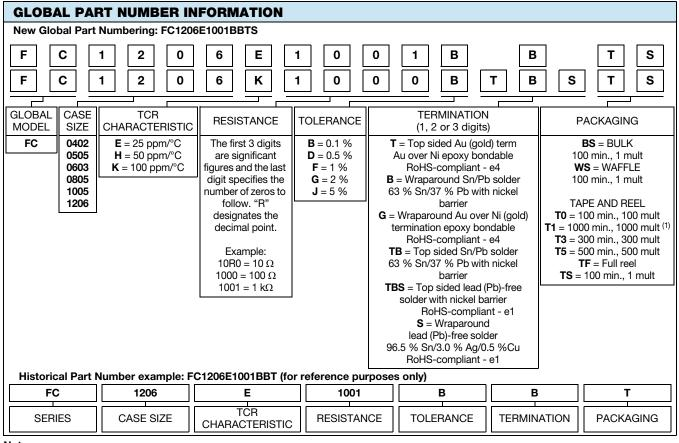


Vishay Dale Thin Film

FC

DIMENSIONS in inches (millimeters)						
	CASE SIZE	LENGTH	WIDTH W (± 0.005)	THICKNESS	TOP PAD D (± 0.005)	BOTTOM PAD E (± 0.005)
	0402	$\begin{array}{c} 0.042 \pm 0.008 \\ (1.067 \pm 0.203) \end{array}$	0.022 (0.559)	0.015 to 0.0015 (0.381 to 0.0381)	0.010 (0.254)	0.010 (0.254)
	0505	0.055 ± 0.006 (1.397 ± 0.152)	0.050 (1.270)	0.015 to 0.0015 (0.381 to 0.0381)	0.010 (0.254)	0.015 (0.381)
	0603	$\begin{array}{c} 0.064 \pm 0.006 \\ (1.626 \pm 0.152) \end{array}$	0.032 (0.813)	0.015 to 0.0015 (0.381 to 0.0381)	0.012 (0.305)	0.015 (0.381)
W H	0805	$\begin{array}{c} 0.080 \pm 0.006 \\ (2.032 \pm 0.152) \end{array}$	0.050 (1.270)	0.015 to 0.0015 (0.381 to 0.0381)	$\begin{array}{c} 0.016 \pm 0.008 \\ (0.406 \pm 0.203) \end{array}$	0.015 (0.381)
	1005	$\begin{array}{c} 0.105 \pm 0.008 \\ (2.667 \pm 0.203) \end{array}$	0.050 (1.270)	0.015 to 0.0015 (0.381 to 0.0381)	0.015 (0.381)	0.015 (0.381)
L	1206	$\begin{array}{c} 0.126 \pm 0.008 \\ (3.200 \pm 0.203) \end{array}$	0.063 (1.600)	0.015 to 0.0015 (0.381 to 0.0381)		005/- 0.010 127/- 0.254)

MECHANICAL SPECIFICATIONS			
Resistive Element	Passivated nichrome		
Substrate Material	Alumina		
Terminations	Pre-soldered or gold		
Lead (Pb)-free Option	96.5 % Sn, 3.0 % Ag, 0.5 % Cu		
Tin/Lead Option	Sn63		
Lead (Pb)-free Finish and Tin / Lead	Hot solder dip		



Note

⁽¹⁾ Preferred packaging code

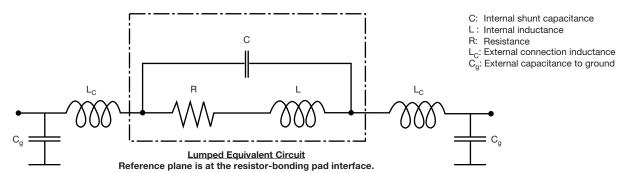
Revision: 04-Mar-16

Document Number: 60093

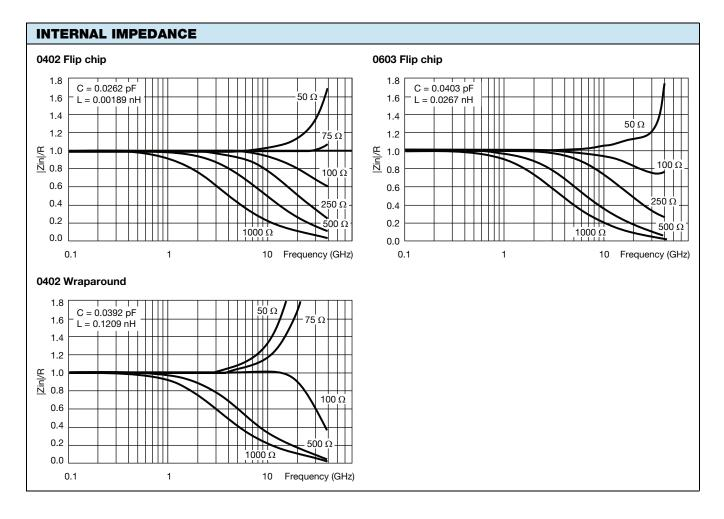




TYPICAL HIGH FREQUENCY PERFORMANCE ELECTRICAL MODEL AND TESTING



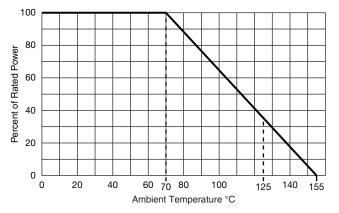
The lumped circuit above was used to model the data at the bonding pad-resistor reference plane. High frequency testing was performed by Modelithics, Inc. on parts mounted to quartz test boards. Quartz test boards were chosen to minimize the contribution of the board effects at high frequencies.



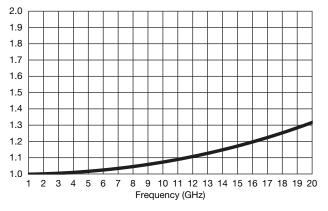
FC Vishay Dale Thin Film



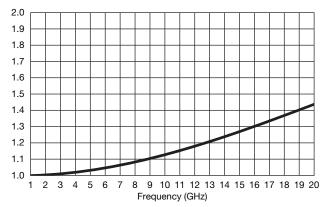
DERATING CURVE







VSWR FC Series 0402 size 100 Ω





Vishay

Disclaimer

ALL PRODUCT, PRODUCT SPECIFICATIONS AND DATA ARE SUBJECT TO CHANGE WITHOUT NOTICE TO IMPROVE RELIABILITY, FUNCTION OR DESIGN OR OTHERWISE.

Vishay Intertechnology, Inc., its affiliates, agents, and employees, and all persons acting on its or their behalf (collectively, "Vishay"), disclaim any and all liability for any errors, inaccuracies or incompleteness contained in any datasheet or in any other disclosure relating to any product.

Vishay makes no warranty, representation or guarantee regarding the suitability of the products for any particular purpose or the continuing production of any product. To the maximum extent permitted by applicable law, Vishay disclaims (i) any and all liability arising out of the application or use of any product, (ii) any and all liability, including without limitation special, consequential or incidental damages, and (iii) any and all implied warranties, including warranties of fitness for particular purpose, non-infringement and merchantability.

Statements regarding the suitability of products for certain types of applications are based on Vishay's knowledge of typical requirements that are often placed on Vishay products in generic applications. Such statements are not binding statements about the suitability of products for a particular application. It is the customer's responsibility to validate that a particular product with the properties described in the product specification is suitable for use in a particular application. Parameters provided in datasheets and / or specifications may vary in different applications and performance may vary over time. All operating parameters, including typical parameters, must be validated for each customer application by the customer's technical experts. Product specifications do not expand or otherwise modify Vishay's terms and conditions of purchase, including but not limited to the warranty expressed therein.

Except as expressly indicated in writing, Vishay products are not designed for use in medical, life-saving, or life-sustaining applications or for any other application in which the failure of the Vishay product could result in personal injury or death. Customers using or selling Vishay products not expressly indicated for use in such applications do so at their own risk. Please contact authorized Vishay personnel to obtain written terms and conditions regarding products designed for such applications.

No license, express or implied, by estoppel or otherwise, to any intellectual property rights is granted by this document or by any conduct of Vishay. Product names and markings noted herein may be trademarks of their respective owners.