

# 562/564 Series Circuit Board Mount Holders for TE5/TR5 Type Fuses



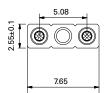


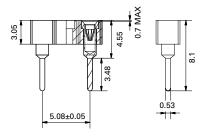
#### **Agency Approvals**

Agency	Agency File Number		
	562 Series	564 Series	
<b>71</b> 2	E70164	E70164	

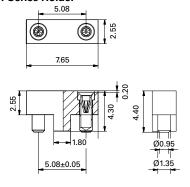
#### **Dimensions** units in mm

#### 562 Series Holder





#### 564 Series Holder



#### **Product Characteristics**

	562 Series	564 Series	
Compatible Fuses	TR5/TE5		
Materials	Holder: Black Thermoplastic, UL94 V-0 PET		
iviateriais	Terminals: Copper alloy; solderable tinned		
Electrical Data (23°C)	Rated Voltage: 250V		
	Max. Current/Power: 6.3A/1.6W		
Mounting	PC Board, 5.08mm pin spacing	PC Board, 5.08mm pad spacing	
Minimum Cross Section	Conducting path - 0.1mm <sup>2</sup>	Conducting path - 0.1mm <sup>2</sup>	
Unit Weight	0.12g	0.44g	

Note: Ensure proper fuseholder re-rating.

## **Ordering Information**

Ordering Number	Circuit Board Mounting	Packaging
562 0000 1009	Thru-Hole	1000 (Bulk pack)
564 0000 1009	Surface Mount	1500 (Tape /Reel)

### **Additional Information**



Datasheet 562 Series



Datasheet 564 Series



Resources 562 Series



Resources 564 Series



Samples 562 Series



Samples 564 Series