

# SDE Standard Die Envelope Crimp Tooling

Standardize Your Crimp Tooling





#### **Standard Die Envelope Crimp Tooling**

SDE (standard die envelope) is a new, flexible approach to crimp tooling, that allows use of the same dies on tooling across a range of application platforms. Dies are interchangeable in tools from portable hand tools—manual or battery-powered—to pneu-

matic hand tools and electric bench terminators. It's a family of tools that you can take from bench to production or into the field, without the need for dies fitted to each kind of tool. They're ideally suited for R & D, networking applications and on-site maintenance work.

You can be sure your dies will fit your long-term needs, because they are completely compatible with all tools in the SDE system. They move with you as your needs grow.

#### **Featuring:**

- User-adjustable ratchet control for a complete crimping cycle
- Emergency ratchet release
- Angled head, providing a comfortable hand and wrist position
- Over 100 interchangeable SDE die sets for crimp a broad range of connectors
- · Able to handle multiple wire and terminal sizes in one die set

### SDE SA Hand Tool Part No. 9-1478240-0 (frame only)

The unique geometry of this tool results in a comfortable, easy-to-use handle design that is unmatched in the market.

- Large crimp jaw arc, minimizing "roll" in open barrel applications
- Easy accessibility for space-constrained applications
- User-adjustable ratchet control and emergency ratchet release

### SDE DA Hand Tool Part No. 1213745-1 (frame only)

This tool is specifically designed for closed barrel SDE dies. It incorporates all the convenient operational features of the SDE family.

- Excellent mechanical advantage, enhancing user comfort
- Adjustable ratchet with emergency release

Need More Information?



# PRO-CRIMPER III Hand Tool, Part No. 354940-1 (frame only)

Put it to work in the lab, factory, or field. The PRO-CRIMPER III Hand Tool is ideally suited for R&D prototyping, networking applications, and commercial, industrial, and institutional maintenance work.

- Enhanced ergonomics, with a thin, comfortable handle profile
- Manufactured with precision stamping that permits close tolerance controls on critical parts, for better performance and repeatability
- Improved tool geometry for a longer life, stronger tool frame
- Fits industry's largest selection of crimp die options



RE Connectivity specialty hand tools are available in convenient kits that contain the tooling, terminations, and spare parts you need for your crimping operations.

# PRO-CRIMPER III Hand Tool PIDG and PLASTI-GRIP Terminal Kit, Part No. 55823-1

Includes hand tool (Part No. 58433-3), 225 insulated ring and spade terminals in 12-10, 16-14 and 22-16 AWG [3.0-5.0, 1.3-2.0 and 0.3-1.3 mm<sup>2</sup>] wire sizes.

### **BNC Premises Wiring Kit, Part No. 58477-1**

Includes hand tool (Part No. 58433-1); plugs—5 RG-58, 10 RG-59/62, 5 RG-58 plenum and RG-59/62 plenum sizes; adapters—2 jack-to-jack and 2 "T".

### Carrying Case (Empty), Part No. 679223-1

Includes two empty storage boxes for die sets.

# PRO-CRIMPER III Hand Tool Repair Kit, Part No. 679221-1

Includes retaining rings, handle return spring, pawl spring, pivot pins, pawl pin, ratchet pawl, die pins, nut and die set screws.











### **BT 3500 Battery-Hydraulic Hand Tool**

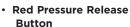
More than a ton of portable power in your hand

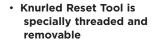
The BT 3500 Battery-Hydraulic Hand Tool Kit provides the ultimate in flexibility, modularity, and powered efficiency in a powerful crimp unit powered by a superior Lithium-ion Battery.

- Highly Portable, Lightweight
- Ergonomic
- Approx. 250 crimps per charge
- New 'quick take-up' feature
- Compatible with CERTI-CRIMP II heads, SDE Closed Heads and SDE C-Heads
- Generates up to 3500 lbs of crimp force

#### Request catalog 1773381-5 for more information.









BT 3500 with the NEW "quick take-up" terminal retention feature

#### **Options**

**4-point Harness** (for use with Padded Belt)



Shoulder Strap



Belt



Shoulder Strap with Case



Need More Information?



#### **Lithium-Ion Battery-Powered Crimp Tool Kits**

Completely Portable Power Crimping

Fast, ergonomically-designed tool is suitable for use at the bench, on the line, or in the field.

#### **Product Facts**

- Maximum wire size depending on terminal type: 10 AWG (3,500 lb tool), 4 AWG (8,000 lb tool)
- Completely portable —
   Over 150 crimps per charge (3,500 lb tool),
   Over 85 crimps per charge (8,000 lb tool)
- Pressure-sensitive cycle control
- On-board pressure monitoring with visual (LED) and audible warnings of an incomplete crimp
- Crimp cycle information can be downloaded to a computer via optional USB adapter
- · Lightweight and compact
- Kit includes tool, 2 batteries, charger, case
- · Lithium-Ion batteries no memory effects
- 20 minute charging time





Each battery tool kit includes a tool, 2 batteries and a charger in a rugged carrying case.

\* Makita is a trademark.

The USB Adapter Module can be used to download crimp cycle information to a computer.



Need More Information?





This small benchtop power unit is well suited for low- to medium-volume bench production and harness assembly operations.

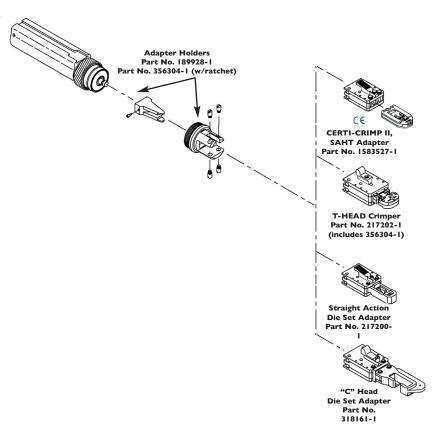
- Terminates wires to 10 AWG [6 mm²]
- Compact footprint to fit into tight production spaces: 390 x 260 x 200 mm [15.5 x 10 x 8 in]
- Foot-actuated, including a jog cycle; crimp height adjustment
- Models available for 110 V or 220 V

Request catalog 1654714 for more information.

#### 6-26 Pneumatic Tool System

Replacing manual hand tools with the 626 Pneumatic Tool System maximizes productivity and minimizes effort. This system makes it easier to terminate wires from 26-6 AWG [0.12-13 mm²], while continuing to use most, if not all, existing TE-compatible crimp heads and die sets. **Request catalog 124208 for more information.** 

- Flexible for hand- or foot-switch operations
- Rotating head assembly reaches difficult termination locations
- Lightweight tool eliminates pysical force required by hand tools
- Termination wire range from 26-6 AWG [0.12-13.0mm²], plus coaxial and fiber optic cable
- Works with existing TEcompatible crimp heads and die sets
- Ratchet control option provides complete crimp cycle, eliminating partial crimps



Need More Information?



#### **Customized Hand Tool Kits**

In addition to providing standard kits, TE Connectivity is also able to provide custom kits for volume requirements containing only tools, or a combinations of tools, dies and terminals tailored to your specific requirements.

The kit shown is an example designed specifically for the Automotive Industry. However, we can also provide kits for promotion and product support as well as application support and repair.

The flexibility in creation of these individual kits enable the customer to control and ensure quality.

#### **Advantages**

- Portability
- Customization
- · Cost effectiveness
- OEM personalization
- Flexibility in the factory as well as in service and repair garages
- Consist of well-proven hand tools and dies as well as accessories matched to special applications
- A selection of sample terminals enables the technician to start work immediately



Need More Information?

					Part Nu	ımber
Product Family	Catalog Number	TE® Product	RG/U Cable <sup>2</sup> Wire Size	Termination Type/Style	P/N 354940-I with SDE Die Set	SDE Die Se Only
			RD 316, 180, 195, Belden 8218	"O"/Commercial	_	<b>58539-1</b> s
			58, 62, 59	"O"/Commercial	58433-I	58435-1 <sup>s</sup>
		50 Ohm BNC and TNC	30, 02, 37	Hex/Commercial	58433-2	58436-1 <sup>s</sup>
			Belden 9248, 9114	"O"/Commercial	_	58539-1 <sup>s</sup>
			174, 188, 316, 179, 161, 187	"O"/Commercial	318450-1	318450-2 <sup>P</sup>
			62, 59	"O"/Commercial	_	58435-1 <sup>s</sup>
		50 Ohm BNC	Belden 9907, 89907, Comm/Scope 2104	"O"/Commercial	318452-1	318452-2 <sup>P</sup>
			174, 188, 316, 179, 161, 187	Hex/Commercial	_	58436-3 <sup>s</sup>
			62, 59, Belden 9104, 9112	"O"/Commercial & Military	_	58537-1 <sup>s</sup>
			Belden 8281, 9141	Hex/Commercial	_	58436-2 <sup>s</sup>
			Beiden 6261, 9141	"O"/Commercial & Military	_	58538-1 <sup>s</sup>
			180, 195, Belden 8218, 9248, 9114	"O"/Commercial	_	58539-1 <sup>s</sup>
			58	"O"/Military	_	220189-3 <sup>s</sup>
		75 Ohm	62, 59	"O"/Commercial	_	58536-1s
		BNC and TNC	6, Belden 8281	"O"/Commercial	_	58538-1 <sup>s</sup>
			179, 161, 187	"O"/Commercial	318451-1	318451-2°
			177, 161, 187	Hex/Commercial	58531-2	<b>58425-2</b> s
Coaxial	82074	75 Ohm BNC	62, 59	Hex/Commercial	58531-1	<b>58425-1</b> s
onnector	02074	73 OIIIII BINC	Double Braid 59, Belden 8281, 9141	Hex/Commercial	58531-3	58425-3s
			Belden 9248, 9114	"O"/Commercial	_	<b>58536-1</b> s
			Belden 8218	"O"/Commercial	_	58174-1s
		50 and 75 Ohm BNC	6, Belden 8281	"O"/Commercial	_	<b>58538-1</b> s
			58, 62, 59	Hex/Commercial	58433-2	58436-1s
		50 Ohm N	8, 213, 11, 216, 9, 214	Hex/Commercial	58501-1	<b>58485-1</b> s
		Miniature UHF	58	Dual Crimp	58506-3	220196-1s
		50 Ohm SMB	174, 316, 188, 179, 161, 187,	Hex/Commercial	58500-I	58489-1 <sup>s</sup>
			RD 316, 188 Double Braid	Hex/Military	58499-1	<b>58483-1</b> s
			178, 196, 174, 316, 188, 179, 161, 187	Hex/Commercial	_	58046-1s
		50 and 75 Ohm	58, 62, 59	"F" / "O"	58558-1	58558-2 <sup>s</sup>
		Consumer BNC	174, 316, 188, 179, 161, 187	"F" / "O"	58559-1	58559-2 <sup>s</sup>
		Series F CATV Plugs	58, 6, 7 6.6, 8.2, 9.8 [0.259, 0.324, 0.384] Dia.	Hex/Commercial	58621-1	58621-2 <sup>s</sup>
			59, 6, 7 7.4, 8.7 [0.290, 0.343] Dia.	Hex/Commercial	58622-1	58622-2 <sup>s</sup>
			59, 6 9.1 [0.360] Dia.	Hex/Commercial	58663-I	58663-2 <sup>s</sup>
		Braid-Pic Braid Termination	58, 62, 59	<del>_</del>	_	220195-1 <sup>s</sup>
	82042	Insulated Terminals	22-16 AWG [0.3-1.3 mm <sup>2</sup> ]		58433-3³	58423-1 <sup>3,5</sup>
		and Splices (PIDG and PLASTI-GRIP)	16-14 AWG [1.3-2.0 mm <sup>2</sup> ]	<del>_</del>		
			12-10 AWG [3.0-5.0 mm <sup>2</sup> ]			
Terminals And Splices	65505	Uninsulated Terminals and Splices (SOLISTRAND)	22-10 AWG [0.3-5.0 mm²]	_	58546-I	58545-1 <sup>s</sup>
	65472	Closed End Splices	ECV-ECN 18-16 AWG [0.8-1.3 mm <sup>2</sup> ]		217212-1	217212-2 <sup>P</sup>
			ECN 18-10 AWG [0.8-5.0 mm <sup>2</sup> ]	_		
			ECV-ECN 18-10 AWG [0.8-5.0 mm <sup>2</sup> ]			
		Spare Wire Caps	0.048-0.225 [1.22-5.72] Ins. Dia.	<u> </u>	58573-I	_
		FASTON 250 Series	18-14 AWG [0.8-2.0 mm <sup>2</sup> ]	<u> </u>	58524-I	58524-2 <sup>P</sup>
		Recpt.	14-10 AWG [2.0-5.0 mm <sup>2</sup> ]	_	58525-1	58525-2°
Receptacles and Tabs	82004	0.110/0.125 in. Recpt Ultra-Fast FASTON 0.187/0.250 in. Recpt	04 14 414/0 50 10 0 0 07	_	58628-I	58628-2°
		(Straight) 0.250 in. Tabs 0.250 in. Recpt.	12-10 AWG [3.0-5.0 mm²]		58630-I	58630-2°

Request catalog for detailed product information.

P. Pin Die

S. Shoulder Die

Need More Information?

 $<sup>^{2}</sup>$  Coaxial cable of similar size can be crimped. Request Catalog 82074 for a complete listing of possible cable sizes.

 $<sup>^{\</sup>rm 3}\,\text{Not}$  for use with PIDG FASTON receptacles; crimp not approved by UL or CSA.

		Connector/Terminal-t	o-Tool Reference (continued)			
				Part Number		
Product Family	Catalog Number	TE® Product	Cable or Wire Size	P/N 354940-I with SDE Die Set	SDE Die Set Only	
		FSMA and ST-Style (S.S.) Connectors (504XXX Series only)	3.0 mm Jacket Dia.	58551-1*	58552-1 <sup>s</sup>	
		ST-Style, FC Type, D4 and AMP® SC Connectors	3.0 mm Jacket Dia	58433-4*	58424-1 <sup>s</sup>	
		ST-Style (Ceramic) Connectors	3.8 mm Jacket Dia.	_*	503890-I	
Fiber Optic Connectors	82164 and 296355	FC Type and AMP® SC Connectors (Next Generation)	3.0 mm Jacket Dia.	503911-1**	503910-1 <sup>s</sup>	
		FSD, FSD MC and RSD Connectors; FSD Breakout Kit	DUALAN and LDD	58519-1°	58510-1 <sup>s</sup>	
		LightCrimp XTC Connectors Ceramic/Polymer/S.S.)	3.0 mm Jacket Dia.	492623-1*	492622-1	
		LightCrimp SC (Ceramic) Connectors	3.0 mm Jacket Dia.	503699-1*	503698-I	
	1207000	ST-Style	3.0 mm Jacket Dia.	492623-I***	492622-1	
	1307099	LightCrimp Plus  AMP® SC	3.0 mm Jacket Dia.	492782-I***	492783-I	
	_	Multimate Contacts	I mm Plastic Fiber, 2.2 mm Jacket Dia.	217211-1	217211-2 <sup>p</sup>	
		D-Subminiature 20 DF	28-24 AWG [0.08-0.2 mm <sup>2</sup> ]		P	
		Pin and Socket Contacts (AMPLIMITE)	24-20 AWG [0.2-0.6 mm²]	58448-2	58448-3°	
	82068	D-Subminiature 22 DF Pin and Socket Contacts (AMPLIMITE)	28-22 AWG [0.08-0.3 mm²]	90800-1	90800-2 <sup>P</sup>	
		Type II Pin and Socket Contacts	24-14 AWG [0.2-2.0 mm <sup>2</sup> ]	58541-1	58541-2 <sup>P</sup>	
		· ·	28-24 AWG [0.08-0.2 mm <sup>2</sup> ]		58495-2 <sup>°</sup>	
		Type III+ and Type VI Pin and Socket Contacts	24-20 AWG [0.2-0.6 mm²]	58495-1		
			18-16 AWG [0.8-1.4 mm <sup>2</sup> ]			
		0.093 Soft Shell Commercial	24-18 AWG [0.2-0.9 mm <sup>2</sup> ]	90872-1	90872-2 <sup>P</sup>	
		Pin and Socket Contacts	20-14 AWG [0.6-2.0 mm <sup>2</sup> ]	90871-1	90871-2 <sup>P</sup>	
		0.062 Soft Shell Commercial	30-24 AWG [0.05-0.2 mm <sup>2</sup> ]	90870-1	90870-2°	
Pin and Socket		Pin and Socket Contacts	24-18 AWG [0.2-0.9 mm²]	90869-1	90869-2 <sup>P</sup>	
Connectors		MR Pin and Socket Contacts	26-18 AWG [0.13-0.9 mm <sup>2</sup> ]	58514-1	58514-2 <sup>P</sup>	
			24-18 AWG [0.2-0.9 mm <sup>2</sup> ]	90548-1	90548-2 <sup>P</sup>	
	82181	Universal MATE-N-LOK II and	20-14 AWG [0.6-2.0 mm²] 1.52-3.30 [0.060-0.130] Ins. Dia.	90546-1	90546-2°	
		Universal MATE-N-LOK Pin and Socket Contacts	20-14 AWG [0.6-2.0 mm²] 3.30-5.08 [0.130-0.200] Ins. Dia.	90547-1	90547-2°	
		i iii and socket Contacts	12-10 AWG [3-5 mm²]	58530-I	58530-2 <sup>P</sup>	
		Mini-Universal	26-22 AWG [0.13-0.3 mm²]	90758-I	90758-2 <sup>P</sup>	
		MATE-N-LOK Pin and Socket Contacts  Commercial MATE-N-LOK Pin and Socket Contacts	22-18 AWG [0.3-0.9 mm²] or Two 22 AWG	90759-1	90759-2 <sup>°</sup>	
			20-16 AWG [0.6-1.4 mm²] or Two 20 AWG	90760-1	90760-2 <sup>°</sup>	
			24-18 AWG [0.2-0.9 mm <sup>2</sup> ]	90574-1	90574-2 <sup>P</sup>	
			20-14 AWG [0.6-2.0 mm <sup>2</sup> ]	90575-I	90575-2 <sup>P</sup>	
	_	D	24-20 AWG [0.2-0.56 mm²]	90683-I	90683-2 <sup>P</sup>	
		Dynamic Series D-3 Contacts	20-16 AWG [0.5-1.42 mm <sup>2</sup> ]	90684-1	90684-2 <sup>P</sup>	
	_	CST-100 Contacts	26-22 AWG [0.13-0.3 mm <sup>2</sup> ]	58517-1	58517-2 <sup>P</sup>	
Receptacle and Tal		AMPSEAL Automotive Receptacles	20-16 AWG [0.5-1.25 mm²]	58529-I	58529-2 <sup>P</sup>	
Connectors	65481	AMP SUPERSEAL 1.5 SERIES Contacts	0.5-1.5 mm <sup>2</sup>	58583-I	58583-2 <sup>P</sup>	
	124962	El Series Receptacle Contacts	26-20 AWG [0.13-0.6 mm <sup>2</sup> ]	58548-I		
		Universal Power Contacts	26-16 AWG [0.13-1.4 mm <sup>2</sup> ]	58564-I	_	
Modular Dives	82066	Modular Plugs (10 Pos.)	28-24 AWG [0.08-0.2 mm²]†	58560-I	58560-2 <sup>P</sup>	
Modular Plugs		Modular Plug Strain Relief	5.08 [0.200] Max. Ins. Dia.		852681-1 <sup>s</sup>	
PC Card Connectors	65701	INFOPORT Series III Shield Kit	3.43-3.81 [0.135-0.150] Ins. Dia.	224933-1	224933-2 <sup>P</sup>	
Universal Data Connector Kits	82164	AMP® Crimp Ring	Type 1, 2, 6, 9 and MONTROSE	_	58450-1 <sup>s</sup>	
			<u> </u>	1		

Request catalog for detailed product information.

S. Shoulder Die

Need More Information?

P. Pin Die

 $<sup>^{\</sup>dagger}$  Terminates cable with 24 AWG [0.2  $\text{mm}^2$ ] conductors with 0.039 [0.99] Max. O.D.

<sup>\*</sup>Tool Frame Part No. 58532-1.

<sup>\*\*</sup> Tool Frame Part No. 58588-1.

<sup>\*\*\*</sup> Tool Frame Part No. 58532-2.



## **Specialty Hand Tools and Accessories**

# Non-TE Crimp Applications

Connector/Terminal-to-Tool Reference						
			Part Nu	Part Number		
Manufactu	rer Terminal	Wire Size	P/N 354940-I with SDE Die Set	SDE Die Set Only		
T&B	Sta-Kon Nylon and Vinyl Insulated Terminal and Splices	22-10 AWG [0.3-5.0 mm²]	58433-3	58423-I		
	Sta-Kon Uninsulated Terminals and Splices	22-10 AWG [0.3-5.0 mm²]	585 <del>4</del> 6-1	58545-I		
Panduit	Pan-Term Nylon and Vinyl Insulated Terminals and Splices	22-10 AWG [0.3-5.0 mm²]	58433-3	58423-I		
	Pan-Term Uninsulated Terminals and Splices	22-10 AWG [0.3-5.0 mm²]	58546-1	58545-I		
	Insulkrimp Vinyl Insulated Terminals and Splices	22-10 AWG [0.3-5.0 mm²]	58433-3	58423-I		
Molex	Avikrimp Nylon Insulated Terminals and Splices	22-10 AWG [0.3-5.0 mm²]	58433-3	58423-I		
	Versakrimp Uninsulated Terminal and Splices	22-10 AWG [0.3-5.0 mm²]	585 <del>4</del> 6-1	58545-I		
	20 DF Sub-D	28-20 AWG [0.08-0.5 mm <sup>2</sup> ]	58448-2	58448-3		
	.062 Dia.	24-18 AWG [0.2-0.8 mm²]	90869-1	90869-2		
		30-24 AWG [0.05-0.2 mm <sup>2</sup> ]	90870-I	90870-2		
	.093 Dia.	20-14 AWG [0.5-2 mm²]	90871-1	90871-2		
		24-18 AWG [0.2-0.8 mm²]	90872-1	90872-2		

Note: All terminals are crimped to UL 486 tensile requirements.



### **Specialty Hand Tools and Accessories**

**Premium SDE Dies** used in combination with the proper connectors, meet all applicable TE Connectivity termination and performance requirements.

Part No.'	Description
91900-1 <sup>s</sup>	Fiber Optic
91901-1 <sup>s</sup>	BNC RG 55B
91902-1 <sup>p</sup>	N Series RG 141
91903-1 <sup>s</sup>	TNC RG 59
91904-1 <sup>s</sup>	Coax RG 187
91904-2 <sup>s</sup>	Coax RG 59,62
91904-3 <sup>s</sup>	Coax RG 55
91904-4 <sup>s</sup>	Coax RG 58
91905-1 <sup>s</sup>	ARINC 3 crimp
91907-1 <sup>P</sup>	ARINC #8 Triax
91908-1 <sup>P</sup>	SMA RG 188, 58
91909-1 <sup>p</sup>	BNC Coax
91910-1 <sup>p</sup>	Coax RG 187
91911-1 <sup>s</sup>	Coax RG 187
91911-2 <sup>s</sup>	Coax RG 180
91911-3 <sup>s</sup>	Coax
91911-4 <sup>s</sup>	Coax
91912-1 <sup>P</sup>	Coax
91912-3 <sup>P</sup>	Mini Coax
91912-5 <sup>p</sup>	Mini Coax

Part No.	Description
220189-1 <sup>s</sup>	Comm BNC, RG 58
220189-2 <sup>s</sup>	Comm BNC, RG 59
220189-3 <sup>s</sup>	Comm BNC
1424050-1 <sup>P</sup>	BNC
91963-2 <sup>2, p</sup>	Premium PIDG Die Assy, I 6-14 AWG (Same as crimp form in 47387)
91964-2 <sup>2, P</sup>	Premium PIDG Die Assy, 22-16 AWG (Same as crimp form in 47386)
91965-2 <sup>2, p</sup>	Premium PIDG Die Assy, 12-10 AWG (Same as crimp form in 59239-4)

- Premium coax SDE die set only. Requires additional hand tool or power source.
- These die options provide the same crimp profiles as those provided in our CERTI-CRIMP hand tool line and include adjustable insulation. The CERTI-CRIMP options have attained MIL-T-7928 qualification, when used with the correct terminals.
- P. Pin Die
- S. Shoulder Die

## Custom Tooling — If What You Need Isn't in Our Catalog

While we offer die sets for thousands of terminal and wire combinations, in most cases our engineering capability allows us to create a custom die set to meet your specific requirements, with the same high quality as our standard products. You can take advantage of the same portability across platforms with the custom die sets as for a standard die set. And since we know that custom requirements often arise during the prototyping stage of your product development, a time when you can't afford to wait for normal engineering cycles for custom tooling, we've set up a special rapid response program.

Take advantage of this service. Talk to us with your non-standard tooling requirements. Sometimes we can even point you to an existing solution. If not, we'll find a way to get you back on your prototype or production path. Just fill out a custom order form, and give it to your local TE sales person or e-mail to <a href="mailto:TETooling@te.com">TETooling@te.com</a>. You can find the form at <a href="mailto:tooling.te.com/hand\_tool.asp">tooling.te.com/hand\_tool.asp</a> under SDE Standard Die Envelope.

Need More Information?

#### tooling.te.com

#### Disclaimer

While TE Connectivity has made every reasonable effort to ensure the accuracy of the information in this catalog, TE does not guarantee that it is error-free, nor does TE make any other representation, warranty or guarantee that the information is accurate, correct, reliable or current.

TE reserves the right to make any adjustments to the information contained herein at any time without notice. TE expressly disclaims all implied warranties regarding the information contained herein, including, but not limited to, any implied warranties of merchantability or fitness for a particular purpose.

The dimensions in this catalog are for reference purposes only and are subject to change without notice. Specifications are subject to change without notice. Consult TE for the latest dimensions and design specifications.

Catalog 1773379-1 / 07-14 / Application Tooling © 2014 TE Connectivity Ltd. All Rights Reserved.

AMP, PIDG, PRO-CRIMPER, SOLISTRAND, the TE connectivity (logo) and TE Connectivity are trademarks.

TE Connectivity, Harrisburg, PA 17105, Phone: 888-777-5917, email: toolingsales@te.com

