

Multi-purpose Medical Filter for Power Line Noise Protection with Limited Leakage Current

MV Series



UL Recognized CSA Certified VDE Approved



3A. 6A. 10A

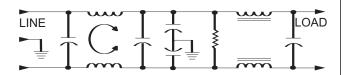
MV Series

The MV series answers the need for a medical filter to help equipment comply with increasing noise sources in medical applications while still meeting leakage current requirements of UL2601.

Less strict than previous UL medical standards, UL2601 limits leakage current for patient care equipment. Due to the increased need for higher performance filtering, UL has allowed more leakage current than in previous standards.

The MV takes advantage of this to offer improved line-toground performance in a moderately priced filter. Higher line-to-line performance is achieved through its additional differential mode rod inductors. Overall, the filter provides a good solution to emission and immunity problems, at a moderate cost, in a reasonable package size.

Electrical Schematic



Resistor location for reference only.

Specifications

Maximum leakage current, each line-to-ground

@ 120 VAC 60 HZ:	.07 mA
@ 250 VAC 50 Hz:	.13 mA
Hipot rating (one minute):	
line-to-ground	2250 VDC
line-to-line	1450 VDC
Operating frequency:	50/60 Hz
Rated voltage (max.):	250 VAC
Rated current:	

Rated current:

3MV	3A
6MV	6A
10MV	10A
20MV	20A

Minimum insertion loss in dB:

Line-to-ground in 50 ohm circuit

Current	Frequency-MHz								
Rating	.15	.5	1	2	5	10	20	30	
3A	14	19	20	30	46	40	34	31	
6A	19	27	30	38	50	40	35	35	
10A	15	25	26	34	46	50	44	42	
20A	18	30	34	34	46	40	36	20	

Line-to-line in 50 ohm circuit

Current Frequency-MHz									
Rating	.15	.5	1	2	5	10	20	30	
3A	33	65	65	65	65	60	53	50	
6A	40	65	65	65	65	60	57	55	
10A	33	65	65	65	65	65	55	55	
20A	25	65	65	65	65	60	57	45	

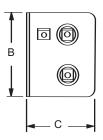


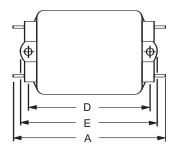
Multi-purpose Medical Filter for Power Line Noise Protection with Limited Leakage Current (Continued)

MV Series

Case Styles

3/6/10 MV1



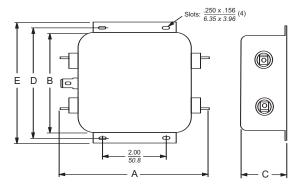


Typical dimensions:

Terminals: .250 [*6.35*] (5) Slot: .07 x .16 [*1.8* x *4.1*] Holes: .07 [1.8] Dia.(4)

Mounting holes: .188 [4.78] Dia. (2)

20A



Typical dimensions:

Terminals: .250 [*6.35*] (5) Slot: .07 x .16 [*1.8* x *4.1*] Holes: .07 [1.8] Dia.(4)

Case Dimensions

Part No.	A (max)	B (max)	C (max)	D ± .015 ± .38	E (max)
3MV1	3.36	1.82	1.28	2.375	2.78
	85.3	46.2	32.5	60.33	70.6
6MV1	3.86	2.08	1.53	2.938	3.34
OIVI V I	98.0	52.8	38.9	74.63	84.8
10MV1	3.86	2.08	1.53	2.938	3.34
TOWN	98.0	52.8	38.9	74.63	84.8
20MV1	5.23	3.38	1.53	3.75	4.20
2011111	132.8	85.9	38.9	95.25	106.7

Part Numbers

3MV1 6MV1 10MV1 20MV1