SN54164, SN54LS164, SN74164, SN74LS164 8-BIT PARALLEL-OUT SERIAL SHIFT REGISTERS

MARCH 1974 - REVISED MARCH 1988

- Gated Serial Inputs
- Fully Buffered Clock and Serial Inputs

TYPE TYPICAL TYPICAL TYPE MAXIMUM POWER DISSIPATION CLOCK FREQUENCY 10 mW per bit '164 36 MHz 10 mW per bit	 Asy 	nchronous Clear	
	ТҮРЕ	MAXIMUM	
'LS164 36 MHz 10 mW per bit	'164	36 MHz	21 mW per bit
	′LS164	36 MHz	10 mW per bit

description

These 8-bit shift registers feature gated serial inputs and an asynchronous clear. The gated serial inputs (A and B) permit complete control over incoming data as a low at either input inhibits entry of the new data and resets the first flip-flop to the low level at the next clock pulse. A high-level input enables the other input which will then determine the state of the first flip-flop. Data at the serial inputs may be changed while the clock is high or low, but only information meeting the setup-time requirements will be entered. Clocking occurs on the lowto-high-level transition of the clock input. All inputs are diode-clamped to minimize transmission-line effects.

The SN54164 and SN54LS164 are characterized for operation over the full military temperature range of -55° C to 125 °C. The SN74164 and SN74LS164 are characterized for operation from 0 °C to 70 °C.

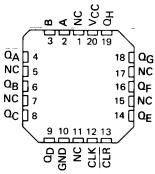
	FUNCTION TABLE												
INPUTS					OUTPL	ITS							
CLEAR	CLOCK	Α	в	٥A	Δ _B Δ _H								
L	х	х	х	L	L	L							
н	L	x	х	Q _{A0}	Q _{B0}	Q _{H0}							
н	1	н	н	н	Q _{An}	Q _{Gn}							
н	1	L	X	L	Q _{An}	Q _{Gn}							
н	↑	×	L	L	Q _{An}	Q _{Gn}							

schematics of inputs and outputs

SN54164, SN54LS164 J OR W PACKAGE
SN74164 N PACKAGE
SN74LS164 D OR N PACKAGE
(TOP VIEW)

АC	1	
вС	2	13 ∐ Q H
٥ _A C	3	¹2₽ 0 G
QBC	4	11 0F
a _c 🗆	5	10 🛛 QE
α _D [6	
GND [7	8DCLK

SN54LS164 . . . FK PACKAGE (TOP VIEW)



NC – No internal connection

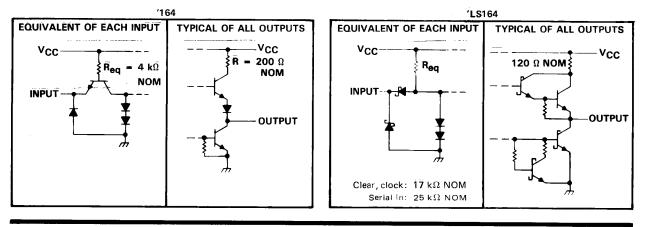
H = high level (steady state), L = low level (steady state)

X = irrelevant (any input, including transitions)

 \uparrow = transition from low to high level.

 $Q_{A0}, Q_{B0}, Q_{H0} =$ the level of Q_A, Q_B , or Q_H , respectively, before the indicated steady-state input conditions were established.

 Q_{An}, Q_{Gn} = the level of Q_A or Q_G before the most-recent \uparrow transition of the clock; indicates a one-bit shift.

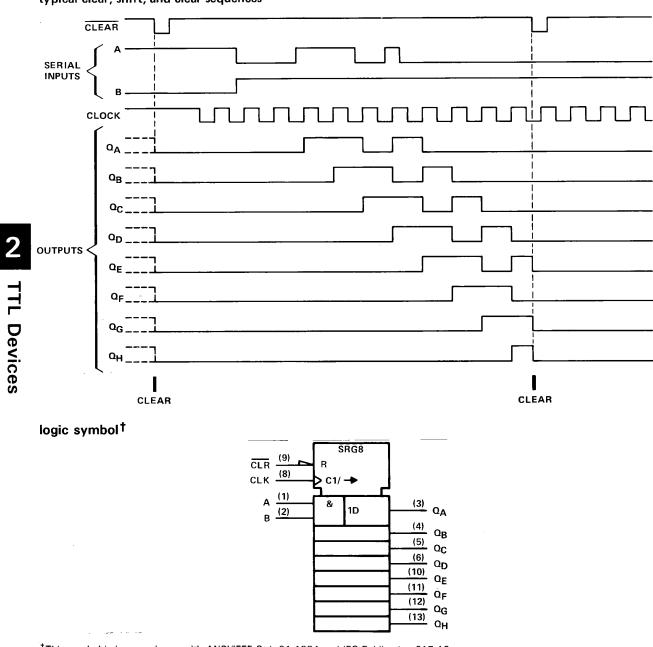




TTL Devices

2

SN54164, SN54LS164, SN74164, SN74LS164 8-BIT PARALLEL-OUT SERIAL SHIFT REGISTERS



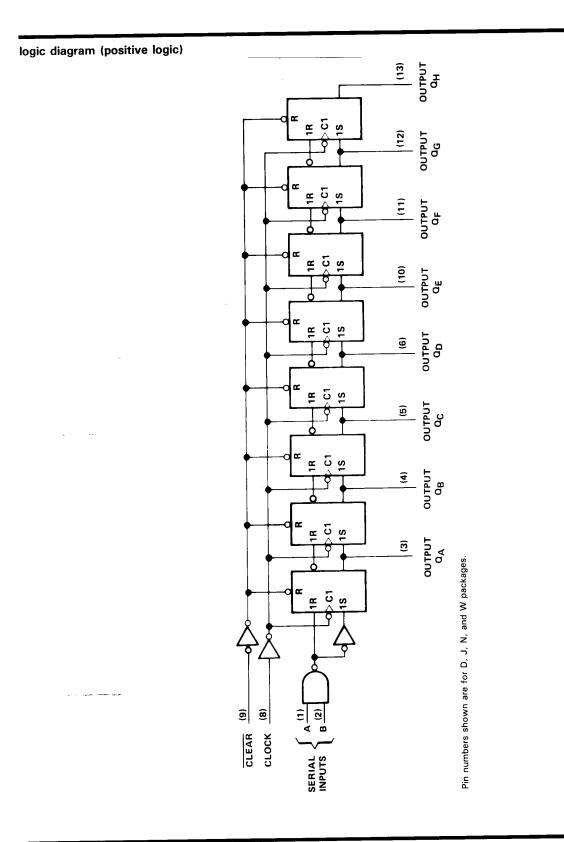
i.

typical clear, shift, and clear sequences

 $^{\dagger} This symbol is in accordance with ANSI/IEEE Std. 91-1984 and IEC Publication 617-12. Pin numbers shown are for D, J, N, and W packages.$



SN54164, SN54LS164, SN74164, SN74LS164 8-BIT PARALLEL OUT SERIAL SHIFT REGISTERS



TEXAS V INSTRUMENTS POST OFFICE BOX 655012 • DALLAS. TEXAS 75265 2

TTL Devices

SN54164, SN74164 **8-BIT PARALLEL-OUT SERIAL SHIFT REGISTERS**

absolute maximum ratings over oprating free-air temperature range (unless otherwise noted)

Supply voltage, VCC (see Note 1)		
Operating free-air temperature range:	SN54164	–55°C to 125°C
	SN74164	

NOTE 1: Voltage values are with respect to network ground terminal.

recommended operating conditions

		SN54164 SN74164					
	MIN	NOM	MAX	MIN	NOM	MAX	UNIT
Supply voltage, V _{CC}	4.5	5	5.5	4.75	5	5.25	V
High-level output current, IOH			- 400			- 400	μA
Low-level output current, IQL			8			8	mA
Clock frequency, fclock	0		25	0		25	MHz
Width of clock or clear input pulse, tw	20			20			ns
Data setup time, t _{su} (see Figure 1)	15			15			ns
Data setup time, t _{su} (Clear Inactive) (see Figure 1)	20			20			ns
Data hold time, th (see Figure 1)	5			5			ns
Operating free-air temperature, TA	- 55		125	0		70	°C

electrical characteristics over recommended operating free-air temperature range (unless otherwise noted)

	_		SN54164				4	UNIT	
PARAMETER	TEST CO	TEST CONDITIONS [†]		түр‡	MAX	MIN	түр‡	мах	
VIH High-level input voltage			2			2			V
VIL Low-level input voltage					0.8			0.8	V
VIK Input clamp voltage	V _{CC} = MIN,	l _l = -12 mA			-1.5			-1.5	V
VOH High-level output voltage	V _{CC} = MIN, V _{1L} = 0.8 V,	V _{IH} = 2 V, ^I OH =400 μA	2.4	3.2		2.4	3.2		V
VOL Low-level output voltage	V _{CC} = MIN, V _{1L} = 0.8 V,			0.2	0.4		0.2	0.4	v
I Input current at maximum input voltage	V _{CC} = MAX,	Vi = 5.5 V,			1			1	mA
IH High-level input current	V _{CC} = MAX,	V ₁ = 2.4 V			40			40	μÀ
IL Low-level input current	V _{CC} = MAX,	V _I = 0.4 V			-1.6			-1.6	mA
IOS Short-circuit output current §	V _{CC} = MAX		-10		-27.5	-9	-	-27.5	mΑ
		$V_{I(clock)} = 0.4 V$		30			30		mA
ICC Supply current	See Note 2	$V_{I(clock)} = 2.4 V$		37	54		37	54	

[†] For conditions shown at MIN or MAX, use the appropriate value specified under recommended operating conditions.

[‡] All typical values are at V_{CC} = 5 V, T_A = 25° C.

§ Not more than two outputs should be shorted at a time.

NOTE 2: ICC is measured with outputs open, serial inputs grounded, and a momentary ground, then 4.5 V, applied to clear.

switching characteristics, VCC = 5 V, TA = 25°C

PARAMETER		TEST CONDI	MIN	ТҮР	MAX	UNIT	
fmax	Maximum clock frequency		C _L = 15 pF	25	36		MHz
	Propagation delay time, high-to-low-level		С _L = 15 рF		24	36	ns
^t PHL	Q outputs from clear input	B BBB C	C _L = 50 pF		28	42	1.3
	Propagation delay time, low-to-high-level	R _L = 800 Ω,	C _L = 15 pF	8	17	27	ns
₽LH	Q outputs from clock input	See Figure 1	Cլ = 50 pF	10	20	30] '''
	Propagation delay time, high-to-low-level		C _L = 15 pF	10	21	32	ns
tPHL			C _L = 50 pF	10	25	37	



SN54LS164, SN74LS164 8-BIT PARALLEL-OUT SERIAL SHIFT REGISTERS

absolute maximum ratings over operating free-air temperature range (unless otherwise noted)

Supply voltage, V _{CC} (see Note 1)	
Input voltage	
Operating free-air temperature range: SN54LS164	-55°C to 125°C
SN74LS164	0°C to 70°C
Storage temperature range	-65°C to 150°C

NOTE 1: Voltage values are with respect to network ground terminal.

recommended operating conditions

		S	SN54LS164		SN74LS164			LINIT
		MIN	NOM	MAX	MIN	NOM	MAX	UNIT
Vcc	Supply voltage	4.5	5	5.5	4.75	5	5.25	V
VIH	High-level input voltage	2			2			V
VIL	Low-level input voltage			0.7			0.8	V
юн	High-level output current			- 0.4			- 0.4	mA
IOL	Low-level output current			4			8	mA
fclock	Clock frequency	0		25	0		25	MHz
tw	Width of clock or clear input pulse	20			20			ns
t _{su}	Data setup time (See Figure 1)	15			15			ns
t _{su}	Clear inactive setup time (See Figure 1)	20			20			ns
th	Data hold time (See Figure 1)	5			5			ns
TA	Operating free-air temperature	- 55		125	0		70	°C

2

TTL Devices

electrical characteristics over recommended operating free-air temperature range (unless otherwise noted)

CADAMETED	TEST CONDITIONS [†]		S	N54LS1	64	S	N74LS1	64	UNIT
PARAMETER	TEST CONDITIONS.		MIN	TYP [‡]	MAX	MIN	TYP [‡]	MAX	
VIK	$V_{CC} = MIN$, $I_I = -18 \text{ mA}$				- 1.5			-1 .5	V
Voн	$V_{CC} = MIN, V_{IH} = 2 V, V_{IL}$ $I_{OH} = -0.4 \text{ mA}$	= MAX,	2.5	3.5		2.7	3.5		v
	$V_{CC} = MIN, V_{IH} = 2 V,$	$I_{OL} = 4 \text{ mA}$		0.25	0.4		0.25	0.4	v
VOL	VIL = MAX	I _{OL} = 8 mA					0.35	0.5	v
lı l	$V_{CC} = MAX, V_I = 7 V$				0.1			0.1	mA
лн	$V_{CC} = MAX, V_I = 2.7 V$			20			20		μA
μL	$V_{CC} = MAX, V_I = 0.4 V$				-0.4			-0.4	mA
los	V _{CC} = MAX		- 20		- 100	- 20		- 100	mA
lcc	V _{CC} = MAX, See Note 3			16	27		16	27	mA

[†]For conditions shown as MIN or MAX, use the appropriate value specified under recommended operating conditions. [‡]All typical values are at $V_{CC} = 5 V$, $T_A = 25 °C$.

[§]Not more than one output should be shorted at a time, and duration of the short-circuit should not exceed one second.

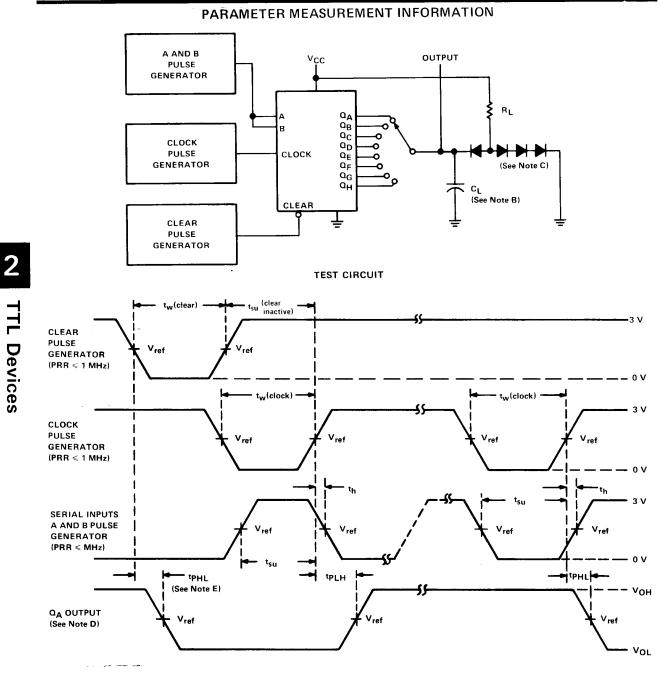
NOTE 3: I_{CC} is measured with outputs open, serial inputs grounded, the clock input at 2.4 V, and a momentary ground, then 4.5 V applied to clear.

switching characteristics, $V_{CC} = 5 V$, $T_A = 25^{\circ}C$

	PARAMETER	TEST CONDITIONS	MIN	түр	MAX	UNIT
fmax	Maximum clock frequency		25	36		MHz
^t PHL	Propagation delay time, high-to-low-level Q outputs from clear input	$R_{L} = 2 k\Omega$, $C_{L} = 15 pF$,		24	36	ns
^t PLH	Propagation delay time, low-to-high-level Q outputs from clock input	See Figure 1		17	27	ns
tPH∟	Propagation delay time, high-to-low-level Q outputs from clock input			21	32	ns



SN54164, SN54LS164, SN74164, SN74LS164 **8-BIT PARALLEL-OUT SERIAL SHIFT REGISTERS**



VOLTAGE WAVEFORMS

- NOTES: A. The pulse generators have the following characteristics: duty cycle \leq 50%, Z_{out} \approx 50 Ω ; for '164, t_r \leq 10 ns, t_f \leq 10 ns; and for 'LS164, $t_r \le 15$ ns, $t_f \le 6$ ns.
 - B. CL includes probe and jig capacitance.
 - C. All diodes are 1N3064 or equivalent.
 - D. QA output is illustrated. Relationship of serial input A and B data to other Q outputs is illustrated in the typical shift sequence.
 - E. Outputs are set to the high level prior to the measurement of tpHL from the clear input.
 - F. For '164, V_{ref} = 1.5 V; for 'LS164, V_{ref} = 1.3 V.

FIGURE 1-SWITCHING TIMES





TEXAS INSTRUMENTS www.ti.com

26-Sep-2005

PACKAGING INFORMATION

JM385100300386A OBSOLETE CDIP J 14 TED Call TI Call TI JM3851003006582A ACTIVE LCCC FK 20 1 TBD Call TI Level-NC-NC-NC JM3851003006582A ACTIVE CCCC FK 20 1 TBD Call TI Level-NC-NC-NC JM385100300658DA ACTIVE CDIP J 14 1 TBD Call TI Level-NC-NC-NC JM38510030065BDA ACTIVE CFP W 14 1 TBD Call TI Level-NC-NC-NC JM38510030065SCA ACTIVE CDIP J 14 1 TBD Call TI Level-NC-NC-NC JM38510030065SCA ACTIVE CDIP J 14 1 TBD Call TI Level-NC-NC-NC JM38510030065SCA ACTIVE CDIP J 14 1 TBD Call TI Level-NC-NC-NC JM3851030005SCA ACTIVE CDIP J 14 1 TBD Call TI </th <th>Orderable Device</th> <th>Status ⁽¹⁾</th> <th>Package Type</th> <th>Package Drawing</th> <th>Pins</th> <th>Package Qty</th> <th>e Eco Plan ⁽²⁾</th> <th>Lead/Ball Finish</th> <th>MSL Peak Temp ⁽³⁾</th>	Orderable Device	Status ⁽¹⁾	Package Type	Package Drawing	Pins	Package Qty	e Eco Plan ⁽²⁾	Lead/Ball Finish	MSL Peak Temp ⁽³⁾
JM38510/3060582A ACTIVE LCCC FK 20 1 TBD Call TI Level-NC-NC-NC JM38510/306058CA ACTIVE CDIP J 14 1 TBD Call TI Level-NC-NC-NC JM38510/306058DA ACTIVE CFP W 14 1 TBD Call TI Level-NC-NC-NC JM38510/306058DA ACTIVE CFP W 14 1 TBD Call TI Level-NC-NC-NC JM38510/30605SDA ACTIVE CDIP J 14 1 TBD Call TI Level-NC-NC-NC JM38510/30605SDA ACTIVE CDIP J 14 1 TBD Call TI Level-NC-NC-NC JM38510/3060SDA ACTIVE CDIP J 14 1 TBD Call TI Level-NC-NC-NC JM38510/3060SDA ACTIVE CDIP J 14 1 TBD Call TI Level-NC-NC-NC SN54164J OBSOLETE CDIP J 14 1 TBD	JM38510/00903BCA	OBSOLETE	CDIP	J	14		TBD	Call TI	Call TI
JM38510/30605BCA ACTIVE CDIP J 14 1 TBD Call TI Level-NC-NC-NC JM38510/30605BCA ACTIVE CDIP J 14 1 TBD Call TI Level-NC-NC-NC JM38510/30605BDA ACTIVE CFP W 14 1 TBD Call TI Level-NC-NC-NC JM38510/30605SCA ACTIVE CIP J 14 1 TBD Call TI Level-NC-NC-NC JM38510/30605SCA ACTIVE CIP J 14 1 TBD Call TI Level-NC-NC-NC JM38510/30605SDA ACTIVE CIP W 14 1 TBD Call TI Level-NC-NC-NC SN54164J OBSOLETE CDIP J 14 1 TBD Call TI Level-NC-NC-NC SN5415164J ACTIVE CDIP J 14 1 TBD Call TI Level-NC-NC-NC SN5415164J ACTIVE CDIP J 14 1 TBD Call T	JM38510/30605B2A	ACTIVE	LCCC	FK	20	1	TBD	Call TI	Level-NC-NC-NC
JM38510/30605BCA ACTIVE CDIP J 14 1 TBD Call TI Level-NC-NC-NC JM38510/30605BDA ACTIVE CFP W 14 1 TBD Call TI Level-NC-NC-NC JM38510/30605SCA ACTIVE CDIP J 14 1 TBD Call TI Level-NC-NC-NC JM38510/30605SCA ACTIVE CDIP J 14 1 TBD Call TI Level-NC-NC-NC JM38510/30605SDA ACTIVE CDIP J 14 1 TBD Call TI Level-NC-NC-NC JM38510/30605SDA ACTIVE CDIP J 14 1 TBD Call TI Level-NC-NC-NC SN54164J OBSOLETE CDIP J 14 1 TBD Call TI Level-NC-NC-NC SN7415164J ACTIVE CDIP J 14 1 TBD Call TI Level-NC-NC-NC SN74164N OBSOLETE PDIP N 14 TBD Call TI <	JM38510/30605B2A	ACTIVE	LCCC	FK	20	1	TBD	Call TI	Level-NC-NC-NC
JM38510/30605BDA ACTIVE CFP W 14 1 TBD Call TI Level-NC-NC-NC JM38510/30605BDA ACTIVE CFP W 14 1 TBD Call TI Level-NC-NC-NC JM38510/30605SCA ACTIVE CDIP J 14 1 TBD Call TI Level-NC-NC-NC JM38510/30605SDA ACTIVE CFP W 14 1 TBD Call TI Level-NC-NC-NC JM38510/3060SDA ACTIVE CFP W 14 1 TBD Call TI Level-NC-NC-NC SN54164J OBSOLETE CDIP J 14 TBD Call TI Call TI Level-NC-NC-NC SN541564J ACTIVE CDIP J 14 1 TBD Call TI Level-NC-NC-NC SN541564J ACTIVE CDIP J 14 1 TBD Call TI Level-NC-NC-NC SN74164N OBSOLETE PDIP N 14 TBD Call TI Cal	JM38510/30605BCA	ACTIVE	CDIP	J	14	1	TBD	Call TI	Level-NC-NC-NC
JM38510/30605BDA ACTIVE CFP W 14 1 TBD Call TI Level-NC-NC-NC JM38510/30605SCA ACTIVE CDIP J 14 1 TBD Call TI Level-NC-NC-NC JM38510/30605SCA ACTIVE CDIP J 14 1 TBD Call TI Level-NC-NC-NC JM38510/30605SDA ACTIVE CFP W 14 1 TBD Call TI Level-NC-NC-NC SN54164J OBSOLETE CDIP J 14 TBD Call TI C	JM38510/30605BCA	ACTIVE	CDIP	J	14	1	TBD	Call TI	Level-NC-NC-NC
JM38510/30605SCA ACTIVE CDIP J 14 1 TBD Call TI Level-NC-NC-NC JM38510/30605SCA ACTIVE CDIP J 14 1 TBD Call TI Level-NC-NC-NC JM38510/30605SDA ACTIVE CFP W 14 1 TBD Call TI Level-NC-NC-NC SM34164J OBSOLETE CDIP J 14 1 TBD Call TI Level-NC-NC-NC SN5415164J OBSOLETE CDIP J 14 1 TBD Call TI Level-NC-NC-NC SN5415164J ACTIVE CDIP J 14 1 TBD Call TI Level-NC-NC-NC SN74164N OBSOLETE PDIP N 14 TBD Call TI Level-NC-NC-NC SN74164N OBSOLETE PDIP N 14 TBD Call TI Call TI Level-NC-NC-NC SN74164D ACTIVE SOIC D 14 50 Green (RoHS & CU NIPAU Level-1-260C-U	JM38510/30605BDA	ACTIVE	CFP	W	14	1	TBD	Call TI	Level-NC-NC-NC
JM38510/30605SCA ACTIVE CDIP J 14 1 TBD Call TI Level-NC-NC-NC JM38510/30605SDA ACTIVE CFP W 14 1 TBD Call TI Level-NC-NC-NC JM38510/30605SDA ACTIVE CFP W 14 1 TBD Call TI Level-NC-NC-NC SN54164J OBSOLETE CDIP J 14 TBD Call TI Call TI <td>JM38510/30605BDA</td> <td>ACTIVE</td> <td>CFP</td> <td>W</td> <td>14</td> <td>1</td> <td>TBD</td> <td>Call TI</td> <td>Level-NC-NC-NC</td>	JM38510/30605BDA	ACTIVE	CFP	W	14	1	TBD	Call TI	Level-NC-NC-NC
JM38510/30605SDA ACTIVE CFP W 14 1 TBD Call TI Level-NC-NC-NC JM38510/30605SDA ACTIVE CFP W 14 1 TBD Call TI Level-NC-NC-NC SN54164J OBSOLETE CDIP J 14 TBD Call TI Level-NC-NC-NC SN54L5164J ACTIVE CDIP J 14 TBD Call TI Level-NC-NC-NC SN74164N OBSOLETE PDIP N 14 TBD Call TI C	JM38510/30605SCA	ACTIVE	CDIP	J	14	1	TBD	Call TI	Level-NC-NC-NC
JM38510/3060SSDA ACTIVE CFP W 14 1 TBD Call TI Level-NC-NC-NC SN54164J OBSOLETE CDIP J 14 TBD Call TI Level-NC-NC-NC SN54LS164J ACTIVE CDIP J 14 1 TBD Call TI Level-NC-NC-NC SN74LS164N OBSOLETE PDIP N 14 1 TBD Call TI Level-NC-NC-NC SN74LS164D ACTIVE SOIC D 14 50 Green (RoHS & CU NIPDAU Level-1-260C-UNLIM SN74LS164D ACTIVE SOIC D 14 50 Green (RoHS & CU NIPDAU Level-1-260C-UNLIM SN74LS164DE4 ACTIVE SOIC D 14 50 Green (RoHS & CU NIPDAU Level-1-260C-UNLIM SN74LS164DR ACTIVE SOIC D 14 2500	JM38510/30605SCA	ACTIVE	CDIP	J	14	1	TBD	Call TI	Level-NC-NC-NC
SN54164J OBSOLETE CDIP J 14 TBD Call TI Call TI Call TI SN54164J OBSOLETE CDIP J 14 TBD Call TI Call TI Call TI Call TI Call TI Level-NC-NC-NC SN54LS164J ACTIVE CDIP J 14 1 TBD Call TI Level-NC-NC-NC SN54LS164J ACTIVE CDIP J 14 1 TBD Call TI Level-NC-NC-NC SN74164N OBSOLETE PDIP N 14 TBD Call TI Call TI Call TI SN7415164D ACTIVE SOIC D 14 50 Green (RoHS & CU NIPDAU Level-1-260C-UNLIM no Sb/Br) SN74LS164DE4 ACTIVE SOIC D 14 50 Green (RoHS & CU NIPDAU Level-1-260C-UNLIM no Sb/Br) SN74LS164DE4 ACTIVE SOIC D 14 2500 Green (RoHS & CU NIPDAU Level-1-260C-UNLIM no Sb/Br) SN74LS164DR ACTIVE SOIC D	JM38510/30605SDA	ACTIVE	CFP	W	14	1	TBD	Call TI	Level-NC-NC-NC
SN54164J OBSOLETE CDIP J 14 TBD Call TI Call TI SN54LS164J ACTIVE CDIP J 14 1 TBD Call TI Level-NC-NC-NC SN54LS164J ACTIVE CDIP J 14 1 TBD Call TI Level-NC-NC-NC SN74164N OBSOLETE PDIP N 14 TBD Call TI Cal	JM38510/30605SDA	ACTIVE	CFP	W	14	1	TBD	Call TI	Level-NC-NC-NC
SN54LS164J ACTIVE CDIP J 14 1 TBD Call TI Level-NC-NC-NC SN54LS164J ACTIVE CDIP J 14 1 TBD Call TI Level-NC-NC-NC SN74154N OBSOLETE PDIP N 14 TBD Call TI Call TI SN74154N OBSOLETE PDIP N 14 TBD Call TI Call TI SN74LS164D ACTIVE SOIC D 14 50 Green (RoHS & CU NIPDAU Level-1-260C-UNLIM no Sb/Br) SN74LS164D ACTIVE SOIC D 14 50 Green (RoHS & CU NIPDAU Level-1-260C-UNLIM no Sb/Br) SN74LS164DE4 ACTIVE SOIC D 14 50 Green (RoHS & CU NIPDAU Level-1-260C-UNLIM no Sb/Br) SN74LS164DR ACTIVE SOIC D 14 250 Green (RoHS & CU NIPDAU Level-1-260C-UNLIM no Sb/Br) SN74LS164DR ACTIVE SOIC D 14 2500 Green (RoHS & CU NIPDAU Level-1-260C-UNLIM no	SN54164J	OBSOLETE	CDIP	J	14		TBD	Call TI	Call TI
SN54LS164.J ACTIVE CDIP J 14 1 TBD Call TI Level-NC-NC-NC SN74164N OBSOLETE PDIP N 14 TBD Call TI Call TI SN74164N OBSOLETE PDIP N 14 TBD Call TI Call TI SN74LS164D ACTIVE SOIC D 14 50 Green (RoHS & CU NIPDAU Level-1-260C-UNLIM no Sh/Br) SN74LS164D ACTIVE SOIC D 14 50 Green (RoHS & CU NIPDAU Level-1-260C-UNLIM no Sh/Br) SN74LS164DE4 ACTIVE SOIC D 14 50 Green (RoHS & CU NIPDAU Level-1-260C-UNLIM no Sh/Br) SN74LS164DE4 ACTIVE SOIC D 14 50 Green (RoHS & CU NIPDAU Level-1-260C-UNLIM no Sh/Br) SN74LS164DR ACTIVE SOIC D 14 2500 Green (RoHS & CU NIPDAU Level-1-260C-UNLIM no Sh/Br) SN74LS164DRE4 ACTIVE SOIC D 14 2500 Green (RoHS & CU NIPDAU Level-	SN54164J	OBSOLETE	CDIP	J	14		TBD	Call TI	Call TI
SN74164NOBSOLETEPDIPN14TBDCall TICall TISN74LS164DACTIVESOICD14TBDCall TICall TISN74LS164DACTIVESOICD1450Green (RoHS & CU NIPDAULevel-1-260C-UNLIM no Sb/Br)SN74LS164DACTIVESOICD1450Green (RoHS & CU NIPDAULevel-1-260C-UNLIM no Sb/Br)SN74LS164DE4ACTIVESOICD1450Green (RoHS & CU NIPDAULevel-1-260C-UNLIM no Sb/Br)SN74LS164DE4ACTIVESOICD1450Green (RoHS & CU NIPDAULevel-1-260C-UNLIM no Sb/Br)SN74LS164DE4ACTIVESOICD142500Green (RoHS & CU NIPDAULevel-1-260C-UNLIM no Sb/Br)SN74LS164DRACTIVESOICD142500Green (RoHS & CU NIPDAULevel-1-260C-UNLIM no Sb/Br)SN74LS164DRACTIVESOICD142500Green (RoHS & CU NIPDAULevel-1-260C-UNLIM no Sb/Br)SN74LS164DRE4ACTIVESOICD142500Green (RoHS & CU NIPDAULevel-1-260C-UNLIM no Sb/Br)<	SN54LS164J	ACTIVE	CDIP	J	14	1	TBD	Call TI	Level-NC-NC-NC
SN74164NOBSOLETEPDIPN14TBDCall TICall TISN74LS164DACTIVESOICD1450Green (RoHS & CU NIPDAULevel-1-260C-UNLIM no Sb/Br)SN74LS164DACTIVESOICD1450Green (RoHS & CU NIPDAULevel-1-260C-UNLIM no Sb/Br)SN74LS164DE4ACTIVESOICD1450Green (ROHS & CU NIPDAULevel-1-260C-UNLIM no Sb/Br)SN74LS164DE4ACTIVESOICD1450Green (ROHS & CU NIPDAULevel-1-260C-UNLIM no Sb/Br)SN74LS164DRACTIVESOICD142500Green (ROHS & CU NIPDAULevel-1-260C-UNLIM no Sb/Br)SN74LS164DRACTIVESOICD142500Green (ROHS & CU NIPDAULevel-1-260C-UNLIM no Sb/Br)SN74LS164DRACTIVESOICD142500Green (ROHS & CU NIPDAULevel-1-260C-UNLIM no Sb/Br)SN74LS164DRE4ACTIVESOICD142500Green (ROHS & CU NIPDAULevel-1-260C-UNLIM no Sb/Br)SN74LS164DRE4ACTIVEPDIPJ14TBDCall TICall T	SN54LS164J	ACTIVE	CDIP	J	14	1	TBD	Call TI	Level-NC-NC-NC
SN74LS164DACTIVESOICD1450Green (RoHS & no Sb/Br)CU NIPDAULevel-1-260C-UNLIM no Sb/Br)SN74LS164DACTIVESOICD1450Green (RoHS & no Sb/Br)CU NIPDAULevel-1-260C-UNLIM no Sb/Br)SN74LS164DE4ACTIVESOICD1450Green (RoHS & no Sb/Br)CU NIPDAULevel-1-260C-UNLIM no Sb/Br)SN74LS164DE4ACTIVESOICD1450Green (RoHS & no Sb/Br)CU NIPDAULevel-1-260C-UNLIM no Sb/Br)SN74LS164DRACTIVESOICD142500Green (RoHS & no Sb/Br)CU NIPDAULevel-1-260C-UNLIM no Sb/Br)SN74LS164DRACTIVESOICD142500Green (RoHS & no Sb/Br)CU NIPDAULevel-1-260C-UNLIM no Sb/Br)SN74LS164DRACTIVESOICD142500Green (RoHS & no Sb/Br)CU NIPDAULevel-1-260C-UNLIM no Sb/Br)SN74LS164DRE4ACTIVESOICD142500Green (RoHS & no Sb/Br)CU NIPDAULevel-1-260C-UNLIM no Sb/Br) </td <td>SN74164N</td> <td>OBSOLETE</td> <td>PDIP</td> <td>Ν</td> <td>14</td> <td></td> <td>TBD</td> <td>Call TI</td> <td>Call TI</td>	SN74164N	OBSOLETE	PDIP	Ν	14		TBD	Call TI	Call TI
SN74LS164DACTIVESOICD1450Green (RoHS & no Sb/Br)CU NIPDAULevel-1-260C-UNLIM no Sb/Br)SN74LS164DE4ACTIVESOICD1450Green (RoHS & no Sb/Br)CU NIPDAULevel-1-260C-UNLIM no Sb/Br)SN74LS164DE4ACTIVESOICD1450Green (RoHS & no Sb/Br)CU NIPDAULevel-1-260C-UNLIM no Sb/Br)SN74LS164DRACTIVESOICD142500Green (RoHS & no Sb/Br)CU NIPDAULevel-1-260C-UNLIM no Sb/Br)SN74LS164DRACTIVESOICD142500Green (RoHS & no Sb/Br)CU NIPDAULevel-1-260C-UNLIM no Sb/Br)SN74LS164DRE4ACTIVESOICD142500Green (RoHS & no Sb/Br)CU NIPDAULevel-1-260C-UNLIM no Sb/Br)SN74LS164DRE4ACTIVESOICD142500Green (RoHS & no Sb/Br)CU NIPDAULevel-1-260C-UNLIM no Sb/Br)SN74LS164DRE4ACTIVESOICD142500Green (RoHS & no Sb/Br)CU NIPDAULevel-1-260C-UNLIM no Sb/Br)SN74LS164JOBSOLETECDIPJ14TBDCall TICall TISN74LS164DRE4ACTIVEPDIPJ14TBDCall TICall TISN74LS164NACTIVEPDIPN1425Pb-Free (RoHS)CU NIPDAULevel-NC-NC-NC (RoHS)SN74LS164NACTIVEPDIPN1425Pb-Free (RoHS)Cul NIPDAULe	SN74164N	OBSOLETE	PDIP	Ν	14		TBD	Call TI	Call TI
N74LS164DE4ACTIVESOICD1450Green (RoHS & CU NIPDAULevel-1-260C-UNLIM no Sb/Br)SN74LS164DE4ACTIVESOICD1450Green (RoHS & CU NIPDAULevel-1-260C-UNLIM no Sb/Br)SN74LS164DRACTIVESOICD142500Green (RoHS & CU NIPDAULevel-1-260C-UNLIM no Sb/Br)SN74LS164DRACTIVESOICD142500Green (RoHS & CU NIPDAULevel-1-260C-UNLIM no Sb/Br)SN74LS164DRACTIVESOICD142500Green (RoHS & CU NIPDAULevel-1-260C-UNLIM no Sb/Br)SN74LS164DRE4ACTIVESOICD142500Green (RoHS & CU NIPDAULevel-1-260C-UNLIM no Sb/Br)SN74LS164DRE4ACTIVESOICD142500Green (RoHS & CU NIPDAULevel-1-260C-UNLIM no Sb/Br)SN74LS164DRE4ACTIVESOICD142500Green (RoHS & CU NIPDAULevel-1-260C-UNLIM no Sb/Br)SN74LS164DACTIVESOICD142500Green (RoHS & CU NIPDAULevel-1-260C-UNLIM no Sb/Br)SN74LS164NACTIVEPDIPJ14TBDCall TICall TISN74LS164NACTIVEPDIPN1425Pb-Free (RoHS)CU NIPDAULevel-NC-NC-NC (RoHS)SN74LS164N3OBSOLETEPDIPN14TBDCall TICall TISN74LS164N3OBSOLETEPDIPN14TBDCall TICall TISN74LS164N84 <td>SN74LS164D</td> <td>ACTIVE</td> <td>SOIC</td> <td>D</td> <td>14</td> <td>50</td> <td>(</td> <td>CU NIPDAU</td> <td>Level-1-260C-UNLIM</td>	SN74LS164D	ACTIVE	SOIC	D	14	50	(CU NIPDAU	Level-1-260C-UNLIM
N74LS164DE4ACTIVESOICD1450Green (RoHS & no Sb/Br)CU NIPDAULevel-1-260C-UNLIM Level-1-260C-UNLIM no Sb/Br)SN74LS164DRACTIVESOICD142500Green (RoHS & no Sb/Br)CU NIPDAULevel-1-260C-UNLIM no Sb/Br)SN74LS164DRACTIVESOICD142500Green (RoHS & no Sb/Br)CU NIPDAULevel-1-260C-UNLIM no Sb/Br)SN74LS164DRE4ACTIVESOICD142500Green (RoHS & no Sb/Br)CU NIPDAULevel-1-260C-UNLIM no Sb/Br)SN74LS164DRE4ACTIVESOICD142500Green (RoHS & no Sb/Br)CU NIPDAULevel-1-260C-UNLIM no Sb/Br)SN74LS164JOBSOLETECDIPJ14TBDCall TICall TISN74LS164JOBSOLETECDIPJ14TBDCall TICall TISN74LS164NACTIVEPDIPN1425Pb-Free (RoHS)CU NIPDAULevel-NC-NC-NCSN74LS164N3OBSOLETEPDIPN1425Pb-Free (RoHS)Cull TICall TISN74LS164N3OBSOLETEPDIPN14TBDCall TICall TISN74LS164N84ACTIVEPDIPN1425Pb-Free (RoHS)Cull NIPDAULevel-NC-NC-NCSN74LS164N84ACTIVEPDIPN1425Pb-Free (RoHS)Cull TICall TISN74LS164N84ACTIVEPDIPN1425Pb-Free <b< td=""><td>SN74LS164D</td><td>ACTIVE</td><td>SOIC</td><td>D</td><td>14</td><td>50</td><td>,</td><td>CU NIPDAU</td><td>Level-1-260C-UNLIM</td></b<>	SN74LS164D	ACTIVE	SOIC	D	14	50	,	CU NIPDAU	Level-1-260C-UNLIM
N74LS164DRACTIVESOICD142500Green (RoHS & no Sb/Br)CU NIPDAULevel-1-260C-UNLIM Level-1-260C-UNLIM no Sb/Br)SN74LS164DRACTIVESOICD142500Green (RoHS & no Sb/Br)CU NIPDAULevel-1-260C-UNLIM Level-1-260C-UNLIM no Sb/Br)SN74LS164DRE4ACTIVESOICD142500Green (RoHS & no Sb/Br)CU NIPDAULevel-1-260C-UNLIM Level-1-260C-UNLIM no Sb/Br)SN74LS164DRE4ACTIVESOICD142500Green (RoHS & no Sb/Br)CU NIPDAULevel-1-260C-UNLIM no Sb/Br)SN74LS164JOBSOLETECDIPJ14TBDCall TICall TISN74LS164JOBSOLETECDIPJ14TBDCall TICall TISN74LS164NACTIVEPDIPN1425Pb-Free (RoHS)CU NIPDAULevel-NC-NC-NC (RoHS)SN74LS164N3OBSOLETEPDIPN1425Pb-Free (RoHS)CU NIPDAULevel-NC-NC-NC (RoHS)SN74LS164N44ACTIVEPDIPN14TBDCall TICall TI Call TISN74LS164N44ACTIVEPDIPN1425Pb-Free (RoHS)CU NIPDAULevel-NC-NC-NC (RoHS)SN74LS164NE4ACTIVEPDIPN1425Pb-Free (RoHS)Cul NIPDAULevel-NC-NC-NC (RoHS)SN74LS164NE4ACTIVEPDIPN1425Pb-Free (RoHS)Cul NIPDAULevel-NC-NC-NC (RoHS)	SN74LS164DE4	ACTIVE	SOIC	D	14	50	(CU NIPDAU	Level-1-260C-UNLIM
SN74LS164DRACTIVESOICD142500Green (RoHS & no Sb/Br)CU NIPDAULevel-1-260C-UNLIM Level-1-260C-UNLIM no Sb/Br)SN74LS164DRE4ACTIVESOICD142500Green (RoHS & no Sb/Br)CU NIPDAULevel-1-260C-UNLIM Level-1-260C-UNLIM no Sb/Br)SN74LS164DRE4ACTIVESOICD142500Green (RoHS & no Sb/Br)CU NIPDAULevel-1-260C-UNLIM Level-1-260C-UNLIM no Sb/Br)SN74LS164DRE4ACTIVESOICD14TBDCall TICall TISN74LS164JOBSOLETECDIPJ14TBDCall TICall TISN74LS164NACTIVEPDIPN1425Pb-Free (RoHS)CU NIPDAULevel-NC-NC-NC (RoHS)SN74LS164N3OBSOLETEPDIPN14TBDCall TICall TISN74LS164N3OBSOLETEPDIPN14TBDCall TICall TISN74LS164N44ACTIVEPDIPN14TBDCall TICall TISN74LS164N44ACTIVEPDIPN14Z5Pb-Free (RoHS)CU NIPDAULevel-NC-NC-NC (RoHS)SN74LS164NE4ACTIVEPDIPN1425Pb-Free (RoHS)CU NIPDAULevel-NC-NC-NC (RoHS)SN74LS164NE4ACTIVEPDIPN1425Pb-Free (RoHS)CU NIPDAULevel-NC-NC-NC (RoHS)SN74LS164NE4ACTIVEPDIPN1425Pb-Free (RoHS) <td< td=""><td>SN74LS164DE4</td><td>ACTIVE</td><td>SOIC</td><td>D</td><td>14</td><td>50</td><td>,</td><td>CU NIPDAU</td><td>Level-1-260C-UNLIM</td></td<>	SN74LS164DE4	ACTIVE	SOIC	D	14	50	,	CU NIPDAU	Level-1-260C-UNLIM
N74LS164DRE4ACTIVESOICD142500Green (RoHS & CU NIPDAU no Sb/Br)Level-1-260C-UNLIM Level-1-260C-UNLIMSN74LS164DRE4ACTIVESOICD142500Green (RoHS & CU NIPDAU no Sb/Br)Level-1-260C-UNLIM Level-1-260C-UNLIMSN74LS164JOBSOLETECDIPJ14TBDCall TI Call TICall TI Call TISN74LS164JOBSOLETECDIPJ14TBDCall TI Call TICall TI Call TISN74LS164NACTIVEPDIPN1425Pb-Free (RoHS)CU NIPDAU Level-NC-NC-NCSN74LS164N3OBSOLETEPDIPN1425Pb-Free (RoHS)CU NIPDAU Level-NC-NC-NCSN74LS164N3OBSOLETEPDIPN14TBDCall TI Call TICall TI Call TISN74LS164N4ACTIVEPDIPN14TBDCall TI Call TICall TI Call TISN74LS164N4ACTIVEPDIPN1425Pb-Free (RoHS)Cu NIPDAU Level-NC-NC-NCSN74LS164N44ACTIVEPDIPN1425Pb-Free (RoHS)Cu NIPDAU Level-NC-NC-NCSN74LS164NE4ACTIVEPDIPN1425Pb-Free (RoHS)Cu NIPDAU Level-NC-NC-NCSN74LS164NE4ACTIVEPDIPN1425Pb-Free (RoHS)Cu NIPDAU Level-NC-NC-NCSN74LS164NE4ACTIVEPDIPN1425Pb-Free (RoHS)Cu NIPDAU Level-NC-NC-NC </td <td>SN74LS164DR</td> <td>ACTIVE</td> <td>SOIC</td> <td>D</td> <td>14</td> <td>2500</td> <td>· · ·</td> <td>CU NIPDAU</td> <td>Level-1-260C-UNLIM</td>	SN74LS164DR	ACTIVE	SOIC	D	14	2500	· · ·	CU NIPDAU	Level-1-260C-UNLIM
N74LS164DRE4ACTIVESOICD142500Green (RoHS & ro Sb/Br)CU NIPDAULevel-1-260C-UNLIM Level-1-260C-UNLIM no Sb/Br)SN74LS164JOBSOLETECDIPJ14TBDCall TICall TICall TISN74LS164JOBSOLETECDIPJ14TBDCall TICall TICall TISN74LS164JOBSOLETECDIPJ14TBDCall TICall TICall TISN74LS164NACTIVEPDIPN1425Pb-Free (RoHS)CU NIPDAULevel-NC-NC-NCSN74LS164N3OBSOLETEPDIPN14TBDCall TICall TISN74LS164N3OBSOLETEPDIPN14TBDCall TICall TISN74LS164N4OBSOLETEPDIPN14CBDCall TICall TISN74LS164N4OBSOLETEPDIPN14TBDCall TICall TISN74LS164N4OBSOLETEPDIPN14Z5Pb-Free (RoHS)CU NIPDAULevel-NC-NC-NCSN74LS164NE4ACTIVEPDIPN1425Pb-Free (RoHS)CU NIPDAULevel-NC-NC-NCSN74LS164NE4ACTIVEPDIPN1425Pb-Free (RoHS)CU NIPDAULevel-NC-NC-NC-NCSN74LS164NE4ACTIVEPDIPN1425Pb-Free (RoHS)CU NIPDAULevel-NC-NC-NC-NC-NC-NC-NC-NC-NC-NC-NC-NC-NC-	SN74LS164DR	ACTIVE	SOIC	D	14	2500	,	CU NIPDAU	Level-1-260C-UNLIM
SN74LS164JOBSOLETECDIPJ14TBDCall TICall TISN74LS164JOBSOLETECDIPJ14TBDCall TICall TISN74LS164NACTIVEPDIPN1425Pb-Free (RoHS)CU NIPDAULevel-NC-NC-NC (RoHS)SN74LS164NACTIVEPDIPN1425Pb-Free (RoHS)CU NIPDAULevel-NC-NC-NC (RoHS)SN74LS164N3OBSOLETEPDIPN14TBDCall TICall TISN74LS164N3OBSOLETEPDIPN14TBDCall TICall TISN74LS164N3OBSOLETEPDIPN14Z5Pb-Free (RoHS)CU NIPDAULevel-NC-NC-NC (RoHS)SN74LS164N4ACTIVEPDIPN1425Pb-Free (RoHS)CU NIPDAULevel-NC-NC-NC (RoHS)SN74LS164N4ACTIVEPDIPN1425Pb-Free (RoHS)CU NIPDAULevel-NC-NC-NC (RoHS)	SN74LS164DRE4	ACTIVE	SOIC	D	14	2500	(CU NIPDAU	Level-1-260C-UNLIM
SN74LS164JOBSOLETECDIPJ14TBDCall TICall TISN74LS164NACTIVEPDIPN1425Pb-Free (RoHS)CU NIPDAULevel-NC-NC-NCSN74LS164NACTIVEPDIPN1425Pb-Free (RoHS)CU NIPDAULevel-NC-NC-NCSN74LS164N3OBSOLETEPDIPN14TBDCall TICall TISN74LS164N3OBSOLETEPDIPN14TBDCall TICall TISN74LS164N3OBSOLETEPDIPN14TBDCall TICall TISN74LS164N4ACTIVEPDIPN1425Pb-Free (RoHS)CU NIPDAULevel-NC-NC-NCSN74LS164NE4ACTIVEPDIPN1425Pb-Free (RoHS)CU NIPDAULevel-NC-NC-NCSN74LS164NE4ACTIVEPDIPN1425Pb-Free (RoHS)CU NIPDAULevel-NC-NC-NC	SN74LS164DRE4	ACTIVE	SOIC	D	14	2500	· · ·	CU NIPDAU	Level-1-260C-UNLIM
SN74LS164NACTIVEPDIPN1425Pb-Free (RoHS)CU NIPDAULevel-NC-NC-NCSN74LS164NACTIVEPDIPN1425Pb-Free (RoHS)CU NIPDAULevel-NC-NC-NCSN74LS164N3OBSOLETEPDIPN14TBDCall TICall TISN74LS164N3OBSOLETEPDIPN14TBDCall TICall TISN74LS164N3OBSOLETEPDIPN14TBDCall TICall TISN74LS164NE4ACTIVEPDIPN1425Pb-Free (RoHS)CU NIPDAULevel-NC-NC-NCSN74LS164NE4ACTIVEPDIPN1425Pb-Free (RoHS)CU NIPDAULevel-NC-NC-NCSN74LS164NE4ACTIVEPDIPN1425Pb-Free (RoHS)CU NIPDAULevel-NC-NC-NC	SN74LS164J	OBSOLETE	CDIP	J	14		TBD	Call TI	Call TI
SN74LS164NACTIVEPDIPN1425Pb-Free (RoHS)CU NIPDAULevel-NC-NC-NCSN74LS164N3OBSOLETEPDIPN14TBDCall TICall TISN74LS164N3OBSOLETEPDIPN14TBDCall TICall TISN74LS164N4OBSOLETEPDIPN14TBDCall TICall TISN74LS164NE4ACTIVEPDIPN1425Pb-Free (RoHS)CU NIPDAULevel-NC-NC-NCSN74LS164NE4ACTIVEPDIPN1425Pb-Free (RoHS)CU NIPDAULevel-NC-NC-NC	SN74LS164J	OBSOLETE	CDIP	J	14		TBD	Call TI	Call TI
SN74LS164N3OBSOLETEPDIPN14TBDCall TICall TISN74LS164N3OBSOLETEPDIPN14TBDCall TICall TISN74LS164NE4ACTIVEPDIPN1425Pb-Free (RoHS)CU NIPDAULevel-NC-NC-NC (RoHS)SN74LS164NE4ACTIVEPDIPN1425Pb-Free (RoHS)CU NIPDAULevel-NC-NC-NC (RoHS)	SN74LS164N	ACTIVE	PDIP	Ν	14	25		CU NIPDAU	Level-NC-NC-NC
SN74LS164N3OBSOLETEPDIPN14TBDCall TICall TISN74LS164NE4ACTIVEPDIPN1425Pb-Free (RoHS)CU NIPDAULevel-NC-NC-NCSN74LS164NE4ACTIVEPDIPN1425Pb-Free (RoHS)CU NIPDAULevel-NC-NC-NC	SN74LS164N	ACTIVE	PDIP	Ν	14	25		CU NIPDAU	Level-NC-NC-NC
SN74LS164NE4 ACTIVE PDIP N 14 25 Pb-Free (RoHS) CU NIPDAU Level-NC-NC-NC SN74LS164NE4 ACTIVE PDIP N 14 25 Pb-Free (RoHS) CU NIPDAU Level-NC-NC-NC	SN74LS164N3	OBSOLETE	PDIP	Ν	14		TBD	Call TI	Call TI
(RoHS) SN74LS164NE4 ACTIVE PDIP N 14 25 Pb-Free CU NIPDAU Level-NC-NC-NC (RoHS)	SN74LS164N3	OBSOLETE	PDIP	Ν	14		TBD	Call TI	Call TI
SN74LS164NE4 ACTIVE PDIP N 14 25 Pb-Free CU NIPDAU Level-NC-NC-NC (RoHS)	SN74LS164NE4	ACTIVE	PDIP	Ν	14	25			Level-NC-NC-NC
SN74LS164NSR ACTIVE SO NS 14 2000 Green (RoHS & CU NIPDAU Level-1-260C-UNLIM	SN74LS164NE4	ACTIVE	PDIP	Ν	14	25	Pb-Free	CU NIPDAU	Level-NC-NC-NC
	SN74LS164NSR	ACTIVE	SO	NS	14	2000	Green (RoHS &	CU NIPDAU	Level-1-260C-UNLIM

Orderable Device	Status ⁽¹⁾	Package Type	Package Drawing	Pins	Package Qty	e Eco Plan ⁽²⁾	Lead/Ball Finish	MSL Peak Temp ⁽³⁾
						no Sb/Br)		
SN74LS164NSR	ACTIVE	SO	NS	14	2000	Green (RoHS & no Sb/Br)	CU NIPDAU	Level-1-260C-UNLIM
SN74LS164NSRE4	ACTIVE	SO	NS	14	2000	Green (RoHS & no Sb/Br)	CU NIPDAU	Level-1-260C-UNLIM
SN74LS164NSRE4	ACTIVE	SO	NS	14	2000	Green (RoHS & no Sb/Br)	CU NIPDAU	Level-1-260C-UNLIM
SNJ54164J	OBSOLETE	CDIP	J	14		TBD	Call TI	Call TI
SNJ54164J	OBSOLETE	CDIP	J	14		TBD	Call TI	Call TI
SNJ54164W	OBSOLETE	CFP	W	14		TBD	Call TI	Call TI
SNJ54164W	OBSOLETE	CFP	W	14		TBD	Call TI	Call TI
SNJ54LS164FK	ACTIVE	LCCC	FK	20	1	TBD	Call TI	Level-NC-NC-NC
SNJ54LS164FK	ACTIVE	LCCC	FK	20	1	TBD	Call TI	Level-NC-NC-NC
SNJ54LS164J	ACTIVE	CDIP	J	14	1	TBD	Call TI	Level-NC-NC-NC
SNJ54LS164J	ACTIVE	CDIP	J	14	1	TBD	Call TI	Level-NC-NC-NC
SNJ54LS164W	ACTIVE	CFP	W	14	1	TBD	Call TI	Level-NC-NC-NC
SNJ54LS164W	ACTIVE	CFP	W	14	1	TBD	Call TI	Level-NC-NC-NC

⁽¹⁾ The marketing status values are defined as follows:

ACTIVE: Product device recommended for new designs.

LIFEBUY: TI has announced that the device will be discontinued, and a lifetime-buy period is in effect.

NRND: Not recommended for new designs. Device is in production to support existing customers, but TI does not recommend using this part in a new design.

PREVIEW: Device has been announced but is not in production. Samples may or may not be available.

OBSOLETE: TI has discontinued the production of the device.

(2) Eco Plan - The planned eco-friendly classification: Pb-Free (RoHS) or Green (RoHS & no Sb/Br) - please check http://www.ti.com/productcontent for the latest availability information and additional product content details. TBD: The Pb-Free/Green conversion plan has not been defined.

Pb-Free (RoHS): TI's terms "Lead-Free" or "Pb-Free" mean semiconductor products that are compatible with the current RoHS requirements for all 6 substances, including the requirement that lead not exceed 0.1% by weight in homogeneous materials. Where designed to be soldered at high temperatures, TI Pb-Free products are suitable for use in specified lead-free processes.

Green (RoHS & no Sb/Br): TI defines "Green" to mean Pb-Free (RoHS compatible), and free of Bromine (Br) and Antimony (Sb) based flame retardants (Br or Sb do not exceed 0.1% by weight in homogeneous material)

⁽³⁾ MSL, Peak Temp. -- The Moisture Sensitivity Level rating according to the JEDEC industry standard classifications, and peak solder temperature.

Important Information and Disclaimer:The information provided on this page represents TI's knowledge and belief as of the date that it is provided. TI bases its knowledge and belief on information provided by third parties, and makes no representation or warranty as to the accuracy of such information. Efforts are underway to better integrate information from third parties. TI has taken and continues to take reasonable steps to provide representative and accurate information but may not have conducted destructive testing or chemical analysis on incoming materials and chemicals. TI and TI suppliers consider certain information to be proprietary, and thus CAS numbers and other limited information may not be available for release.

In no event shall TI's liability arising out of such information exceed the total purchase price of the TI part(s) at issue in this document sold by TI to Customer on an annual basis.

J (R-GDIP-T**) 14 LEADS SHOWN

CERAMIC DUAL IN-LINE PACKAGE



NOTES: A. All linear dimensions are in inches (millimeters).

- B. This drawing is subject to change without notice.
- C. This package is hermetically sealed with a ceramic lid using glass frit.
- D. Index point is provided on cap for terminal identification only on press ceramic glass frit seal only.
- E. Falls within MIL STD 1835 GDIP1-T14, GDIP1-T16, GDIP1-T18 and GDIP1-T20.

W (R-GDFP-F14)

CERAMIC DUAL FLATPACK



- A. All linear dimensions are in inches (millimeters).
 - B. This drawing is subject to change without notice.
 - C. This package can be hermetically sealed with a ceramic lid using glass frit.
 - D. Index point is provided on cap for terminal identification only.
 - E. Falls within MIL STD 1835 GDFP1-F14 and JEDEC MO-092AB



MLCC006B - OCTOBER 1996

FK (S-CQCC-N**)

LEADLESS CERAMIC CHIP CARRIER

28 TERMINAL SHOWN



NOTES: A. All linear dimensions are in inches (millimeters).

- B. This drawing is subject to change without notice.
- C. This package can be hermetically sealed with a metal lid.
- D. The terminals are gold plated.
- E. Falls within JEDEC MS-004



N (R-PDIP-T**)

PLASTIC DUAL-IN-LINE PACKAGE

16 PINS SHOWN



NOTES:

- A. All linear dimensions are in inches (millimeters).B. This drawing is subject to change without notice.
- Falls within JEDEC MS-001, except 18 and 20 pin minimum body length (Dim A).
- \triangle The 20 pin end lead shoulder width is a vendor option, either half or full width.



D (R-PDSO-G14)

PLASTIC SMALL-OUTLINE PACKAGE



NOTES: A. All linear dimensions are in inches (millimeters).

B. This drawing is subject to change without notice.

C. Body dimensions do not include mold flash or protrusion not to exceed 0.006 (0,15).

D. Falls within JEDEC MS-012 variation AB.



MECHANICAL DATA

PLASTIC SMALL-OUTLINE PACKAGE

0,51 0,35 ⊕0,25⊛ 1,27 8 14 0,15 NOM 5,60 8,20 5,00 7,40 \bigcirc Gage Plane ₽ 0,25 7 1 1,05 0,55 0°-10° Δ 0,15 0,05 Seating Plane — 2,00 MAX 0,10PINS ** 14 16 20 24 DIM 10,50 10,50 12,90 15,30 A MAX A MIN 9,90 9,90 12,30 14,70 4040062/C 03/03

NOTES: A. All linear dimensions are in millimeters.

NS (R-PDSO-G**)

14-PINS SHOWN

- B. This drawing is subject to change without notice.
- C. Body dimensions do not include mold flash or protrusion, not to exceed 0,15.



IMPORTANT NOTICE

Texas Instruments Incorporated and its subsidiaries (TI) reserve the right to make corrections, modifications, enhancements, improvements, and other changes to its products and services at any time and to discontinue any product or service without notice. Customers should obtain the latest relevant information before placing orders and should verify that such information is current and complete. All products are sold subject to TI's terms and conditions of sale supplied at the time of order acknowledgment.

TI warrants performance of its hardware products to the specifications applicable at the time of sale in accordance with TI's standard warranty. Testing and other quality control techniques are used to the extent TI deems necessary to support this warranty. Except where mandated by government requirements, testing of all parameters of each product is not necessarily performed.

TI assumes no liability for applications assistance or customer product design. Customers are responsible for their products and applications using TI components. To minimize the risks associated with customer products and applications, customers should provide adequate design and operating safeguards.

TI does not warrant or represent that any license, either express or implied, is granted under any TI patent right, copyright, mask work right, or other TI intellectual property right relating to any combination, machine, or process in which TI products or services are used. Information published by TI regarding third-party products or services does not constitute a license from TI to use such products or services or a warranty or endorsement thereof. Use of such information may require a license from a third party under the patents or other intellectual property of the third party, or a license from TI under the patents or other intellectual property of TI.

Reproduction of information in TI data books or data sheets is permissible only if reproduction is without alteration and is accompanied by all associated warranties, conditions, limitations, and notices. Reproduction of this information with alteration is an unfair and deceptive business practice. TI is not responsible or liable for such altered documentation.

Resale of TI products or services with statements different from or beyond the parameters stated by TI for that product or service voids all express and any implied warranties for the associated TI product or service and is an unfair and deceptive business practice. TI is not responsible or liable for any such statements.

Following are URLs where you can obtain information on other Texas Instruments products and application solutions:

Products		Applications	
Amplifiers	amplifier.ti.com	Audio	www.ti.com/audio
Data Converters	dataconverter.ti.com	Automotive	www.ti.com/automotive
DSP	dsp.ti.com	Broadband	www.ti.com/broadband
Interface	interface.ti.com	Digital Control	www.ti.com/digitalcontrol
Logic	logic.ti.com	Military	www.ti.com/military
Power Mgmt	power.ti.com	Optical Networking	www.ti.com/opticalnetwork
Microcontrollers	microcontroller.ti.com	Security	www.ti.com/security
		Telephony	www.ti.com/telephony
		Video & Imaging	www.ti.com/video
		Wireless	www.ti.com/wireless

Mailing Address: Texas Instruments

Post Office Box 655303 Dallas, Texas 75265

Copyright © 2006, Texas Instruments Incorporated

Copyright © Each Manufacturing Company.

All Datasheets cannot be modified without permission.

This datasheet has been download from :

www.AllDataSheet.com

100% Free DataSheet Search Site.

Free Download.

No Register.

Fast Search System.

www.AllDataSheet.com