Inlet with filter, IP65, front or rear mounting, fuseholder 5x20 mm, protection class I or II









Mounting from front side

Mounting from rear side





70° C





Description

- Panel Mount:
- Screw-on version from front or rear side, Screws with sealing are included
- 4 Functions:
- Inlet protection class I or II, Line filter in standard and medical version, Fuseholder for fuse-links 5 x 20 mm, IP 65 protection
- Quick connect terminals 6.3 x 0.8 mm

Characteristics

- Extreme robust design
- All single elements are already wired
- Screw type fuse carrier, slotted
- Fuse drawer meets requirements of medical standard IEC/EN 60601-1 The fuse drawer can only be opened with the aid of a tool The fuseholder is accessible from the equipment front
- With EMC-shield
- Especially for applications in rough environments
- Qualified for use in equipment according IEC/EN 60950

Other versions on request

- With solder terminals
- Class X1- and Y1-capacitors for enhanced withstand voltage
- Medical version M80
- Version with current rating 3 A

References

General Product Information

Weblinks

Approvals, RoHS, CHINA-RoHS, e-Store, SCHURTER-Stock-Check, Distributor-Stock-Check

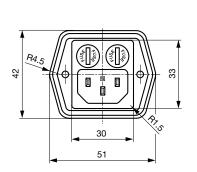
Technical	Data

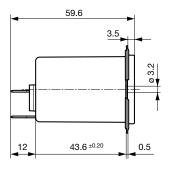
Ratings IEC	1 - 8A @ Ta 40 °C / 250 VAC; 50 Hz
Ratings UL/CSA	1 - 8A @ Ta 40 °C / 125 VAC; 60 Hz
Dielectric Strength	> 1.7 kVDC between L-N
	> 2.7 kVDC between L/N-PE
	Test voltage (2 sec)
Allowable Operation Temp.	-25 °C to 85 °C
Climatic Category	25/085/21 acc. to IEC 60068-1
Degree of Protection	from front side IP 65 acc. to IEC 60529
	from rear-side IP 65 acc. to IEC 60529
Protection Class	Suitable for appliances with protection
	class I or II acc. to IEC 61140
Terminal	Quick connect terminals 6.3 x 0.8 mm
Panel Thickness s	Screw-on, max 3mm
	Mounting screw torque max 0.8 Nm
	2 screws M3 with sealing are provided
Material: Housing	black / metallic, UL 94V-0

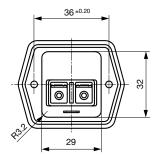
Appliance-Inlet /-Outlet	C14/C18 acc. to IEC/EN 60320-1 UL 498, CSA C22.2 no. 42 (for cold condition) pin-temperature 70 °C, 8A, Protection class I or II
Fuseholder	1 or 2 pole, Shocksafe category PC2 acc. to IEC 60127-6, for fuse-links 5 x 20 mm
Rated Power Acceptance @ Ta 23 °C	5 x 20: 1.6W 1 pole/ 1,2W 2-pole per pole
Power Acceptance @ Ta > 23°C	Admissible power acceptance at higher ambient temperature see derating curves
Line Filter	Standard and Medical Version, IEC 60939, IEC 60601-1, UL 1283, UL 544, EN 133 200, CSA C22.2 no. 8 Technical details
MTBF	> 2'800'000 h acc. to MIL-HB-217 F

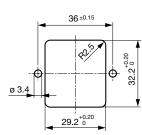
DimensionsMounting from front side

Length 60 mm

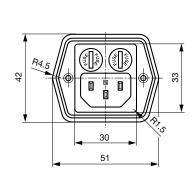


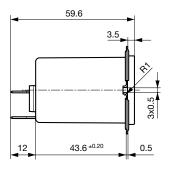


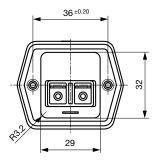


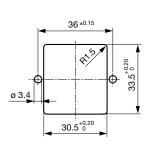


Mounting from rear side





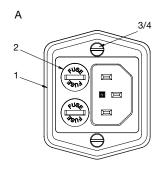




Technical Data of Filter-Components

Rated Current [A]	Filter-Type	Inductances L [mH]	Capacitance CX [nF]	Capacitance CY [nF]	R [M Ω]
1	Standard Version	2 x 12	100	2.2	1
2	Standard Version	2 x 5.2	100	2.2	1
4	Standard Version	2 x 2	100	2.2	1
6	Standard Version	2 x 0.8	100	2.2	1
8	Standard Version	2 x 0.4	100	2.2	1
1	Medical Version (M5)	2 x 12	100	-	1
2	Medical Version (M5)	2 x 5.2	100	-	1
4	Medical Version (M5)	2 x 2	100	-	1
6	Medical Version (M5)	2 x 0.8	100	-	1
8	Medical Version (M5)	2 x 0.4	100	-	1

Mounting instructions







- A) front view
- B) detail front mounting type
- C) detail rear mounting type
- 1) sealing of flange
- 2) sealing of fuseholder
- 3) sealing of screw hole (front mounting type: sealing ring on screw head)
- 4) sealing of screw hole (rear mounting type: sealing on screw thread)

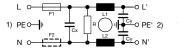
Important:

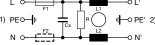
- use supplied fuse caps (2) and mounting screws (3/4)
- optimal sealing requires even and solid panel opening
- recommended tightening torque for mounting screws (2/3/4): 0.5-0.8 Nm
- IP65 protection between the inlet and connector pins, but no IP rating between the connector pins and the plug of the power cord!

Diagrams

Standard version

Medical version (M5)





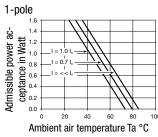
1) Line

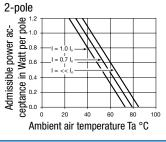
1) Line

2) Load

2) Load

Derating Curves for Fuseholders

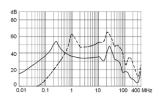




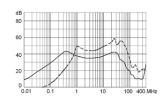
www.schurter.com/pg06

Attenuation Loss

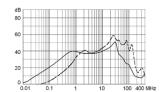
Standard version 1 A



2 A

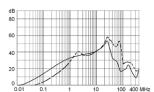


4 A



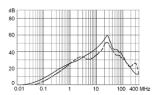
6 A

- - - - differential mode



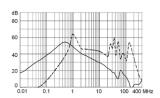
____ common mode

8 A

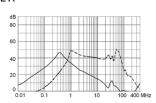


Medical version (M5)

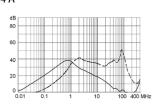
1 A



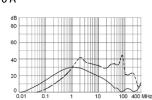
2 A



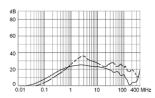
4 A



6 A



8 A



Variants	Distributor-Stock-Check	SCHURTER-Stock-Check	e-Store
----------	-------------------------	----------------------	---------

Rated Cur- rent [A]	Filter-Type	Screw-on version from front or rear for screws with nuts, or rivets	Screw-on version from rear with pre-formed, threaded holes for M3 screws	Protection Class	Fuseholder	Order Number
1	Standard Version	•		I	1 pole	5707.0101.112
2	Standard Version	•		1	1 pole	5707.0201.112
4	Standard Version	•		I	1 pole	5707.0401.112
6	Standard Version	•		1	1 pole	5707.0601.112
8	Standard Version	•		I	1 pole	5707.0801.112
1	Standard Version		•	1	1 pole	5707.0101.113
2	Standard Version		•	I	1 pole	5707.0201.113
4	Standard Version		•	1	1 pole	5707.0401.113
6	Standard Version		•	I	1 pole	5707.0601.113
8	Standard Version		•	1	1 pole	5707.0801.113
1	Standard Version	•		1	2-pole	57070101.312
2	Standard Version	•		1	2-pole	5707.0201.312
4	Standard Version	•		1	2-pole	5707.0401.312
6	Standard Version	•		I	2-pole	5707.0601.312
8	Standard Version	•		I	2-pole	5707.0801.312
1	Standard Version		•	1	2-pole	5707.0101.313

Rated Cur-	Filter-Type	Screw-on version from front or	Screw-on version from rear with	Protection Class	Fuseholder	Order Number
rent [A]		rear for screws with nuts, or rivets	pre-formed, threaded holes for M3 screws			
2	Standard Version		•	I	2-pole	5707.0201.313
4	Standard Version		•	I	2-pole	5707.0401.313
6	Standard Version		•	I	2-pole	5707.0601.313
8	Standard Version		•	1	2-pole	5707.0801.313
1	Medical Version (M5)	•		1	2-pole	5707.0103.312
2	Medical Version (M5)	•		1	2-pole	5707.0203.312
4	Medical Version (M5)	•		I	2-pole	5707.0403.312
6	Medical Version (M5)	•		1	2-pole	5707.0603.312
8	Medical Version (M5)	•		1	2-pole	5707.0803.312
1	Medical Version (M5)		•	1	2-pole	5707.0103.313
2	Medical Version (M5)		•	1	2-pole	5707.0203.313
4	Medical Version (M5)		•	I	2-pole	5707.0403.313
6	Medical Version (M5)		•	1	2-pole	5707.0603.313
8	Medical Version (M5)		•	1	2-pole	5707.0803.313
1	Medical Version (M5)	•		II	2-pole	5707.0103.412
2	Medical Version (M5)	•		II	2-pole	5707.0203.412
4	Medical Version (M5)	•		II	2-pole	5707.0403.412
6	Medical Version (M5)	•		II	2-pole	5707.0603.412
8	Medical Version (M5)	•		II	2-pole	5707.0803.412
1	Medical Version (M5)		•	II	2-pole	5707.0103.413
2	Medical Version (M5)		•	II	2-pole	5707.0203.413
4	Medical Version (M5)		•	II	2-pole	5707.0403.413
6	Medical Version (M5)		•	II	2-pole	5707.0603.413
8	Medical Version (M5)		•	II	2-pole	5707.0803.413

Packaging unit

10 Pcs

Accessory

Description



0859.0047