

TC1278/TC1279

3-Pin Reset Monitors for 5V Systems

Features

- Precision V_{CC} Monitor for 5.0V System Supplies
- 250msec Minimum RESET Output Duration
- Output Valid to V_{CC} = 1.2V
- V_{CC} Transient Immunity
- Small 3-Pin SOT-23B Package
- No External Components

Applications

- Computers
- Embedded Systems
- Battery Powered Equipment
- Critical μP Power Supply Monitoring

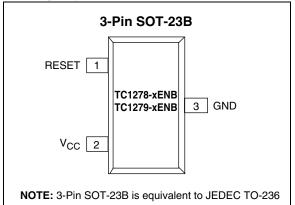
Device Selection Table

Part Number	Order	Package	Temp. Range
TC1278-xENB	Open Drain	3-Pin SOT-23B	-40°C to +85°C
TC1279-xENB	Open Drain	3-Pin SOT-23B	-40°C to +85°C

NOTE: "x" denotes a suffix for V_{CC} threshold (see table below).

Suffix	Reset V _{CC} Threshold (V)
5	4.625
10	4.375
15	4.125

Package Type

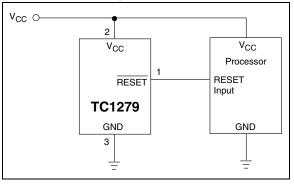


General Description

The TC1278/TC1279 are cost-effective system supervisor circuits designed to monitor V_{CC} in digital systems and provide a reset signal to the host processor when necessary. No external components are required.

The reset output is driven active within 5µsec of V_{CC} falling through the reset voltage threshold. RESET is maintained active for a minimum of 250msec after V_{CC} rises above the reset threshold. The TC1278 has an active-high <u>RESET</u> output while the TC1279 has an active-low <u>RESET</u> output, and both devices have an open drain output stage. The output is valid down to V_{CC} = 1.2V. Both devices are available in a 3-Pin SOT-23B package.

Typical Operating Circuit



1.0 ELECTRICAL CHARACTERISTICS

Absolute Maximum Ratings*

Supply Voltage (V _{CC} to GND)+6.0V				
RESET, RESET0.3V to $(V_{CC} + 0.3V)$				
Input Current, V _{CC} 20mA				
Output Current, RESET20mA				
Power Dissipation ($T_A \le 70^{\circ}C$)				
3-Pin SOT-23B (derate 4mW/°C above +70°C)				
230mW				
Operating Temperature Range40°C to +85°C				
Storage Temperature Range65°C to +150°C				

*Stresses above those listed under "Absolute Maximum Ratings" may cause permanent damage to the device. These are stress ratings only and functional operation of the device at these or any other conditions above those indicated in the operation sections of the specifications is not implied. Exposure to Absolute Maximum Rating conditions for extended periods may affect device reliability.

TC1278/TC1279 ELECTRICAL SPECIFICATIONS

Symbol	Parameter	Min	Тур	Max	Units	Device	Test Conditions
V _{CC}	Supply Voltage	1.2		5.5	V		Note 1
	rical Characteristics: T _A = -40°C	to +85°C unl	ess otherwis	se noted	. Typica	l values are at T	_A = +25°C.
Symbol	Parameter	Min	Тур	Max	Units		Test Conditions
V _{OL}	Low Level @ RESET RESET	—	_	0.4	V	TC1278 TC1279	Note 1
I _{OL}	Output Current @ 0.4 Volts	+8	_	_	mA		Note 2
I _{CC1}	Operating Current	_	0.9	2.0 40	mΑ μΑ	TC1278 TC1279	$V_{CC} > V_{CCTP(MAX)}$ $V_{CC} > V_{CCTP(MAX)}$
I _{CC2}	Operating Current		 0.9	40 2.0	μA mA	TC1278 TC1279	$V_{CC} < V_{CCTP(MIN)}$ $V_{CC} < V_{CCTP(MIN)}$
V _{CCTP-5}	V _{CC} Trip Point (TC1278/9-5)	4.50	4.625	4.74	V		Note 1
V _{CCTP-10}	V _{CC} Trip Point (TC1278/9-10)	4.25	4.375	4.49	V		Note 1
	V _{CC} Trip Point (TC1278/9-15)	4.00	4.125	4.24	V		Note 1
С _{ОИТ}	Output Capacitance	_	9	_	pF		
R _P	Internal Pull-Up Resistor	3	6	9	kΩ		
AC Elect	rical Characteristics: T _A = -40°C	to +85°C unl	ess otherwis	se noted	. Typica	l values are at T	_A = +25°C.
Symbol	Parameter	Min	Тур	Max	Units		Test Conditions
t _{RST}	RESET Active Time	250	350	450	msec		
t _{RPD1}	V _{CC} Detect to RESET	—	2	5	μsec	TC1279	Figure 3-2
t _{RPD2}	V _{CC} Detect to RESET	—	2	5	μsec	TC1278	Figure 3-4
t _F	V _{CC} Slew Rate (4.75V-4.00V)	300	—	—	μsec		Figure 3-2, Figure 3-4
t _R	V _{CC} Slew Rate (4.00V-4.75V)	0	—	—	nsec		Figure 3-1, Figure 3-3
t _{RPU1}	V _{CC} Detect to RESET	250	350	450	msec	TC1279	Figure 3-1
t _{RPU2}	V _{CC} Detect to RESET	250	350	450	msec	TC1278	Figure 3-3

Note 1: All voltages referenced to ground.

2: A 1k Ω external resistor may be required in some applications for proper operation of the microprocessor reset control circuit when using the TC1279. V_{CC} = 1.8V.

2.0 PIN DESCRIPTIONS

The descriptions of the pins are listed in Table 2-1.

TABLE 2-1: PIN FUNCTION TABLE

Pin No. (3-Pin SOT-23B)	Symbol	Description
1	RESET (TC1279)	RESET output remains low while V_{CC} is below the reset voltage threshold, and for 350msec (250msec min.) after V_{CC} rises above reset threshold. The output stage of the TC1279 is open drain.
1	RESET (TC1278)	RESET output remains high while V_{CC} is below the reset voltage threshold, and for 350msec (250msec min.) after V_{CC} rises above reset threshold. The output stage of the TC1278 is open drain.
2	V _{CC}	Supply voltage (1.2V to 5.5V).
3	GND	Ground.

3.0 APPLICATIONS INFORMATION

3.1 Operation – Power Monitor

The TC1278/TC1279 provide the function of detecting out-of-tolerance power supply conditions and warning a processor-based system of impending power failure. When V_{CC} is detected as out-of-tolerance, the RESET signal is asserted. On power-up, RESET is kept active for approximately 350msec after the power supply has reached the selected tolerance. This allows the power supply and microprocessor to stabilize before RESET is released.

FIGURE 3-1: Timing Diagram – Power Up (TC1279)

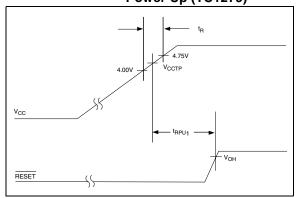


FIGURE 3-2: Timing Diagram – Power Down (TC1279)

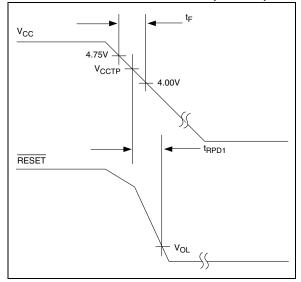
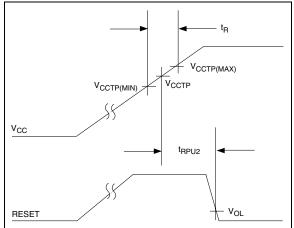
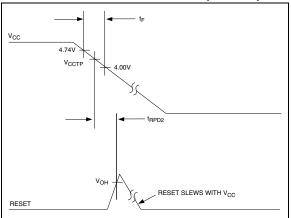


FIGURE 3-3: Timing Diagram – Power Up (TC1278)





Timing Diagram – Power Down (TC1278)

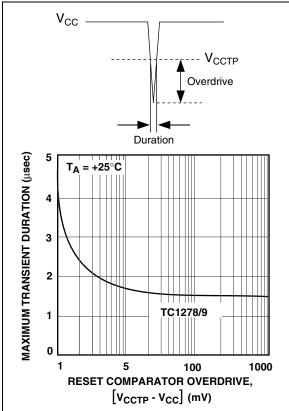


3.2 V_{CC} Transient Rejection

The TC1278/TC1279 provides accurate V_{CC} monitoring and reset timing during power-up, power-down, and brownout/sag conditions, and rejects negativegoing transients (glitches) on the power supply line. Figure 3-5 shows the maximum transient duration vs. maximum negative excursion (overdrive) for glitch rejection. Any combination of duration and overdrive that lays under the curve will not generate a reset signal. Combinations above the curve are detected as a brownout or power-down. Transient immunity can be improved by adding a capacitor in close proximity to the V_{CC} pin of the TC1278/TC1279.

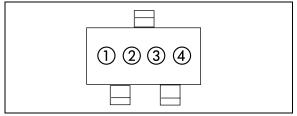


MAXIMUM TRANSIENT DURATION VS. OVERDRIVE FOR GLITCH REJECTION AT 25°C



4.0 PACKAGING INFORMATION

4.1 Package Marking Information



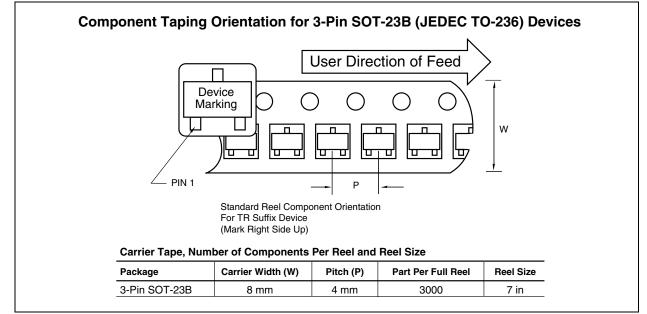
① & ② = part number code + temperature range and voltage

Part Number	Code
TC1278-5ENB	PA
TC1278-10ENB	PB
TC1278-15ENB	PC
TC1279-5ENB	RA
TC1279-10ENB	RB
TC1279-15ENB	RC

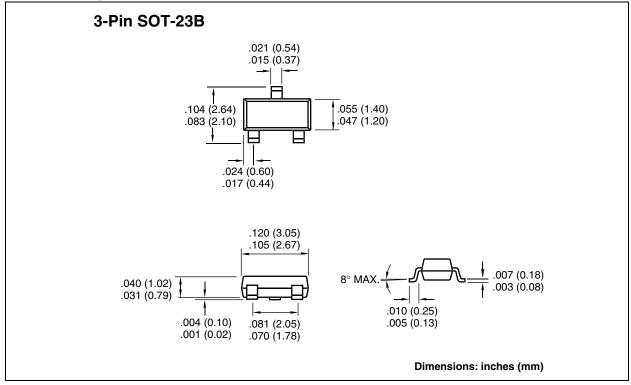
③ represents year and 2-month code

④ represents production lot ID code

4.2 Taping Form



4.3 Package Dimensions



TC1278/TC1279

NOTES:

=

Sales and Support

Data Sheets

Products supported by a preliminary Data Sheet may have an errata sheet describing minor operational differences and recommended workarounds. To determine if an errata sheet exists for a particular device, please contact one of the following:

- 1. Your local Microchip sales office
- 2. The Microchip Corporate Literature Center U.S. FAX: (480) 792-7277
- 3. The Microchip Worldwide Site (www.microchip.com)

Please specify which device, revision of silicon and Data Sheet (include Literature #) you are using.

New Customer Notification System

Register on our web site (www.microchip.com/cn) to receive the most current information on our products.

TC1278/TC1279

NOTES:

Information contained in this publication regarding device applications and the like is intended through suggestion only and may be superseded by updates. It is your responsibility to ensure that your application meets with your specifications. No representation or warranty is given and no liability is assumed by Microchip Technology Incorporated with respect to the accuracy or use of such information, or infringement of patents or other intellectual property rights arising from such use or otherwise. Use of Microchip's products as critical components in life support systems is not authorized except with express written approval by Microchip. No licenses are conveyed, implicitly or otherwise, under any intellectual property rights.

Trademarks

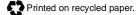
The Microchip name and logo, the Microchip logo, FilterLab, KEELOQ, microID, MPLAB, PIC, PICmicro, PICMASTER, PICSTART, PRO MATE, SEEVAL and The Embedded Control Solutions Company are registered trademarks of Microchip Technology Incorporated in the U.S.A. and other countries.

dsPIC, ECONOMONITOR, FanSense, FlexROM, fuzzyLAB, In-Circuit Serial Programming, ICSP, ICEPIC, microPort, Migratable Memory, MPASM, MPLIB, MPLINK, MPSIM, MXDEV, MXLAB, PICC, PICDEM, PICDEM.net, rfPIC, Select Mode and Total Endurance are trademarks of Microchip Technology Incorporated in the U.S.A.

Serialized Quick Turn Programming (SQTP) is a service mark of Microchip Technology Incorporated in the U.S.A.

All other trademarks mentioned herein are property of their respective companies.

© 2002, Microchip Technology Incorporated, Printed in the U.S.A., All Rights Reserved.





Microchip received QS-9000 quality system certification for its worldwide headquarters, design and wafer fabrication facilities in Chandler and Tempe, Arizona in July 1999 and Mountain View, California in March 2002. The Company's quality system processes and procedures are QS-9000 compliant for its PlCmicro® 8-bit MCUs, KEELoq® code hopping devices, Serial EEPROMs, microperipherals, non-volatile memory and analog products. In addition, Microchip's quality system for the design and manufacture of development systems is ISO 9001 certified.



WORLDWIDE SALES AND SERVICE

AMERICAS

Corporate Office 2355 West Chandler Blvd. Chandler, AZ 85224-6199 Tel: 480-792-7200 Fax: 480-792-7277 Technical Support: 480-792-7627 Web Address: http://www.microchip.com

Rocky Mountain

2355 West Chandler Blvd. Chandler, AZ 85224-6199 Tel: 480-792-7966 Fax: 480-792-7456

Atlanta

500 Sugar Mill Road, Suite 200B Atlanta, GA 30350 Tel: 770-640-0034 Fax: 770-640-0307

Boston

2 Lan Drive, Suite 120 Westford, MA 01886 Tel: 978-692-3848 Fax: 978-692-3821

Chicago

333 Pierce Road, Suite 180 Itasca, IL 60143 Tel: 630-285-0071 Fax: 630-285-0075

Dallas

4570 Westgrove Drive, Suite 160 Addison, TX 75001 Tel: 972-818-7423 Fax: 972-818-2924

Detroit Tri-Atria Office Building 32255 Northwestern Highway, Suite 190

32255 Northwestern Highway, Suite 190 Farmington Hills, MI 48334 Tel: 248-538-2250 Fax: 248-538-2260 **Kokomo**

2767 S. Albright Road Kokomo, Indiana 46902 Tel: 765-864-8360 Fax: 765-864-8387

Los Angeles

18201 Von Karman, Suite 1090 Irvine, CA 92612 Tel: 949-263-1888 Fax: 949-263-1338

Tel: 949-263-1888 Fax: 949-263-1338 New York

150 Motor Parkway, Suite 202 Hauppauge, NY 11788 Tel: 631-273-5305 Fax: 631-273-5335

San Jose

Microchip Technology Inc. 2107 North First Street, Suite 590 San Jose, CA 95131 Tel: 408-436-7950 Fax: 408-436-7955

Toronto

6285 Northam Drive, Suite 108 Mississauga, Ontario L4V 1X5, Canada Tel: 905-673-0699 Fax: 905-673-6509

ASIA/PACIFIC

Australia

Microchip Technology Australia Pty Ltd Suite 22, 41 Rawson Street Epping 2121, NSW Australia

Tel: 61-2-9868-6733 Fax: 61-2-9868-6755

China - Beijing Microchip Technology Consulting (Shanghai) Co., Ltd., Beijing Liaison Office Unit 915 Bei Hai Wan Tai Bldg. No. 6 Chaoyangmen Beidajie Beijing, 100027, No. China Tel: 86-10-85282100 Fax: 86-10-85282104

China - Chengdu

Microchip Technology Consulting (Shanghai) Co., Ltd., Chengdu Liaison Office Rm. 2401, 24th Floor, Ming Xing Financial Tower No. 88 TIDU Street Chengdu 610016, China Tel: 86-28-86766200 Fax: 86-28-86766599

China - Fuzhou

Microchip Technology Consulting (Shanghai) Co., Ltd., Fuzhou Liaison Office Unit 28F, World Trade Plaza No. 71 Wusi Road Fuzhou 350001, China Tel: 86-591-7503506 Fax: 86-591-7503521 **China - Shanghai**

Microchip Technology Consulting (Shanghai) Co., Ltd. Room 701, Bldg. B Far East International Plaza No. 317 Xian Xia Road Shanghai, 200051 Tel: 86-21-6275-5700 Fax: 86-21-6275-5060

China - Shenzhen

Microchip Technology Consulting (Shanghai) Co., Ltd., Shenzhen Liaison Office Rm. 1315, 13/F, Shenzhen Kerry Centre, Renminnan Lu Shenzhen 518001, China Tel: 86-755-2350361 Fax: 86-755-2366086

China - Hong Kong SAR

Microchip Technology Hongkong Ltd. Unit 901-6, Tower 2, Metroplaza 223 Hing Fong Road Kwai Fong, N.T., Hong Kong Tel: 852-2401-1200 Fax: 852-2401-3431

India

Microchip Technology Inc. India Liaison Office Divyasree Chambers 1 Floor, Wing A (A3/A4) No. 11, O'Shaugnessey Road Bangalore, 560 025, India Tel: 91-80-2290061 Fax: 91-80-2290062

Japan

Microchip Technology Japan K.K. Benex S-1 6F 3-18-20, Shinyokohama Kohoku-Ku, Yokohama-shi Kanagawa, 222-0033, Japan Tel: 81-45-471-6166 Fax: 81-45-471-6122 Korea Microchip Technology Korea 168-1, Youngbo Bldg. 3 Floor Samsung-Dong, Kangnam-Ku Seoul, Korea 135-882 Tel: 82-2-554-7200 Fax: 82-2-558-5934 Singapore Microchip Technology Singapore Pte Ltd. 200 Middle Road #07-02 Prime Centre Singapore, 188980 Tel: 65-6334-8870 Fax: 65-6334-8850 Taiwan Microchip Technology Taiwan 11F-3, No. 207 Tung Hua North Road Taipei, 105, Taiwan

Tel: 886-2-2717-7175 Fax: 886-2-2545-0139

EUROPE

Denmark

Microchip Technology Nordic ApS Regus Business Centre Lautrup hoj 1-3 Ballerup DK-2750 Denmark Tel: 45 4420 9895 Fax: 45 4420 9910

France

Microchip Technology SARL Parc d'Activite du Moulin de Massy 43 Rue du Saule Trapu Batiment A - ler Etage 91300 Massy, France Tel: 33-1-69-53-63-20 Fax: 33-1-69-30-90-79 **Germany** Microchip Technology GmbH Gustav-Heinemann Ring 125

Gustav-Heinemann Ring 125 D-81739 Munich, Germany Tel: 49-89-627-144 0 Fax: 49-89-627-144-44 **Italy**

Microchip Technology SRL Centro Direzionale Colleoni Palazzo Taurus 1 V. Le Colleoni 1 20041 Agrate Brianza Milan, Italy Tel: 39-039-65791-1 Fax: 39-039-6899883

United Kingdom

Microchip Ltd. 505 Eskdale Road Winnersh Triangle Wokingham Berkshire, England RG41 5TU Tel: 44 118 921 5869 Fax: 44-118 921-5820

05/01/02