
PGM & PPS Series Pin Grid Array Sockets




FEATURES:

- LIF & SUPERLIF™ Low insertion and withdrawal force contacts
- Non-wicking closed bottom, precision sleeve protects 100% against flux and solder contamination
- Custom design capabilities
- · Available in molded plastic (PGM) and glass epoxy (PPS) insulators
- Recognized under the Component Program of Underwriters Laboratories, Inc. File E111362
- · High temperature insulators allow the sockets to be soldered with vaporphase and infrared reflow soldering process

MATERIAL SPECIFICATIONS:

Insulator	Thermoplastic polyester or glass epoxy, UL rated 94V-0
Sleeve	Machined brass/formed copper
Contact	Beryllium copper
Sleeve Plating	See Table 1
Contact Plating	See Table 1



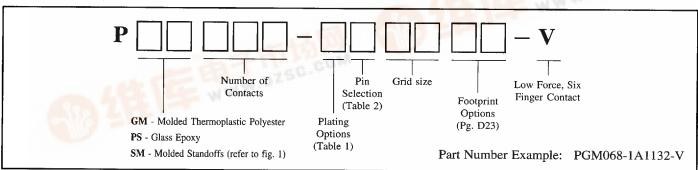
PPS238-7A1916-V

PERFORMANCE SPECIFICATIONS:

MECHANICAL
VibrationPassed MIL-STD-1344, Method 2005.1,
Condition V, D, 11.6 G's (RMS)
Shock
Condition C, 100 G's
Durability
Solderability Passed MIL-STD-202F, Method 208
Insertion Force Above 150 pins - 37 Grams (1.3 oz.) average with
SUPERLIF™ a .018" (0,46) dia. polished steel pin
Insertion Force Below 150 pins - 50 Grams (1.7 oz.) average with
LIF a .018" (0,46) dia. polished steel pin
Withdrawal Force Above 150 pins - 15 Grams (.52 oz.) average with
SUPERLIF™ a .018" (0,46) dia. polished steel pin
Withdrawal ForceBelow 150 pins - 20 Grams (.70 oz.) average with
LIF a .018" (0,46) dia. polished steel pin
ELECTRICAL
Contact Resistance 10 Milliohms
Contact Rating 3 Amps
Capacitance
(contact to contact)
Insulation Resistance 5,000 Megohms min. @ 500 VDC per
MIL-STD-1344, Method 3003.1
Dielectric Withstanding
Voltage
ENTUE ON AFRICAT
ENVIRONMENTAL
HumidityPassed MIL-STD-1344, Method 1002, Type II

Operation Temperature .. Gold inner contact -55°C to +125°C Tin/lead inner contact -55°C to +105°C Thermal Shock Passed MIL-STD-1344, Method 1003.1, Cond. A

HOW TO ORDER





9006410 0002882 45T

Pin Grid Array Sockets PGM & PPS Series

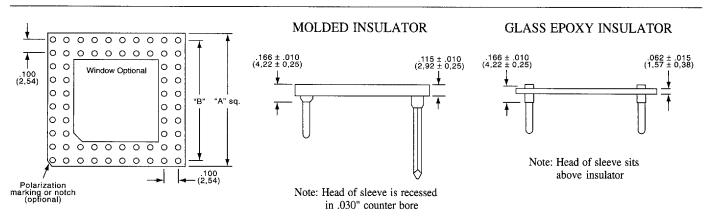


TABLE 1 - PLATING FINISHES

Plating Designation	Sleeve Type	Contact Plating	Sleeve Plating
1 2 3 7	PC Tails	Gold Gold Tin/Lead Low Gold	Tin/Lead Gold Tin/Lead Tin/Lead
4 5 6	Solderless Wrap *	Gold Gold Tin/Lead	Tin/Lead Gold Tin/Lead

^{*} Solderless Wrap available only in molded thermoplastic insulator.

INSULATOR DIMENSIONS

	"	"B"	
Insulator Size	Molded Insulators	Glass Epoxy Insulators	
9 X 9	.90	.950	.800
10 X 10	1.00	1.050	.900
11 X 11	1.10	1.150	1.000
12 X 12	1.20	1.250	1.100
13 X 13	1.30	1.350	1.200
14 X 14	1.40	1.450	1.300
15 X 15	1.50	1.550	1.400
16 X 16	1.60	1.650	1.500
17 X 17	1.70	1.750	1.600
18 X 18	1.80	1.850	1.700
19 X 19	1.90	1.950	1.800
20 X 20	2.00	2.050	1.900
21 X 21	2.10	2.150	2.000
22 X 22	N/A	2.250	2.100
23 X 23	N/A	2.350	2.200
24 X 24	N/A	2.450	2.300
25 X 25	N/A	2.550	2.400

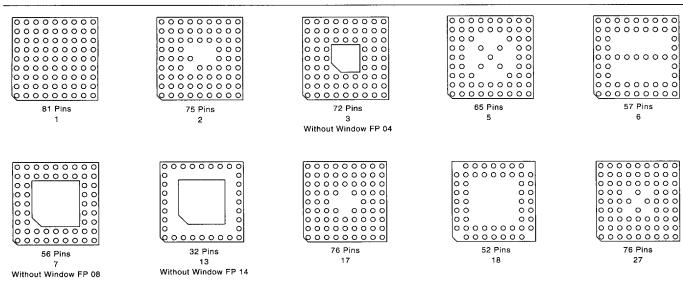
Dimensions listed are nominal

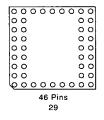
TABLE 2 - SLEEVE TYPES

PC Tails		Solderless Wrap*	
Designation	"X" Dimension	Designation	"X" Dimension
A	.125" (3,17)		
В	.180" (4,57)	D	.510" (12,95)
(4,22±0,25) (1,01) (4,22±0,25) (1,01)		.193 (4,90) (0,64) Sq.	040 (1,01) Max.

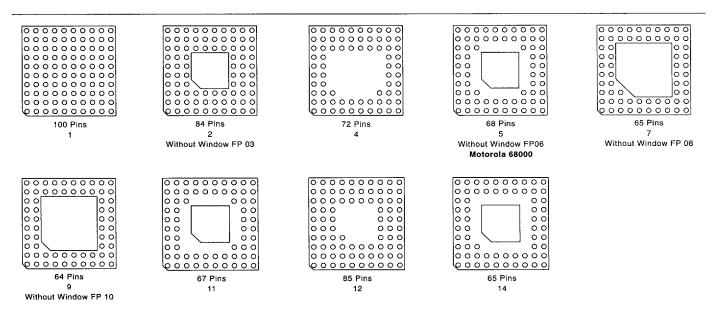
D

 9×9

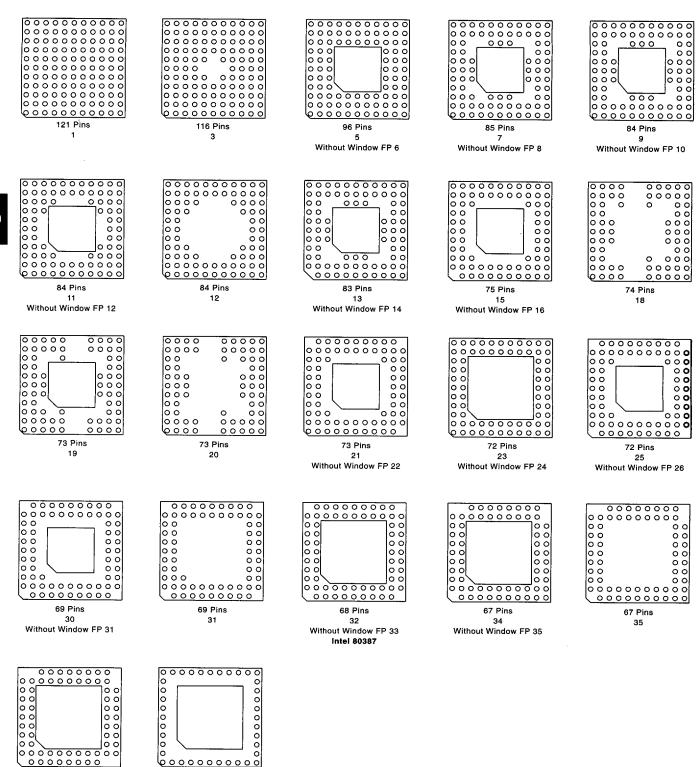




 10×10



PGA Footprints 11 x 11





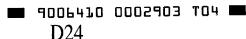
65 Pins

36 Without Window FP 37



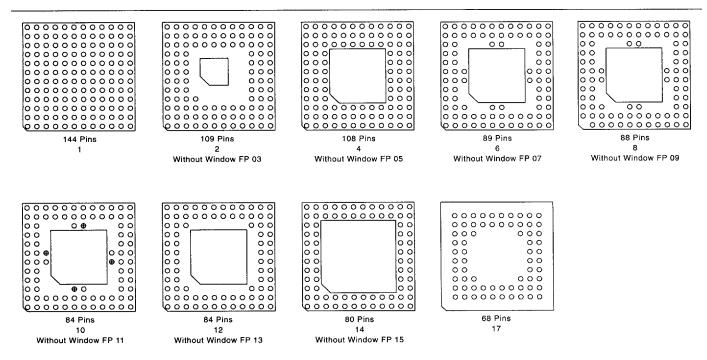
40 Pins

Without Window FP 42



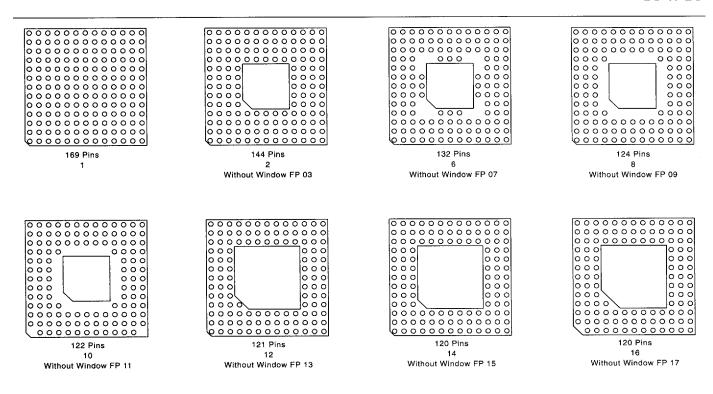
12 x 12 & 13 x 13 PGA Footprints

12×12

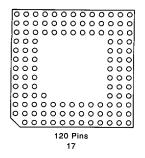


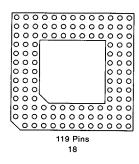
Denotes that the hole will not be loaded with a pin.

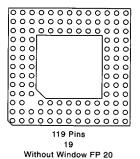
13 x 13

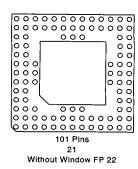


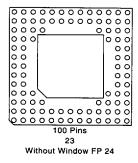
PGA Footprints 13 x 13

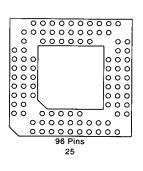


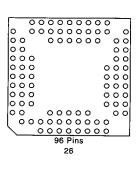


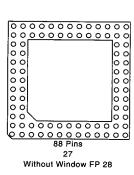


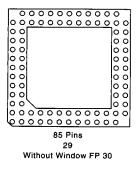


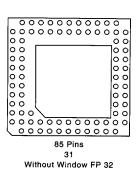


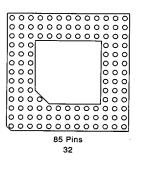


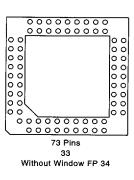


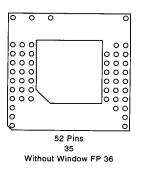


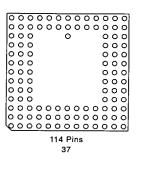


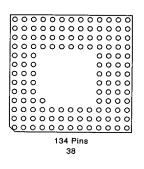


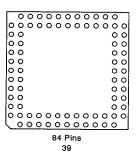















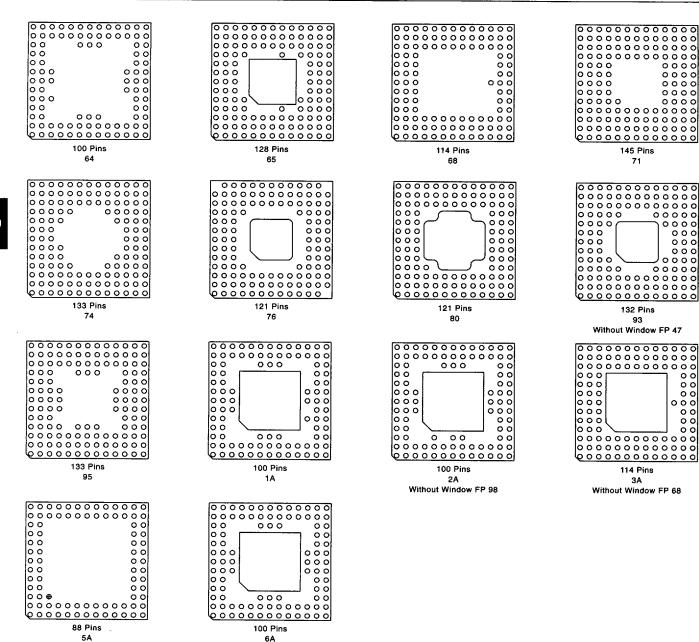
13 x 13 PGA Footprints



D

15F **=**

PGA Footprints 13 x 13



Denotes that the hole will not be loaded with a pin.





0000

0000

0000

000

000

000

00

0000


145 Pins

132 Pins 93 Without Window FP 47

114 Pins

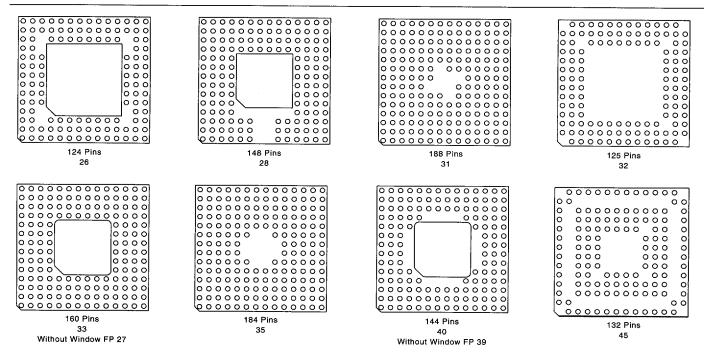
Without Window FP 68

14 x 14 PGA Footprints

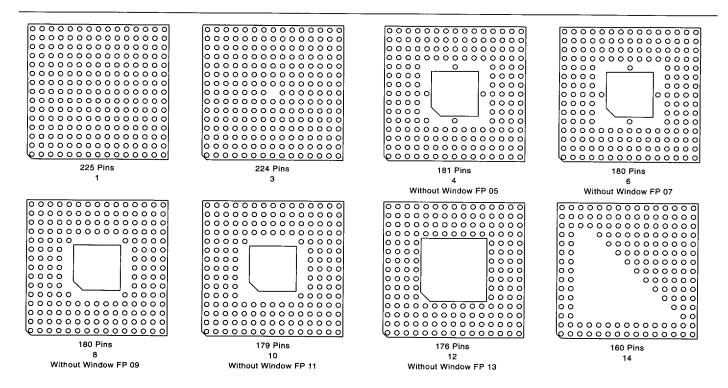


PGA Footprints 14 x 14 & 15 x 15

14×14




15 x 15



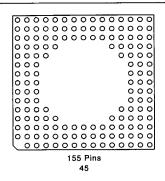


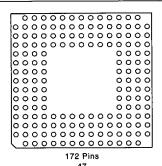
15 x 15 PGA Footprints

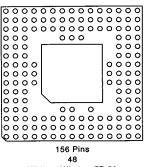


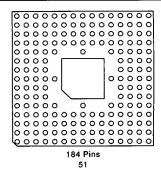
PGA Footprints 15 x 15 & 16 x 16

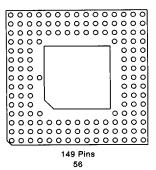
15 x 15

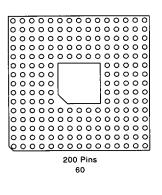


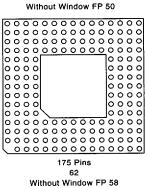







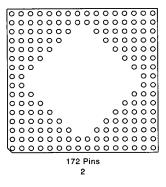


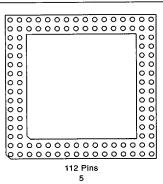


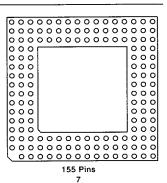


16 x 16








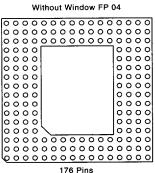


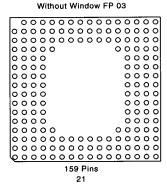
000000000000000 000 000 000 0000 000 000 000

000

000







175 Pins Without Window FP 10

000000000000000

00000000000000

0000 0000 192 Pins

Without Window FP 18

15F

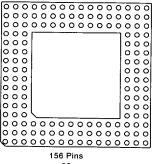
9006410 0002911 080

000

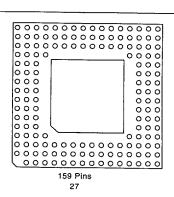
000

16 x 16 & 17 x 17 PGA Footprints

 16×16




22 Without Window FP 24

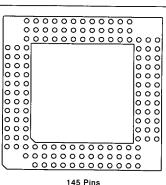


 17×17

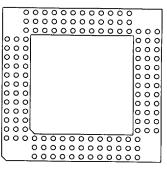
000

000

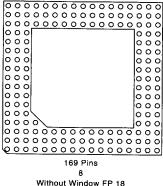




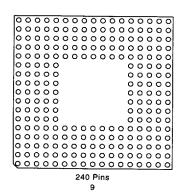
2 Without Window FP 03



144 Pins Without Window FP 05



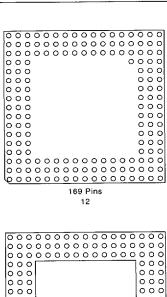
Without Window FP 18 Intel 1486

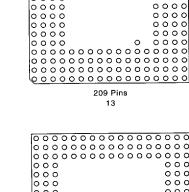


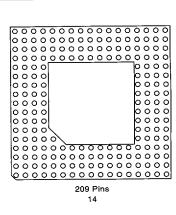
0000000000000000 000 000 000 000 000 168 Pins

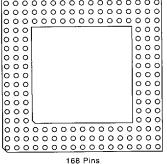
D33

PGA Footprints 17 x 17

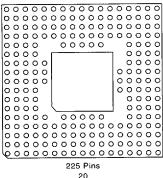


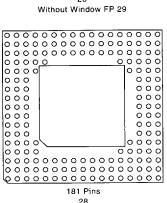


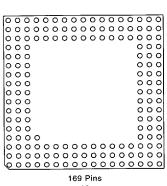




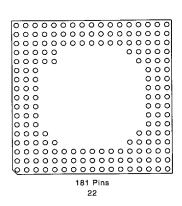


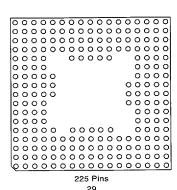







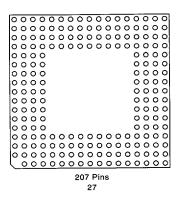
209 Pins

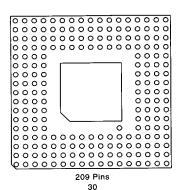




D34

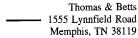




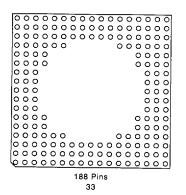


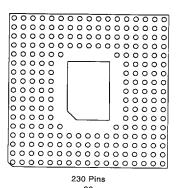
Thomas@Betts

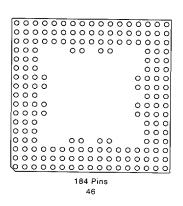
15F **3006410 0002913 953**

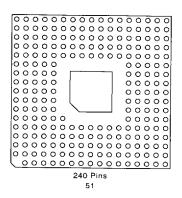


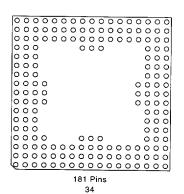
17 X 17 PGA Footprints

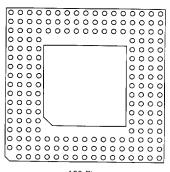




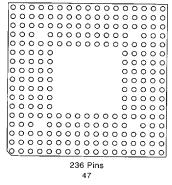


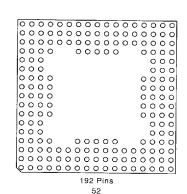


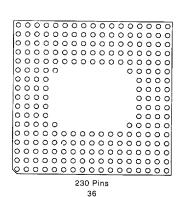


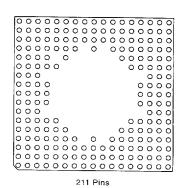


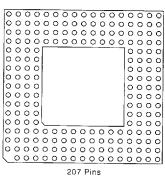
189 Pins 42 Without Window FP 45



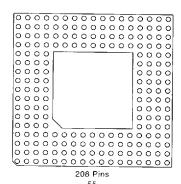






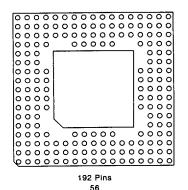


207 Pins 49 Without Window FP 27

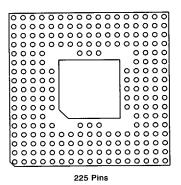


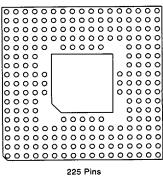
PGA Footprints 17x 17 & 18x 18

17×17

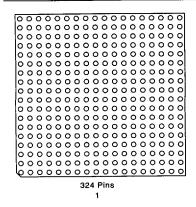


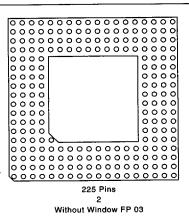
Without Window FP 52

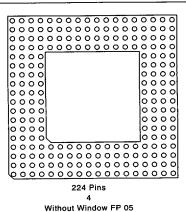


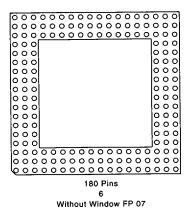


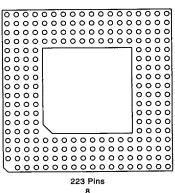
18 x 18

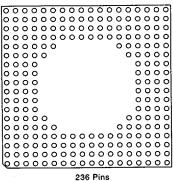






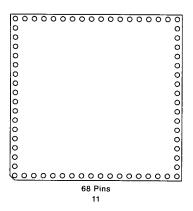


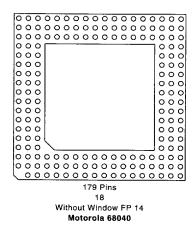


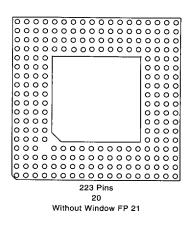


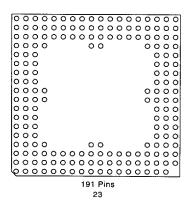
Without Window FP 13

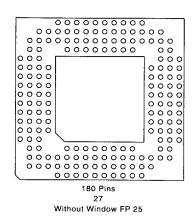
18 x 18 PGA Footprints

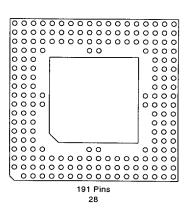


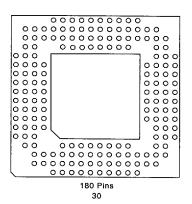


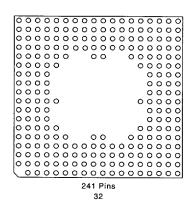


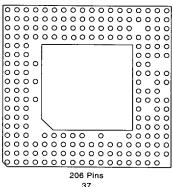






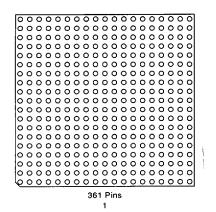


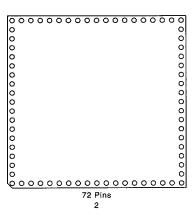


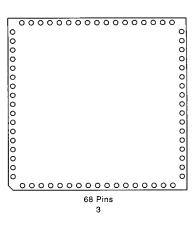



37 Motorola 68060


PGA Footprints 19 x 19

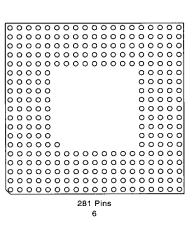


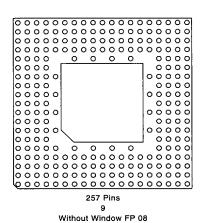


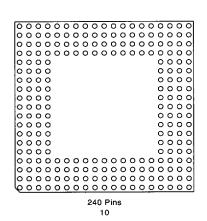


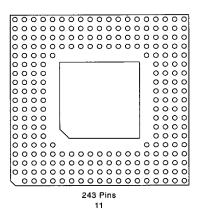








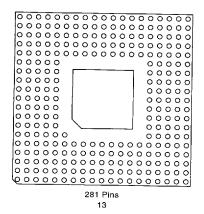


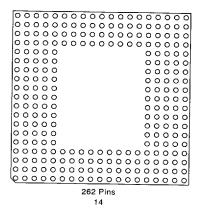


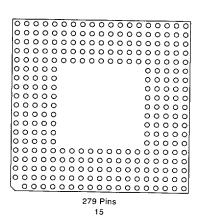
15F 🔳

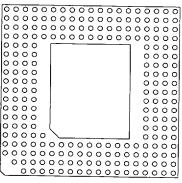
9006410 0002917 579 🖿

19 x 19 PGA Footprints

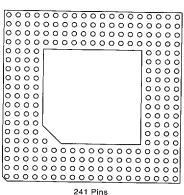









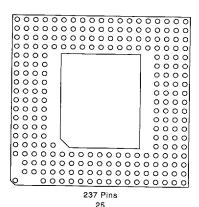
238 Pins 16 Without Window FP 18 Intel P24T



241 Pins 20 Without Window FP 19

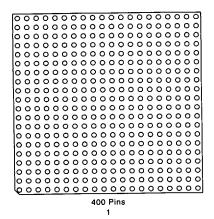


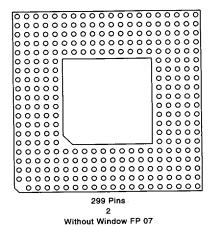
280 Pins

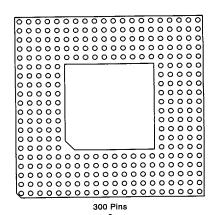


Without Window FP 27
Intel P24CT

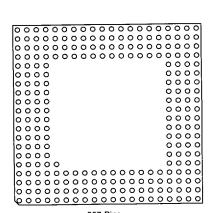
PGA Footprints 20 x 20

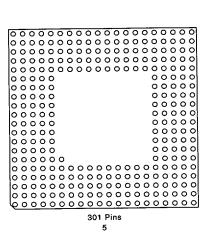


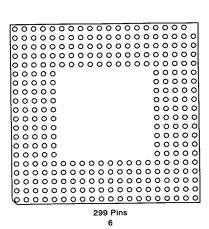





Without Window FP 09

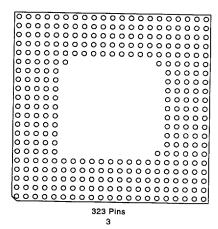


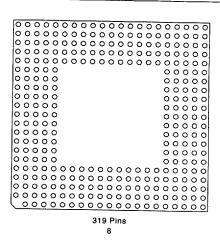


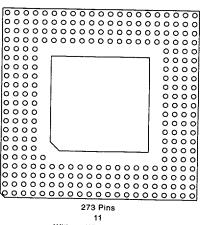


21 x 21 PGA Footprints

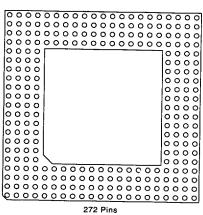




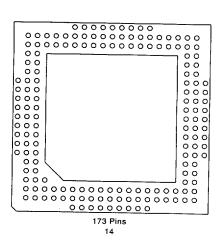








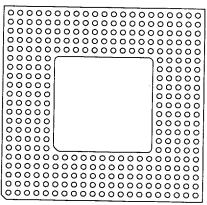


13 Without Window FP 02








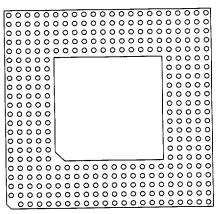


320 Pins 16 Without Window FP 06

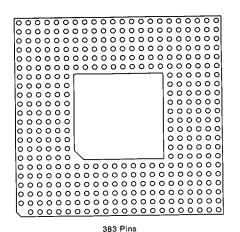
PGA Footprints 22 X 22



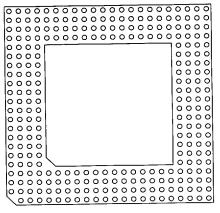
484 Pins



339 Pins 2




Without Window FP 03

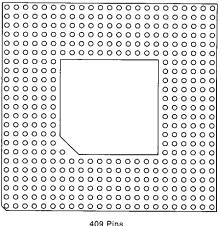


Without Window FP 05

23 x 23 & 24 x 24 PGA Footprints

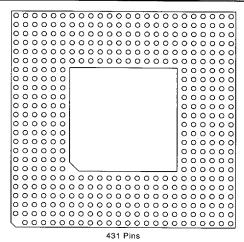
23 x 23






Without Window FP 03

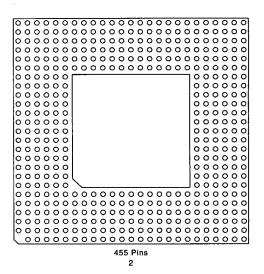
24 x 24

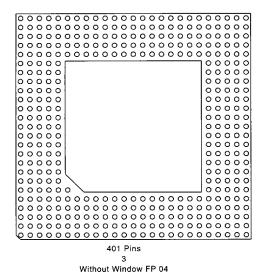


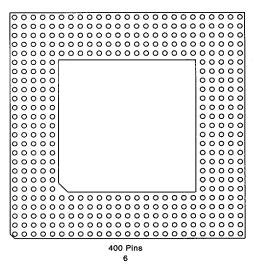
DEC AXP210G4A & AXP21064

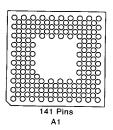
PGA Footprints 25 x 25

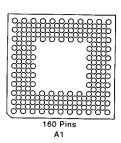




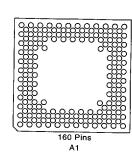




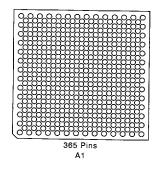


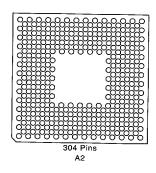


21 x 21



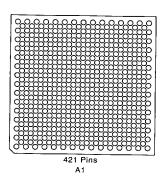
27 x 27

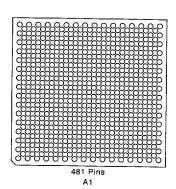




29 x 29

31 x 31



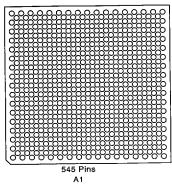


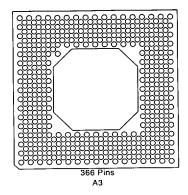
sales office listed on the back cover

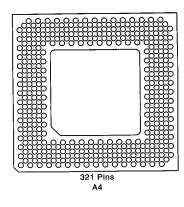
D45

IPGA Footprints 33 x 33 & 35 x 35

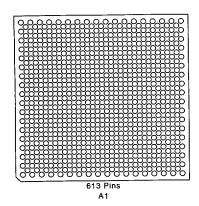
33 x 33

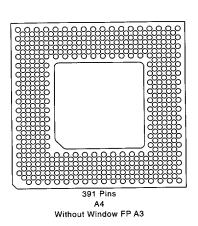


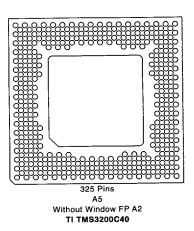


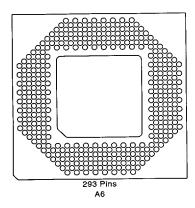


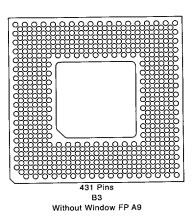
35 x 35



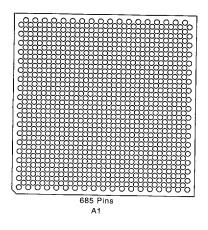


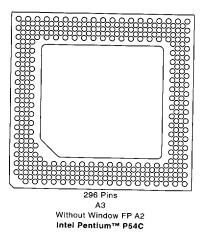


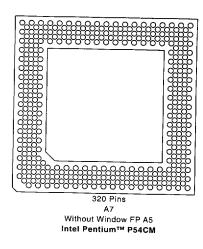


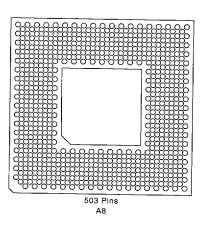


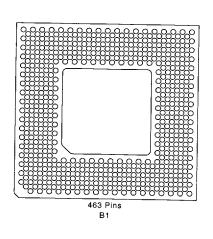
37 x 37 IPGA Footprints

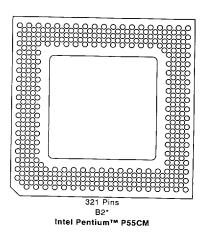


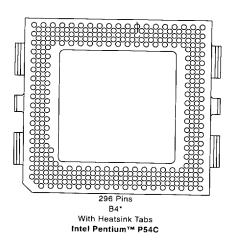


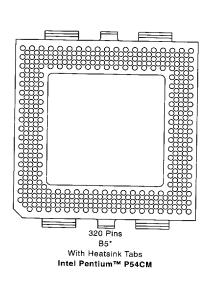


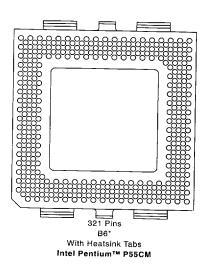








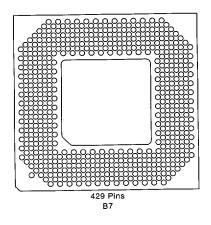


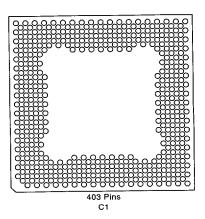


* Available in PIM Series - Molded Insulators

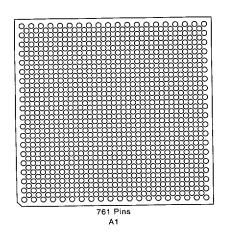
IPGA Footprints 37 x 37 & 39 x 39

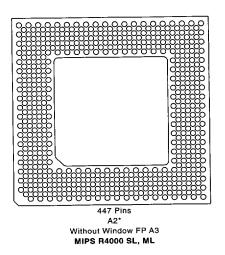
37 x 37





39 x 39

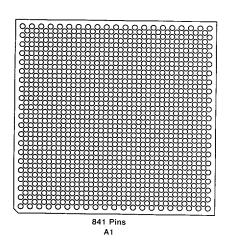


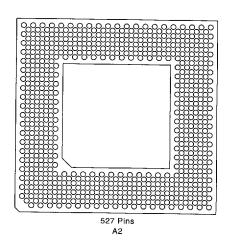


* Available in PIM Series- Molded Insulators

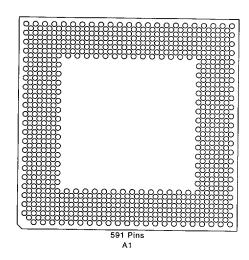
41 x 41 & 45 x 45 IPGA Footprints

41 x 41





45 x 45



sales office listed on the back cover

Consult your Thomas & Betts