

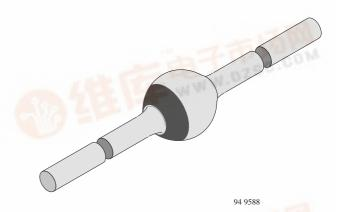


Vishay Telefunken

Fast Silicon Mesa Rectifiers

Features

- Glass passivated junction
- Hermetically sealed package
- Soft recovery characteristics
- Low reverse current
- Low forward voltage drop
- High pulse current capability



Applications

Fast rectifiers in S.M.P.S

Absolute Maximum Ratings

 $T_i = 25^{\circ}C$

Parameter	Test Conditions	Type	Symbol	Value	Unit
Reverse voltage		1N5417	V _R	200	V
=Repetitive peak reverse voltage		1N5418	=V _{RRM}	400	V
Peak forward surge current	t _p =10ms, single half sine wave		I _{FSM}	100	Α
Average forward current	T _{amb} =45°C		I _{FAV}	3	Α
Junction and storage temperature range	_ (6)	Œ	T _j =T _{stg}	<i>−</i> 65+175	°C

Maximum Thermal Resistance

 $T_i = 25^{\circ}C$

Parameter	Test Conditions	Symbol	Value	Unit
Junction ambient	I=10mm, T _L =constant	R_{thJA}	25	K/W
	on PC board with spacing 37.5mm	R_{thJA}	70	K/W

Electrical Characteristics

 $T_j = 25^{\circ}C$

Parameter	Test Conditions	Type	Symbol	Min	Тур	Max	Unit
Forward voltage	I _F =3A		V _F			1.1	V
	I _F =9A		V_{F}			1.5	V
Reverse current	$V_R = V_{RRM}$		I _R			1	μΑ
10- 7 P	V _R =V _{RRM} , T _i =100°C		I _R			20	μΑ
Reverse recovery time	I _F =0.5A, I _R =1A, i _R =0.25A		t _{rr}		75	100	ns

1N5417.1N5418

Vishay Telefunken



Characteristics $(T_j = 25^{\circ}C \text{ unless otherwise specified})$

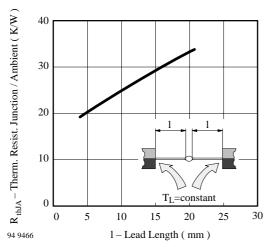


Figure 1. Max. Thermal Resistance vs. Lead Length

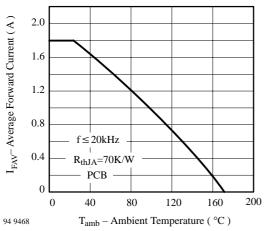


Figure 2. Max. Average Forward Current vs.
Ambient Temperature

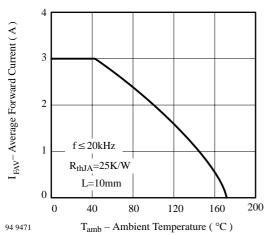


Figure 3. Max. Average Forward Current vs. Ambient Temperature

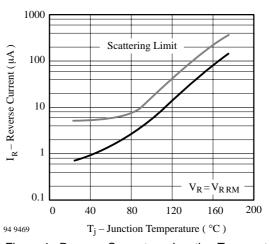


Figure 4. Reverse Current vs. Junction Temperature

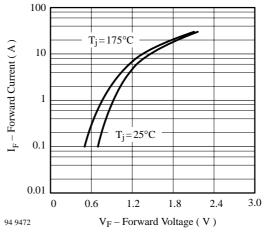


Figure 5. Max. Forward Current vs. Forward Voltage



Vishay Telefunken

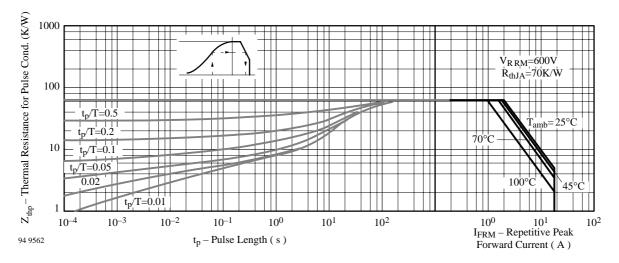
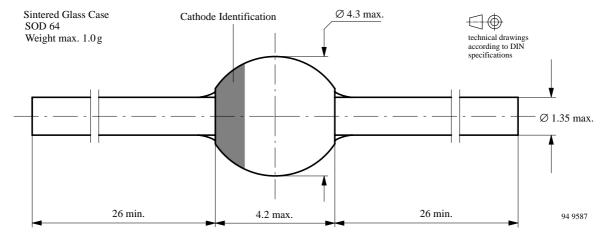


Figure 6. Thermal Response

Dimensions in mm



1N5417.1N5418

Vishay Telefunken



Ozone Depleting Substances Policy Statement

It is the policy of Vishay Semiconductor GmbH to

- 1. Meet all present and future national and international statutory requirements.
- 2. Regularly and continuously improve the performance of our products, processes, distribution and operating systems
 - with respect to their impact on the health and safety of our employees and the public, as well as their impact on the environment.

It is particular concern to control or eliminate releases of those substances into the atmosphere which are known as ozone depleting substances (ODSs).

The Montreal Protocol (1987) and its London Amendments (1990) intend to severely restrict the use of ODSs and forbid their use within the next ten years. Various national and international initiatives are pressing for an earlier ban on these substances.

Vishay Semiconductor GmbH has been able to use its policy of continuous improvements to eliminate the use of ODSs listed in the following documents.

- 1. Annex A, B and list of transitional substances of the Montreal Protocol and the London Amendments respectively
- 2. Class I and II ozone depleting substances in the Clean Air Act Amendments of 1990 by the Environmental Protection Agency (EPA) in the USA
- 3. Council Decision 88/540/EEC and 91/690/EEC Annex A, B and C (transitional substances) respectively.

Vishay Semiconductor GmbH can certify that our semiconductors are not manufactured with ozone depleting substances and do not contain such substances.

We reserve the right to make changes to improve technical design and may do so without further notice. Parameters can vary in different applications. All operating parameters must be validated for each customer application by the customer. Should the buyer use Vishay-Telefunken products for any unintended or unauthorized application, the buyer shall indemnify Vishay-Telefunken against all claims, costs, damages, and expenses, arising out of, directly or indirectly, any claim of personal damage, injury or death associated with such unintended or unauthorized use.

Vishay Semiconductor GmbH, P.O.B. 3535, D-74025 Heilbronn, Germany Telephone: 49 (0)7131 67 2831, Fax number: 49 (0)7131 67 2423