

Data Sheet K 9352 M





SAW Components	K 9352 M
IF Filter for Audio Applications	38,00 MHz

Data Sheet

Standard

- B/G
- D/K
- M/N

Features

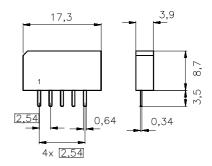
■ TV IF audio filter with pass band for sound carriers between 31,50 MHz and 33,50 MHz

Terminals

■ Tinned CuFe alloy

Plastic package SIP5K

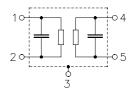




Dimensions in mm, approx. weight 1,0 g

Pin configuration

- 1 Input
- 2 Input ground
- 3 Chip carrier ground
- 4 Output
- 5 Output



Туре	Ordering code	Marking and package according to	Packing according to		
K 9352 M	B39380-K9352-M100	C61157-A1-A15	F61074-V8067-Z000		

Maximum ratings

Operable temperature range	T_{A}	-25/+65	°C	
Storage temperature range	$T_{\rm stg}$	-40/+85	°C	
DC voltage	V_{DC}	12	V	between any terminals
AC voltage	$V_{\sf pp}$	10	V	between any terminals



K 9352 M

IF Filter for Audio Applications

38,00 MHz

Data Sheet

Characteristics

 $\begin{array}{ll} \mbox{Reference temperature:} & T_{\mbox{A}} & = 25 \ ^{\circ}\mbox{C} \\ \mbox{Terminating source impedance:} & Z_{\mbox{S}} & = 50 \ \Omega \\ \mbox{Terminating load impedance:} & Z_{\mbox{L}} & = 2 \ \mbox{k}\Omega \ || \ 3 \ \mbox{pF} \\ \end{array}$

				min.	typ.	max.	
Insertion attenuation		α					
Reference level for the	31,50	MHz		11,8	13,3	14,8	dB
following data							
Relative attenuation		α	rel				
Sound carrier	32,50	MHz		-1,1	-0,1	0,9	dB
	33,50	MHz		-0,8	0,2	1,2	dB
Picture carrier	38,00	MHz		44,0	52,0	_	dB
Adjacent picture carrier	30,00	MHz		42,0	54,0	_	dB
Adjacent sound carrier	39,50	MHz		42,0	52,0	_	dB
	40,00	MHz		40,0	47,0	_	dB
	40,50	MHz		44,0	56,0	_	dB
Lower sidelobe	25,00 30,00	MHz		37,0	43,0	_	dB
Upper sidelobe	38,00 45,00	MHz		39,0	46,0	_	dB
Impedance at 31,50 MI	Hz						
Input:	$Z_{\text{IN}} = R_{\text{IN}} C$	IN			1,7 11,0	_	kΩ pF
Output	$: Z_{OUT} = R_{OUT} \parallel C$	OUT		_	2,1 5,3	_	$k\Omega \parallel pF$
Temperature coefficient of frequency		Т	C _f	_	-72	_	ppm/K



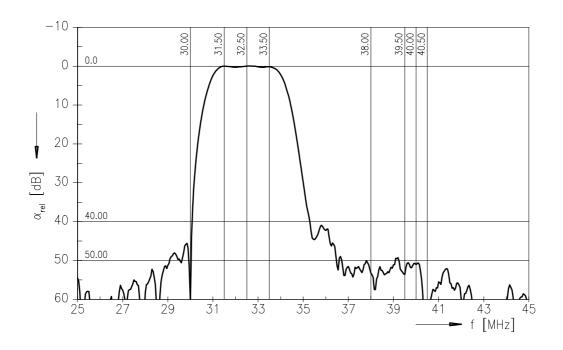
K 9352 M

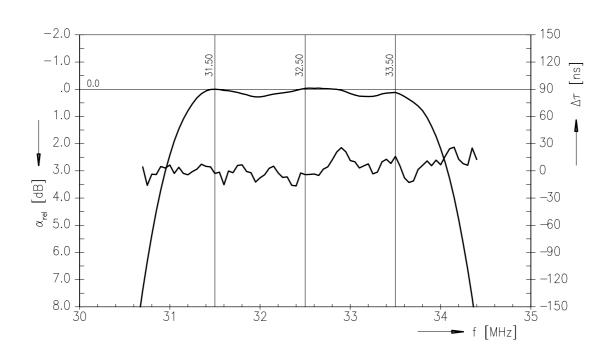
IF Filter for Audio Applications

38,00 MHz

Data Sheet

Frequency response







IF Filter for Audio Applications

38,00 MHz

Data Sheet

Published by EPCOS AG Surface Acoustic Wave Components Division, SAW CE MM PD P.O. Box 80 17 09, D-81617 München

© EPCOS AG 2001. All Rights Reserved.

As far as patents or other rights of third parties are concerned, liability is only assumed for components per se, not for applications, processes and circuits implemented within components or assemblies.

The information describes the type of component and shall not be considered as assured characteristics.

Terms of delivery and rights to change design reserved.

For questions on technology, prices and delivery please contact the sales offices of EPCOS AG or the international representatives.

Due to technical requirements components may contain dangerous substances. For information on the type in question please also contact one of our sales offices.