Ordering number: EN2821A



DCF015

Silicon Epitaxial Planar Type (Anode Common)

High-Speed Switching Diode

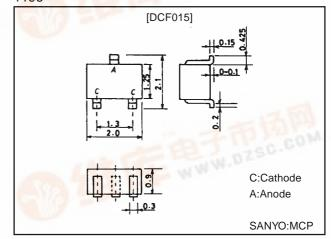
Features

- · Very small-sized package permitting DCF015-applied sets to be made small and slim.
- · Fast switching speed.
- · Twin type, anode common.

Package Dimensions

unit:mm

1196



Specifications

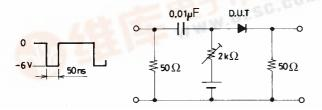
Absolute Maximum Ratings at Ta = 25°C

Parameter	Symbol	Conditions	Ratings	Unit
Peak Reverse Voltage	V _{RM}		75	V
Reverse Voltage	VR		50	V
Surge Current	I _{FSM}	1μs	4	Α
Average Rectified Current	Io	Unit rating	100	mA
		Total rating	150	mA
Peak Forward Current	I _{FM}	Unit rating	300	mA
		total rating	450	mA
Junction Temperature	Tj		150	°C
Storage Temperature	Tstg	Agra-	-55 to +150	°C

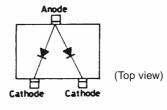
Electrical Characteristics at Ta = 25°C

Parameter	Symbol	Conditions	Ratings			Unit
Falametel			min	typ	max	Offic
Forward Voltage	V _{F1}	I _F =10mA		0.72	1.0	V
		I _F =50mA		0.82	1.0	V
		I _F =100mA	241	0.88	1.2	V
Reverse Current	I _R	V _R =50V		MI.D.	100	nA
Interterminal Capacitance	С	V _R =0V, f=1MHz		4.5	9	pF
Reverse Recovery Time	trr	I _F =10mA, V _R =6V, R _L =50Ω, I _{rr} =0.1Irp			8	ns

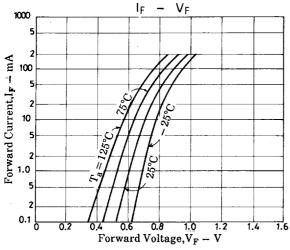
Reverse Recovery Time Test Circuit

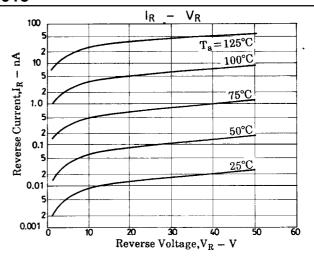


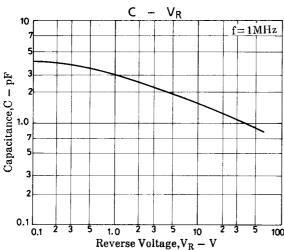
Electrical Connection



DCF015







- No products described or contained herein are intended for use in surgical implants, life-support systems, aerospace equipment, nuclear power control systems, vehicles, disaster/crime-prevention equipment and the like, the failure of which may directly or indirectly cause injury, death or property loss.
- Anyone purchasing any products described or contained herein for an above-mentioned use shall:
 - ① Accept full responsibility and indemnify and defend SANYO ELECTRIC CO., LTD., its affiliates, subsidiaries and distributors and all their officers and employees, jointly and severally, against any and all claims and litigation and all damages, cost and expenses associated with such use:
 - ② Not impose any responsibilty for any fault or negligence which may be cited in any such claim or litigation on SANYO ELECTRIC CO., LTD., its affiliates, subsidiaries and distributors or any of their officers and employees jointly or severally.
- Information (including circuit diagrams and circuit parameters) herein is for example only; it is not guaranteed for volume production. SANYO believes information herein is accurate and reliable, but no guarantees are made or implied regarding its use or any infringements of intellectual property rights or other rights of third parties.

This catalog provides information as of May, 1998. Specifications and information herein are subject to change without notice.