
# 5mm Pitch Miniature Potting Connector for Secondary Power Supply

### **DF5 Series**



### **■**Features

#### 1. Potting Product

This connector is capable of potting 9mm maximum, and 22.5mm mounting height is a low profile. (Figure 1).

#### 2. Prevent Mis-insertion

When the socket and pin header are mated, this connector is equipped with a mechanism to prevent reverse insertion or dissimilar contact insertion.

#### 3. Means to Prevent Solder Cracks

The pin header employs glass enforced resin, and takes countermeasures to prevent solder cracks due to heat shrinkage.

#### 4. Prevent Reverse Insertion in Printed Board

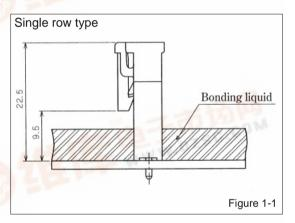
Boss is added to the pin header, and prevents reverse insertion in the printed board.

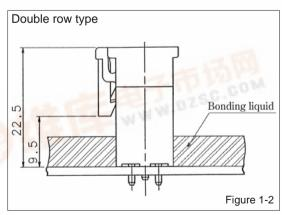
#### 5. Full Lock Mechanism

The outer lock system employs full lock mechanism.

#### 6. Current Capacity of 8A

Power can be supplied at 8 A maximum. Specification will change according to applicable cable, number of contacts, number of rows. For further information, refer to product specifications as listed on next page.





### ■Applications

f.dzsc.com

Business machines, industrial equipment, consumer appliances (hot water supply, washing machines, refrigerator)

### **■**Product Specifications

		No. of rows	No. of contacts	AWG#18	AWG#20	AWG#22		
		Single row	2 to 10	8A	6A	5A	Operating Temperature Range	–35 to +85°C(Note 1)
			4	8A	6A	5A	Operating Moisture Range	20 to 80%
			6	8A	6A	5A		
Rating	Current rating		8	7A	6A	5A		
		Double row	10	7A	6A	5A		
			12	7A	6A	4A	Storage Temperature Range	–10 to +60°C(Note 2)
			14	7A	5A	4A	Storage Humidity Range	40 to 70%(Note 2)
			16	7A	5A	4A		
	Voltage rating			500V AC				

Item	Specification	Condition	
1. Insulation Resistance	1000M ohms min.	500V DC	
2. Withstanding voltage	No flashover or insulation breakdown.	1500V AC/1 minute	
3. Contact Resistance	30m ohms max.	100mA	
4. Single Insertior/	0.3N (30gt) min., 4.5N (450gt) max.	Measured with 1.14±0.002mm steel pin	
Extraction Force	0.514 (50gt) 111111., 4.514 (450gt) 111ax.		
5. Vibration	No electrical discontinuity of $10\mu s$ or more	Frequency: 10 to 55 Hz, single amplitude of 0.75 mm, 2 hours in each of the 3 directions.	
6. Humidity (Steady state)	Contact resistance: 30m ohms max., Insulation resistance: 500M ohms min.	96 hours at temperature of 40°C and humidity of 90% to 95%	
7. Temperature Cycle	No damage, cracks, or parts looseness.	( $-55$ °C: 30 minutes $\rightarrow$ 15 to 35°C: 10 minutes $\rightarrow$ 85°C: 30 minutes $\rightarrow$ 5 to 35°C: 10 minutes ) 5 cycles	
8. Durability (Mating/un-mating)	Contact resistance: 30m ohms max.	30 cycles	
9.Resistance to	No deformation of	Flow: 260℃ for 10 seconds	
Soldering heat	components affecting performance.	Manual soldering: 300°C for 3 seconds	

Note 1: Includes temperature rise caused by current flow.

Note 2: The term "storage" refers to products stored for long period of time prior to mounting and use. Operating Temperature Range and Humidity range covers non conducting condition of installed connectors in storage, shipment or during transportation.

### **■**Material

Product	Part	Material	Finish	Remarks
Crimping Socket	Insulator	Polyamide	White	UL94V-0
Crimping Contact for Socket	Contact	Phosphor bronze	Tin plated	
Pin header	Insulator	Polyamide	Beige	UL94V-0
Fill fleadel	Contact	Brass	Tin plated	

Note: Hirose's tin plating process takes measures against whisker.

### **■**Ordering Information

●Connector

$$\frac{\mathsf{DF5A}}{\mathbf{0}} \quad - \ \frac{*}{2} \ \frac{\mathsf{S}}{3} \ - \ \frac{\mathsf{5}}{2} \ \frac{\mathsf{C}}{3}$$


0	Series Name: DF 5A		4	Contact Pitch: 5mm
2	Number of co	ontacts: Single row: 2 to 10	6	Contact type
	Double row: 4 to 10			C : Crimping Socket
6	Connector type			DSA: Straight pin header
	S	: Single row socket		
	DS	: Double row socket		
	Р	: Single row header		
	DP	: Double row header		

●Contact

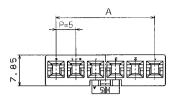
$$DF5A - \frac{1822}{9} \frac{SCF}{9}$$

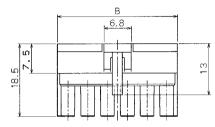
Applic	able cable type	6	packaging type
None:	UL 1007		SCF: Socket contact, reel packaging
A: UL	1015		SC : Socket contact, bag packaging
2 Applic	able cable size		
1822:	AWG#18~#22		

## **■**Single Row Socket

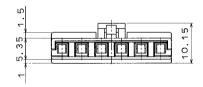


Product No	CL No.	Number of Contacts	Α	В
DF5A- 2S-5C	676-0007-8	2	5.0	10.5
DF5A- 3S-5C	676-0008-0	3	10.0	15.5
DF5A- 4S-5C	676-0009-3	4	15.0	20.5
DF5A- 5S-5C	676-0010-2	5	20.0	25.5
DF5A- 6S-5C	676-0011-5	6	25.0	30.5
DF5A- 7S-5C	676-0012-8	7	30.0	35.5
DF5A- 8S-5C	676-0013-0	8	35.0	40.5
DF5A- 9S-5C	676-0014-3	9	40.0	45.5
DF5A-10S-5C	676-0015-6	10	45.0	50.5







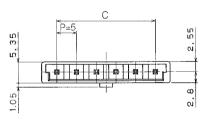


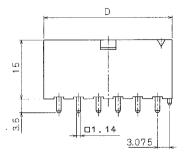
Note: A packaging quantity is delivered by the bag unit (100 pcs.).

## **■**Single Row Pin Header

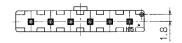


Part Number	CL No.	Number of Contacts	С	D
DF5A- 2P-5DSA	676-0016-9	2	5.0	12.5
DF5A- 3P-5DSA	676-0017-1	3	10.0	17.5
DF5A- 4P-5DSA	676-0018-4	4	15.0	22.5
DF5A- 5P-5DSA	676-0019-7	5	20.0	27.5
DF5A- 6P-5DSA	676-0020-6	6	25.0	32.5
DF5A- 7P-5DSA	676-0021-9	7	30.0	37.5
DF5A- 8P-5DSA	676-0022-1	8	35.0	42.5
DF5A- 9P-5DSA	676-0023-4	9	40.0	47.5
DF5A-10P-5DSA	676-0024-7	10	45.0	52.5








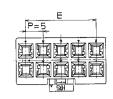


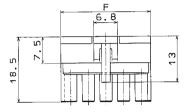
Note: A packaging quantity is delivered by the bag unit (100 pcs.).

### **■**Double Row Socket



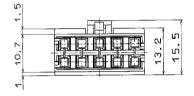








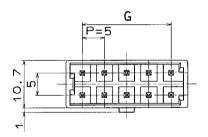
Part Number	CL No.	Number of Contacts	Е	F
DF5A- 4DS-5C	676-0025-0	4	5.0	10.5
DF5A- 6DS-5C	676-0026-2	6	10.0	15.5
DF5A- 8DS-5C	676-0027-5	8	15.0	20.5
DF5A-10DS-5C	676-0028-8	10	20.0	25.5
DF5A-12DS-5C	676-0036-6	12	25.0	30.5
DF5A-14DS-5C	676-0037-9	14	30.0	35.5
DF5A-16DS-5C	676-0038-1	16	35.0	40.5

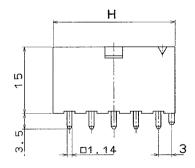


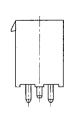
Note: A packaging quantity is delivered by the bag unit (100 pcs.).

### **■**Double Row Pin Header

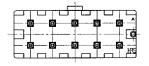






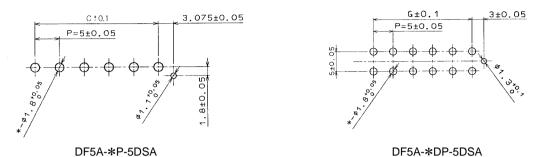


Part Number	CL No.	Number of Contacts	G	Н
DF5A- 4DP-5DSA	676-0029-0	4	5.0	12.5
DF5A- 6DP-5DSA	676-0030-0	6	10.0	17.5
DF5A- 8DP-5DSA	676-0031-2	8	15.0	22.5
DF5A-10DP-5DSA	676-0032-5	10	20.0	27.5
DF5A-12DP-5DSA	676-0033-8	12	25.0	32.5
DF5A-14DP-5DSA	676-0034-0	14	30.0	37.5
DF5A-16DP-5DSA	676-0035-3	16	35.0	42.5



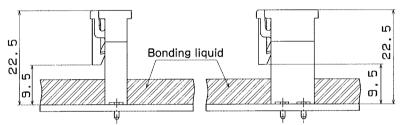
Note: A packaging quantity is delivered by the bag unit (100 pcs.).

## **●**PCB mounting pattern (Board thickness = 1.6±0.1)

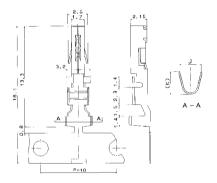


Note 1. For C and G sizes, please refer to pages where individual product patterns are shown.

### **●**Application Pattern



### **■**Socket Crimping Contact



Part Number	HRS. No.		Applicable Cable			Packaging	Quantity		К
Fait Number	TING. NO.	UL style	Jacket dia.	AWG size	Contact construction	Туре	Qualitity	J	, A
DF5-1822SCF(51)	676-0001-1-51	1007	1.5 to 2.2	AWG#18	43 cores/0.16mm	Reel	5,000	2.8	3
DF5-1822SC(51)	676-0002-4-51	1007	1.5 10 2.2	AWG#10		Bag	100	2.0	3
DF5A-1822SCF(51)	676-0003-7-51	1015	2.2 to 3.2	AWG#20		Reel	5,000	20	1
DF5A-1822SC(51)	676-0004-0-51	1015	2.2 10 3.2	AVVG#22	17 cores/0.16mm	Bag	100	3.8	4

Note 1. The applicable cable conductor is a tin plated and annealed copper wire.

Note 2. If other cables are used instead of the applicable cable, contact the HRS Sales Department.

## **●**Applicable Crimping Tools

Туре	Item	Part Number	CL No.	Applicable Contact
	Press unit	CM-105	901-0005-4	
Automatic Applicator	AP105-DF5-1822S	901-4542-5	DF5-1822SCF(51)	
	Арріїсатої	AP105-DF5A-1822S	901-4546-6	DF5A-1822SCF(51)
Manual	Manual crimping tool	DF5-1822/CR-HT	550-0264-0	DF5-1822SC(51)
Iviariuai		DF5A-1822/CR-HT	550-0265-2	DF5A-1822SC(51)
_	Extraction tool	RP13-PC-TP	150-0021-5	DF5/DF5A-1822SCF(51)

Note: If any trouble has been caused due to other tools, which are not designated by Hirose, Hirose won't guarantees any product.

## **●**Precautions

1. Recommended soldering	Flow: 250℃ for 5 seconds
condition	Manual soldering: 290℃ for 3 seconds
2. Cleaning condition	Refer to the "Nylon Connector Use Hand book"
3. Connecting condition	Refer to the "Nylon Connector Use Hand book"
4. Cautions	■The color phase of this product may be slightly differ from that of the formed product according to the
	manufacturing lot, and consequent storage condition, however, the difference affects no performance.