

Farnell Order Code: 1641016

FOX MODEL: FXO-HC736R-66.666 FOX Part Number: 768-66.666-35

HCMOS, CERAMIC, SMD, OSCILLATOR

A. Specifications

A. Specifications				
Parameters				
Frequency	66.666 MHz			
Frequency Stability 1	±25 PPM			
Temperature Range				
Operating (T _{OPR})	-40°C ~ +85°C			
Storage (T _{STG})	-55°C ~ +125°C			
Supply Voltage (V _{DD})	3.3V ± 5%			
Input Current (I _{DD})	47 mA Max			
Output Voltage (VoL)	10% V _{DD} Max			
(V _{OH})	90% V _{DD} Min			
Output Symmetry (50% V _{p-p} Level)	45% ~ 55%			
Rise Time (10% ~ 90% V _{p-p}) (TR)	3 nS Max			
Fall Time (90% ~ 10% V _{p-p}) (TF)	3 nS Max			
Output Load (HCMOS)	15 pF Max			
Startup Time (T _S)	10 ms Max			
Output Enable / Disable Time 2	100 nS Max			
Phase Jitter (12kHz ~ 20MHz)	< 1.1 pS Typ.			
Maximum Soldering Temp / Time	260°C / 10 Seconds			
Moisture Sensitivity Level (MSL)	1			
Termination Finish	Au			

 $^{^{\}rm 1}$ Inclusive of 25°C tolerance, operating temperature range, input voltage change, load change, aging, shock, and vibration.

²An internal pullup resistor from pin 1 to pin 4 allows active output if pin 1 is left open.

ENABLE/DISABLE FUNCTION ²				
Pin 1	OUTPUT (Pin 3)			
OPEN ²	ACTIVE			
'1' Level VIH ≥ 70%V _{DD}	ACTIVE			
'0' Level VIL ≤ 30%V _{DD}	High Z			

NOTE: A $0.01\mu F$ bypass capacitor should be placed between V_{DD} (Pin4) and GND (Pin 2) to minimize power supply line noise.

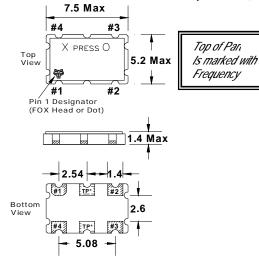
RoHS Compliance Status: Compliant

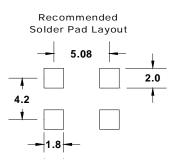


Drawing is for reference to critical specifications defined by size measurements.

Certain non-critical visual attributes, such as side castellations, reference pin shape, etc. may vary

B. Mechanical / Dimensions (millimeters):






Note: XPRESSO HCMOS XOs are designed to fit or industry standard, 4 pad, layouts.

Pin Connections #1) E/D #3 Output #2 GND #4 VDD *TP are test points and are NC

Recommended Circuit



NOTE: The above specifications, having been carefully prepared and checked, is believed to be accurate at the time of publication; however, no responsibility is assumed by Fox Electronics for inaccuracies

Reference / Comments	Title / Description: Product Specifications				
	Drawing Number: DWG-4549-33 Rev: 1			Size: A	
			Cage: 61429		
			N	Date: 08/25/2008	