VI-RAMTM

Ripple Attenuator Modules

Features

- Reduces Output Ripple to <3 mV pp
- Compatible with any VI-200/VI-J00based Product: 5 to 50Vdc Output
- Full Attenuation Up to 20A
- No Adjustments Required
- 93-99% Efficiency
- Converter Sense, Trim, Overvoltage and Overcurrent Retained
- Size: 2.28" x 2.4" x 0.5" (57,9 x 61,0 x 12,7)
- CE Marked

Product Highlights

Ripple attenuator modules may be connected to VI-200 or VI-J00 converters, FlatPACs, MegaPACs, MasterModules or MegaModules, with output voltages from 5 to 50V, to limit output noise to less than 3mV peak-to-peak at loads up to 20A. Combining active and passive filtering, the VI-RAM attenuates both low frequency input power source fundamental and harmonics, and high frequency switching components in the frequency range of DC to 20 MHz, while exhibiting efficiencies of 93-99%. No adjustments are required, and remote sense and output voltage trim features are retained.

A member of Vicor's high-power density, high performance, component-level power building blocks, the VI-RAM offers the power systems architect a single, flexible, component-level solution to almost any "clean power" problem. At the same time, the VI-RAM eliminates the space, efficiency, and weight penalties associated with linear power sources, and the stability, efficiency, and adjustment penalties associated with external "add on" filters for conventional switchers.

VI-RAM Specifications

(typical at $T_{BP} = 25^{\circ}C$, nominal line, 75% load unless otherwise specified)

24小时加急出货

Parameter	Min.	Тур.	Max.	Remarks
Output Noise & Ripple VI-200			3 mV pp	From 10% of full rated
VI-J00			10 mV pp	output current of the source converter to full load
Input Voltage Range	5 Vdc	1	50 Vdc	
Output Voltage Deviation		0.5%		From the output voltage of the VI-200 source to which the VI-RAM will be connected
Full Load Current			10Amps 20Amps	E1, C1, I1 or M1 E2, C2, I2 or M2
Overload Current			30Amps	At max. allowable baseplate temperature
DC Voltage Drop	0.34		0.41	Up to 10Amps
	0.34		0.44	Up to 20Amps
	0.34		0.75	Up to 30Amps (overload)
Dissipation :	= (DC volt	age dro	p) x (Load c	urrent + 15 mA)
Isolation	216	500V _{RMS}		Input/Output to baseplate
Size		2.28" x 2.4" x 0.5" (57,9 x 61,0 x 12,7)		SlimMod and FinMod packages available
Weight	3.0 C	3.0 Ounces (85 Grams)		

Electrical Considerations

Transient Response and Dynamic Range: Full rated noise attenuation will be maintained at the VI-RAM output for step load changes up to 10% of the rated output current of the source converter, with the VI-RAM exhibiting an underdamped output excursion of less than 10 mV pp. Some degradation in noise attenuation during the transient response period following the step may be exhibited for larger load changes. Adding output capacitance to the VI-RAM will improve the rejection over a larger dynamic range.

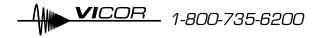
Sense Connection: Sense-in and sense-out connections are provided on the VI-RAM. Sense-in connections must be connected to the corresponding sense connections on the Vicor converter. Sense-out pins on the VI-RAM must be connected between the VI-RAM power-output pins, and the point of load.

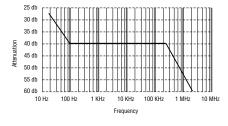
Output Load Characteristics: When used in combination with Vicor DC-DC converters, and with sense leads connected, the VI-RAM will be stable for any non-inductive load.

DC Voltage Drop: Below full load, the input to output DC Voltage Drop is controlled to be an essentially constant voltage which appears between the –IN and –OUT terminals. In overload the DC voltage drop will rise as current increases. A few tens of millivolts appears between the +IN and +OUT terminals. Care should be taken not to connect IN and OUT terminals (i.e. through scope probe returns, grounds, etc.), as attenuation will be adversely affected.

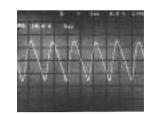
Product Grade Specifications

Parameter (Up to 10A)	VI-RAM-E1	VI-RAM-C1	VI-RAM-I1	VI-RAM-M1
(Up to 20A)	VI-RAM-E2	VI-RAM-C2	VI-RAM-I2	VI-RAM-M2
Storage Temp.	-20°C to +105°C	-40°C to +105°C	-55°C to +105°C	-65°C to +105°C
Operating Temp. (Baseplate)	-10°C to +100°	-25°C to +100°C	-40°C to +100°C	-55°C to +100°C

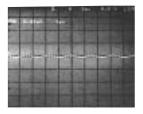




Attenuation vs. Frequency (typical)

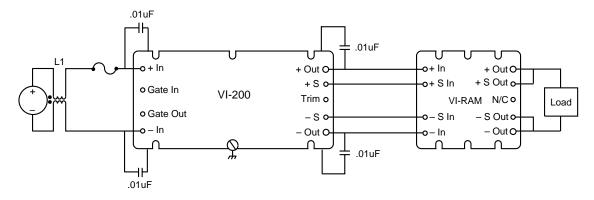


Input to the converter 10 V/cm

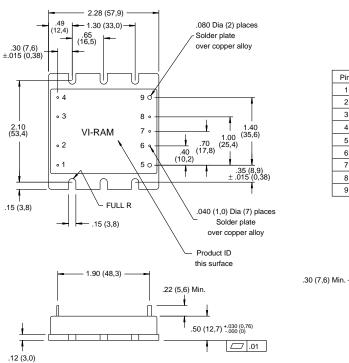


Output from the RAM 20 mV/cm

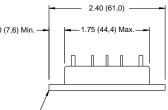
Connection Diagram



Mechanical Drawing



Pin #	Function	
1	+In	
2	+Sense In	
3	-Sense In	
4	–In	
5	+Out	
6	+Sense	
7	NC	
8	-Sense	
9	–Out	



∠ Aluminum Base