Thick film rectangular

MCR100 (6432 size : 1W)

Features

- 1) Made of same material as the general purpose chip resistors (MCR10 / 18).
- 2) Highly reliable chip resistor
- Ruthenium oxide dielectric offers superior resistance to the elements.
- 3) Electrodes not corroded by soldering Suitable for re-flow soldering.
- ROHM resistors have approved ISO-9001 certification. Design and specifications are subject to change without notice. Carefully check the specification sheet supplied with the product before using or ordering it.

Ratings Item Conditions Specifications 1W at 70°C Rated power Power must be derated according to the power derating curve in Figure 1 when ambient temperature exceeds 70°C 10 LOAD (%) 8 6 POWER 4 2 $\begin{array}{l} \text{AMBIENT TEMPERATURE (°C)} \\ Fig.1 \end{array}$ Rated voltage The voltage rating is calculated by the following equation. If the value obtained exceeds the limiting element voltage, the voltage rating is equal to the maximum operating voltage. E: Rated voltage (V) $E = \sqrt{P \times R}$ P: Rated power (W) 200V Limiting element voltage R: Nominal resistance (Ω) Nominal resistance See Table 1. Operating temperature -55°C to +125°C

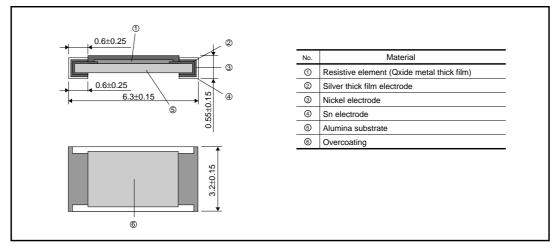
Jumper type		Table 1				
Resistance	Max. 50mΩ	Resistance tolerance	Resistance range (Ω)		Resistance temperature coefficient (ppm / °C)	
Rated current	4A	F (±1%)	10≤R≤82k	(E24,96)	±100	
Operating temperature	–55°C to +125°C	J (±5%)	1.0≤R<2.2	(E24)	500±350	
			2.2≤R<10	(E24)	±500	
			10≤R<24	(E24)	±350	
			24≤R≤100k	(E24)	±200	

•Before using components in circuits where they will be exposed to transients such as pulse loads (short-duration, high-level loads), be certain to evaluate the component in the mounted state. In addition, the reliability and performance of this component cannot be guaranteed if it is used with a steady state voltage that is greater than its rated voltage.

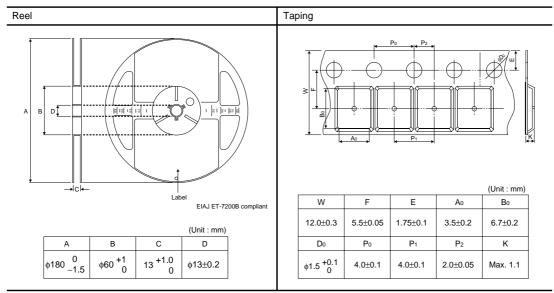
Characteristics

Item	Guarant	eed value	Toot conditions (US C 5201.1)	
nem	Resistor type	Jumper type	Test conditions (JIS C 5201-1)	
Resistance	J : ±5% F : ±1%	Max. 50mΩ	JIS C 5201-1 4.5	
Variation of resistance with temperature	See 1	Table.1	JIS C 5201-1 4.8 Measurement : -55 / +25 / +125°C	
Overload	± (2.0%+0.1Ω)	Max. 50mΩ	JIS C 5201-1 4.13 Rated voltage (current) ×2.5, 2s. Limiting Element Voltage×2 : 400V	
Solderability		ating of minimum of e being immersed damage.	JIS C 5201-1 4.17 Rosin Ethanol (25%WT) Soldering condition : 235±5°C Duration of immersion : 2.0±0.5s.	
Resistance to soldering heat	± (1.0%+0.05Ω) No remarkable abnorm	Max. $50m\Omega$ ality on the appearance.	JIS C 5201-1 4.18 Soldering condition : 260±5°C Duration of immersion : 10±1s.	
Rapid change of temperature	± (1.0%+0.05Ω)	Max. 50mΩ	JIS C 5201-1 4.19 Test temp. : -55°C to +125°C 5cyc	
Damp heat, steady state	± (3.0%+0.1Ω)	Max. 100mΩ	JIS C 5201-1 4.24 40°C, 93%RH Test time : 1,000h to 1,048h	
Endurance at 70°C	± (3.0%+0.1Ω)	Max. 100mΩ	JIS C 5201-1 4.25.1 Rated voltage (current), 70°C 1.5h : ON – 0.5h : OFF Test time : 1,000h to 1,048h	
Endurance	± (3.0%+0.1Ω)	Max. 100mΩ	JIS C 5201-1 4.25.3 125°C Test time : 1,000h to 1,048h	
Resistance to solvent	± (1.0%+0.05Ω)	Max. 50mΩ	JIS C 5201-1 4.29 23±5°C, Immersion cleaning, 5±0.5min Solvent : 2-propanol	
Bend strength of the end face plating	± (1.0%+0.05Ω) Without mechanical da	Max. 50m Ω amage such as breaks.	JIS C 5201-1 4.33	

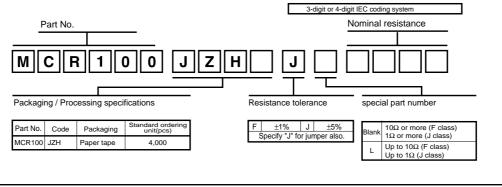
•External dimensions (Unit : mm)



Packaging

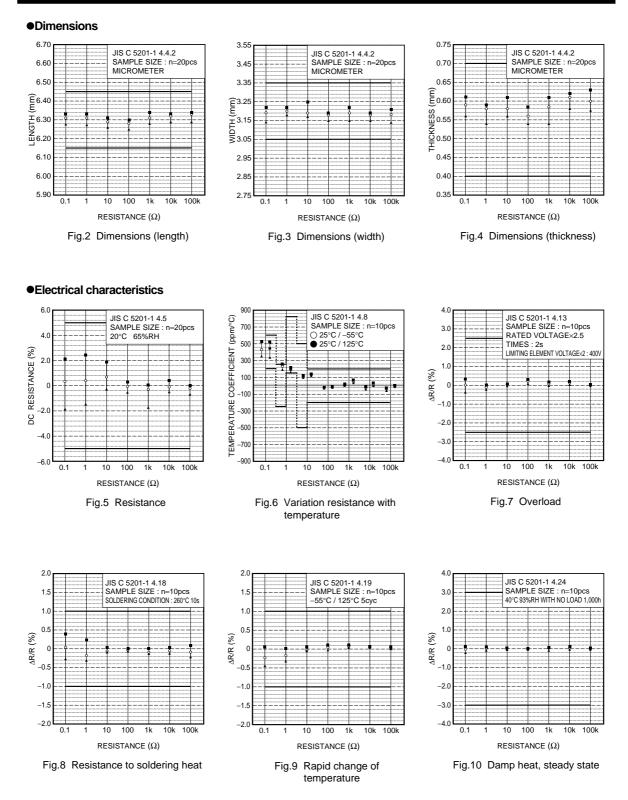


•Makeup of the part number

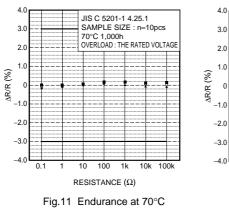


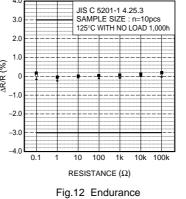
ROHM

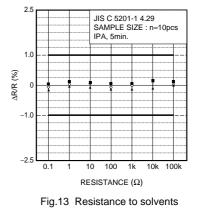
3/5



Rev.A







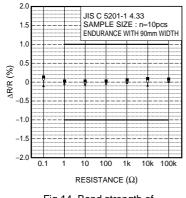


Fig.14 Bend strength of the end face plating

5/5

Notes

- No technical content pages of this document may be reproduced in any form or transmitted by any means without prior permission of ROHM CO.,LTD.
- The contents described herein are subject to change without notice. The specifications for the product described in this document are for reference only. Upon actual use, therefore, please request that specifications to be separately delivered.
- Application circuit diagrams and circuit constants contained herein are shown as examples of standard use and operation. Please pay careful attention to the peripheral conditions when designing circuits and deciding upon circuit constants in the set.
- Any data, including, but not limited to application circuit diagrams information, described herein are intended only as illustrations of such devices and not as the specifications for such devices. ROHM CO.,LTD. disclaims any warranty that any use of such devices shall be free from infringement of any third party's intellectual property rights or other proprietary rights, and further, assumes no liability of whatsoever nature in the event of any such infringement, or arising from or connected with or related to the use of such devices.
- Upon the sale of any such devices, other than for buyer's right to use such devices itself, resell or otherwise dispose of the same, no express or implied right or license to practice or commercially exploit any intellectual property rights or other proprietary rights owned or controlled by
- ROHM CO., LTD. is granted to any such buyer.
- Products listed in this document are no antiradiation design.

The products listed in this document are designed to be used with ordinary electronic equipment or devices (such as audio visual equipment, office-automation equipment, communications devices, electrical appliances and electronic toys).

Should you intend to use these products with equipment or devices which require an extremely high level of reliability and the malfunction of with would directly endanger human life (such as medical instruments, transportation equipment, aerospace machinery, nuclear-reactor controllers, fuel controllers and other safety devices), please be sure to consult with our sales representative in advance.

About Export Control Order in Japan

Products described herein are the objects of controlled goods in Annex 1 (Item 16) of Export Trade Control Order in Japan.

In case of export from Japan, please confirm if it applies to "objective" criteria or an "informed" (by MITI clause) on the basis of "catch all controls for Non-Proliferation of Weapons of Mass Destruction.

ROHM

Copyright © Each Manufacturing Company.

All Datasheets cannot be modified without permission.

This datasheet has been download from :

www.AllDataSheet.com

100% Free DataSheet Search Site.

Free Download.

No Register.

Fast Search System.

www.AllDataSheet.com