DATA SHEET

E.S.D NOISE CLIPPING DIODES

NNCD3.3G to NNCD7.5G, NNCD27G

ELECTROSTATIC DISCHARGE NOISE CLIPPING DIODES (QUARTO TYPE : COMMON ANODE) 5 PIN MINI MOLD

This product series is a diode developed for E.S.D (Electrostatic Discharge) noise protection. Based on the IEC1000-4-2 test on electromagnetic interference (EMI), the diode assures an endurance of no less than 30 KV, thus making itself most suitable for external interface circuit protection.

With four elements mounted in the 5 PIN Mini Mold Package, the product can cope with high density and automatic packaging.

FEATURES

EC

- Based on the electrostatic discharge immunity test (IEC1000-4-2), the product assures the minimum endurance of 30 KV.
- Based on the reference supply of the set, the product achieves a series over a wide range (11 product name lined up).
- With 4 elements mounted (common anode) mounted in the 5 PIN MINI MOLD package, the product can achieve a high density and automatic packaging.

APPLICATIONS

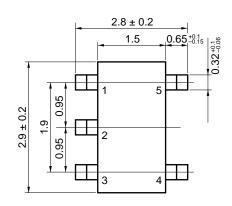
- External interface circuit E.S.D protection.
- · Circuits for Waveform clipper, Surge absorber.

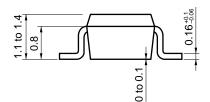
MAXIMUM RATINGS (T_A = 25 $^{\circ}$ C)

Power Dissipation	Р	200 mW	(Total)
Surge Reverse Power	Prsm	85 W (t = 10 μ s 1 pulse)	Fig. 5
Junction Temperature	Tj	150 °C	
Storage Temperature	Tstg	–55 °C to +150 °C	

PACKAGE DIMENSIONS

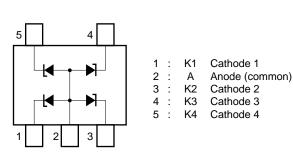
(in millimeters)





(5 PIN mini MOLD) (SC-74A)

PIN CONNECTION



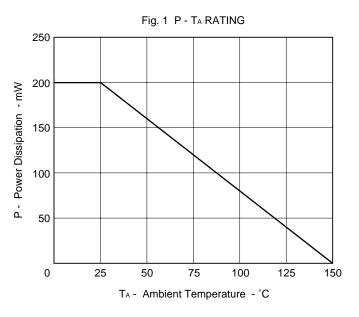
Parameter Breakdown VBR (V)			ltage*	Dynamic** Impedance Zz (Ω)		Reverse Leakage IR (μΑ)		Capacitance Ct (pF)		E.S.D Voltage (KV)	
	MIN.	MAX.	I⊤ (mA)	MAX.	I⊤ (mA)	MAX.	Vr (V)	TYP.	Test Condition	MIN.	Test Condition
NNCD3.3G	3.10	3.50	5	130	5	20	1.0	220	VR = 0 V f = 1 MHz	30	C = 150 pF R = 330 Ω (IEC1000 -4-2)
NNCD3.6G	3.40	3.80	5	130	5	10	1.0	210		30	
NNCD3.9G	3.70	4.10	5	130	5	10	1.0	200		30	
NNCD4.3G	4.01	4.48	5	130	5	10	1.0	180		30	
NNCD4.7G	4.42	4.90	5	130	5	10	1.0	170		30	
NNCD5.1G	4.84	5.37	5	130	5	5	1.5	160		30	
NNCD5.6G	5.31	5.92	5	80	5	5	2.5	140		30	
NNCD6.2G	5.86	6.53	5	50	5	2	3.0	120		30	
NNCD6.8G	6.47	7.14	5	30	5	2	3.5	110		30	
NNCD7.5G	7.06	7.84	5	30	5	2	4.0	90		30	
NNCD27G	25.10	28.90	2	70	2	2	21	25		30	

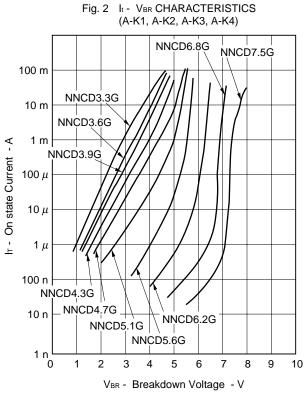
ELECTRICAL CHARACTERISTICS ($T_A = 25$ °C) (A-K1, A-K2, A-K3, A-K4)

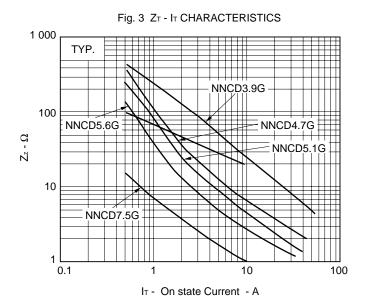
* Tested with pulse (40 ms)

** Z_z is measured at I_T give a small A.C. signal.

TYPICAL CHARACTERISTICS (T_A = 25 $^{\circ}$ C)







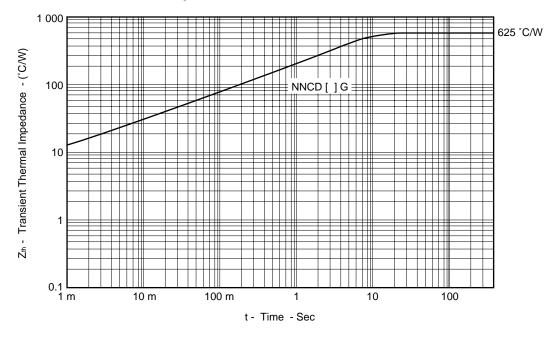
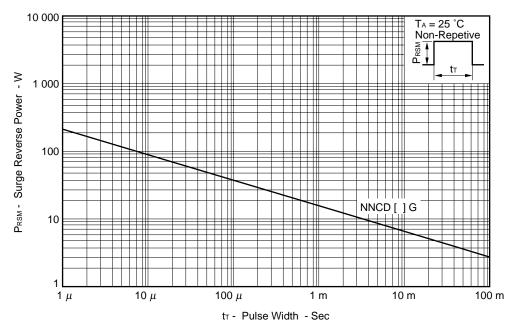
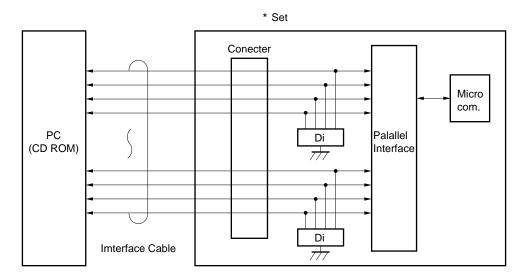


Fig. 4 TRANSIENT THERMAL IMPEDANCE





Sample Application Circuits



^{*} Set Printer, P.D.C, T.V Game etc

REFERENCE

Document Name	Document No.	
NEC semiconductor device reliability/quality control system	C11745E	
NEC semiconductor device reliability/quality control system	MEI-1201	
Quality grade on NEC semiconductor devices	C11531E	
Semiconductor device mounting technology manual	C10535E	
Guide to quality assurance for semiconductor device	MEI-1202	

[MEMO]

[MEMO]

No part of this document may be copied or reproduced in any form or by any means without the prior written consent of NEC Corporation. NEC Corporation assumes no responsibility for any errors which may appear in this document.

NEC Corporation does not assume any liability for infringement of patents, copyrights or other intellectual property rights of third parties by or arising from use of a device described herein or any other liability arising from use of such device. No license, either express, implied or otherwise, is granted under any patents, copyrights or other intellectual property rights of NEC Corporation or others.

While NEC Corporation has been making continuous effort to enhance the reliability of its semiconductor devices, the possibility of defects cannot be eliminated entirely. To minimize risks of damage or injury to persons or property arising from a defect in an NEC semiconductor device, customers must incorporate sufficient safety measures in its design, such as redundancy, fire-containment, and anti-failure features.

NEC devices are classified into the following three quality grades:

"Standard", "Special", and "Specific". The Specific quality grade applies only to devices developed based on a customer designated "quality assurance program" for a specific application. The recommended applications of a device depend on its quality grade, as indicated below. Customers must check the quality grade of each device before using it in a particular application.

- Standard: Computers, office equipment, communications equipment, test and measurement equipment, audio and visual equipment, home electronic appliances, machine tools, personal electronic equipment and industrial robots
- Special: Transportation equipment (automobiles, trains, ships, etc.), traffic control systems, anti-disaster systems, anti-crime systems, safety equipment and medical equipment (not specifically designed for life support)
- Specific: Aircrafts, aerospace equipment, submersible repeaters, nuclear reactor control systems, life support systems or medical equipment for life support, etc.

The quality grade of NEC devices is "Standard" unless otherwise specified in NEC's Data Sheets or Data Books. If customers intend to use NEC devices for applications other than those specified for Standard quality grade, they should contact an NEC sales representative in advance.

Anti-radioactive design is not implemented in this product.

M4 96.5