Switching (30V, 6.0A)

SP8K2

Features

- 1) Low on-resistance.
- 2) Built-in G-S Protection Diode.
- 3) Small and Surface Mount Package (SOP8).

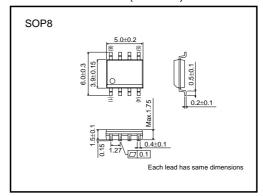
Application

Power switching, DC / DC converter.

Structure

Silicon N-channel MOS FET

●External dimensions (Unit: mm)



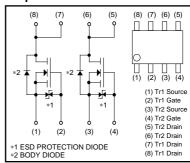
●Absolute maximum ratings (Ta=25°C)

It is the same ratings for the Tr. 1 and Tr. 2.

Parameter		Symbol	Limits	Unit	
Drain-source voltage		V _{DSS}	30	V	
Gate-source voltage		V _{GSS}	20	V	
Drain current	Continuous	ID	±6.0	Α	
	Pulsed	I _{DP}	±24	A *1	
Source current	Continuous	Is	1.6	Α	
(Body diode)	Pulsed	Isp	6.4	A *1	
Total power dissipation	•	PD	2	W *2	
Channel temperature		Tch	150	°C	
Storage temperature		Tstg	-55 to +150	°C	

^{*1} Pw≤10μs, Duty cycle≤1% *2 MOUNTED ON A CERAMIC BOARD.

●Equivalent circuit



*A protection diode is included between the gate and the source terminals to protect the diode against static electricity when the product is in use. Use the protection circuit when the fixed voltages are exceeded.

●Thermal resistance (Ta=25°C)

Parameter	Symbol	Limits	Unit
Channel to ambient	Rth (ch-a)	62.5	°C / W *

*MOUNTED ON A CERAMIC BOARD.

●Electrical characteristics (Ta=25°C)

It is the same characteristics for the Tr. 1 and Tr. 2.

Parameter	Symbol	Min.	Тур.	Max.	Unit	Conditions
Gate-source leakage	Igss	-	_	10	μΑ	Vgs=20V, Vps=0V
Drain-source breakdown voltage	V _(BR) DSS	30	_	_	V	I _D =1mA, V _{GS} =0V
Zero gate voltage drain current	IDSS	_	_	1	μΑ	V _{DS} =30V, V _{GS} =0V
Gate threshold voltage	V _{GS (th)}	1.0	_	2.5	V	V _{DS} =10V, I _D =1mA
Static drain-source on-state resistance	R _{DS (on)} *	_	21	30	mΩ	I _D =6.0A, V _{GS} =10V
		_	30	42		I _D =6.0A, V _{GS} =4.5V
		_	33	47		I _D =6.0A, V _{GS} =4V
Forward transfer admittance	Y _{fs} *	4.0	_	_	S	I _D =6.0A, V _{DS} =10V
Input capacitance	Ciss	_	520	_	pF	V _{DS} =10V
Output capacitance	Coss	_	150	_	pF	Vgs=0V
Reverse transfer capacitance	Crss	_	95	_	pF	f=1MHz
Turn-on delay time	t _{d (on)} *	_	9	_	ns	I _D =3A, V _{DD} ≒15V
Rise time	tr *	_	21	_	ns	V _{GS} =10V
Turn-off delay time	t _{d (off)} *	-	36	_	ns	R _L =5Ω
Fall time	t _f *	-	13	_	ns	R _{GS} =10Ω
Total gate charge	Qg *	-	7.2	10.1	nC	V _{DD} ≒15V
Gate-source charge	Q _{gs} *	_	1.8	_	nC	V _{GS} =5V
Gate-drain charge	Q _{gd} *	_	2.8	_	nC	I _D =6.0A

^{*}Pulsed

●Body diode characteristics (Source-Drain Characteristics) (Ta=25°C)

It is the same characteristics for the Tr. 1 and Tr. 2.

Parameter	Symbol	Min.	Тур.	Max.	Unit	Conditions
Forward voltage	V _{SD} *	_	_	1.2	V	I _S =6.4A, V _{GS} =0V

^{*}Pulsed

Electrical characteristic curves

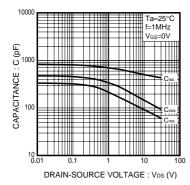


Fig.1 Typical Capacitance vs. Drain-Source Voltage

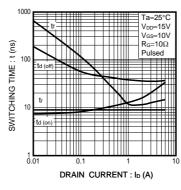


Fig.2 Switching Characteristics

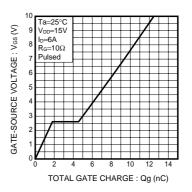


Fig.3 Dynamic Input Characteristics

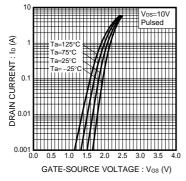


Fig.4 Typical Transfer Characteristics

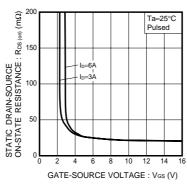


Fig.5 Static Drain-Source On-State Resistance vs. Gate-Source Voltage

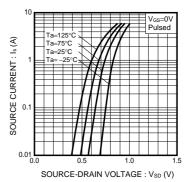


Fig.6 Source Current vs. Source-Drain Voltage

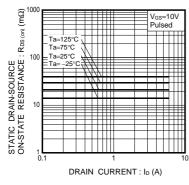


Fig.7 Static Drain-Source On-State Resistance vs. Drain Current (I)

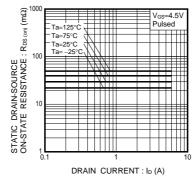


Fig.8 Static Drain-Source On-State Resistance vs. Drain Current (II)

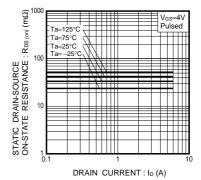


Fig.9 Static Drain-Source On-State Resistance vs. Drain Current (III)

Notes

- No technical content pages of this document may be reproduced in any form or transmitted by any
 means without prior permission of ROHM CO.,LTD.
- The contents described herein are subject to change without notice. The specifications for the
 product described in this document are for reference only. Upon actual use, therefore, please request
 that specifications to be separately delivered.
- Application circuit diagrams and circuit constants contained herein are shown as examples of standard
 use and operation. Please pay careful attention to the peripheral conditions when designing circuits
 and deciding upon circuit constants in the set.
- Any data, including, but not limited to application circuit diagrams information, described herein are intended only as illustrations of such devices and not as the specifications for such devices. ROHM CO.,LTD. disclaims any warranty that any use of such devices shall be free from infringement of any third party's intellectual property rights or other proprietary rights, and further, assumes no liability of whatsoever nature in the event of any such infringement, or arising from or connected with or related to the use of such devices.
- Upon the sale of any such devices, other than for buyer's right to use such devices itself, resell or
 otherwise dispose of the same, no express or implied right or license to practice or commercially
 exploit any intellectual property rights or other proprietary rights owned or controlled by
- ROHM CO., LTD. is granted to any such buyer.
- Products listed in this document use silicon as a basic material.
 Products listed in this document are no antiradiation design.

The products listed in this document are designed to be used with ordinary electronic equipment or devices (such as audio visual equipment, office-automation equipment, communications devices, electrical appliances and electronic toys).

Should you intend to use these products with equipment or devices which require an extremely high level of reliability and the malfunction of with would directly endanger human life (such as medical instruments, transportation equipment, aerospace machinery, nuclear-reactor controllers, fuel controllers and other safety devices), please be sure to consult with our sales representative in advance.

About Export Control Order in Japan

Products described herein are the objects of controlled goods in Annex 1 (Item 16) of Export Trade Control Order in Japan.

In case of export from Japan, please confirm if it applies to "objective" criteria or an "informed" (by MITI clause) on the basis of "catch all controls for Non-Proliferation of Weapons of Mass Destruction.



Copyright © Each Manufacturing Company.

All Datasheets cannot be modified without permission.

This datasheet has been download from:

www.AllDataSheet.com

100% Free DataSheet Search Site.

Free Download.

No Register.

Fast Search System.

www.AllDataSheet.com