Nihon Inter Electronics Corporation

SBD MODULE 160A/60V

PQ160QH06N

OUTLINE DRAWING

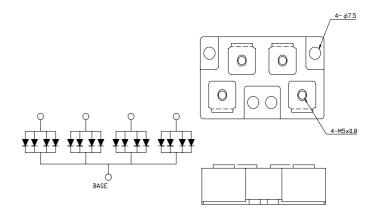
FEATURES

- * Four-Arms, Cathode Common to Base Plate
- * Low Forward Voltage Drop
- * Low Power Loss, High Efficiency
- * High Surge Capability
- * UL Recognized, File No. E187184

TYPICAL APPLICATIONS

* High Frequency Rectification

Maximum Ratings



Approx Net Weight:250g

Voltage Rating	Symbol	PQ160QH06N		Unit
Repetitive Peak Reverse Voltage	VRRM	60		V
Repetitive Peak Surge Reverse Voltage	V _{RRSM}	65 (Pulse Width $\leq 1 \mu$ sec, Duty $\leq 1/50$)		V
Electrical Rating		Condition	Rating	
Average Rectified Output Current	Io	50Hz Half Sine Wave, per Arm Tc=Tl=98°C (Tl=Terminal Temperature)	160	А
RMS Forward Current	I _{F(RMS)}	Per Arm	226	А
Surge Forward Current	I _{FSM}	50 Hz Half Sine Wave,1cycle Non-repetitive, per Arm	2800	А
Operating JunctionTemperature Range	Tjw		-40 to +150	°C
Storage Temperature Range	Tstg		-40 to +125	°C
Mounting torque	Ftor	Case mounting(recommended) Terminal Screw(recommended)	3.0 2.6	N•m

Electrical • Thermal Characteristics

Characteristics	Symbol	Test Conditions	Max.	Unit
Peak Forward Voltage	V _{FM}	I _{FM} = 120A, Tj=25°C, per Arm	0.62	V
Peak Reverse Current	I _{RM}	V _{RM} = V _{RRM} , Tj= 150°C, per Arm	1000	mA
Thermal Resistance		Junction to Case, per Arm	0.34	
	Rth(c-f)	Base Plate to Heat Sink with Thermal Compound	0.03	°C/W

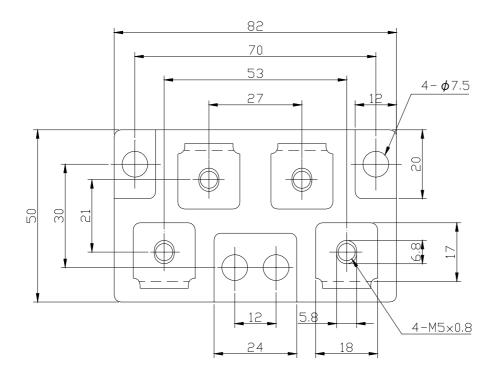
We recommend the use of the electrical conductive grease.

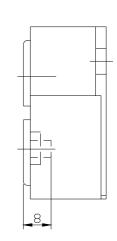
In case of parallel use, consider in balance of the current of each arms.

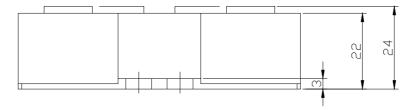
Terminal Temperature must be less than Tc. (ex. Cooled by air blow)

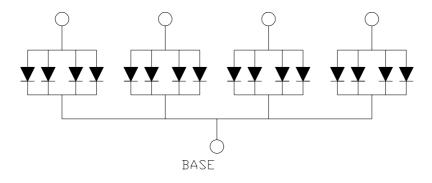


PQ160QH06N OUTLINE DRAWING (Dimensions in mm)









Copyright © Each Manufacturing Company.

All Datasheets cannot be modified without permission.

This datasheet has been download from :

www.AllDataSheet.com

100% Free DataSheet Search Site.

Free Download.

No Register.

Fast Search System.

www.AllDataSheet.com