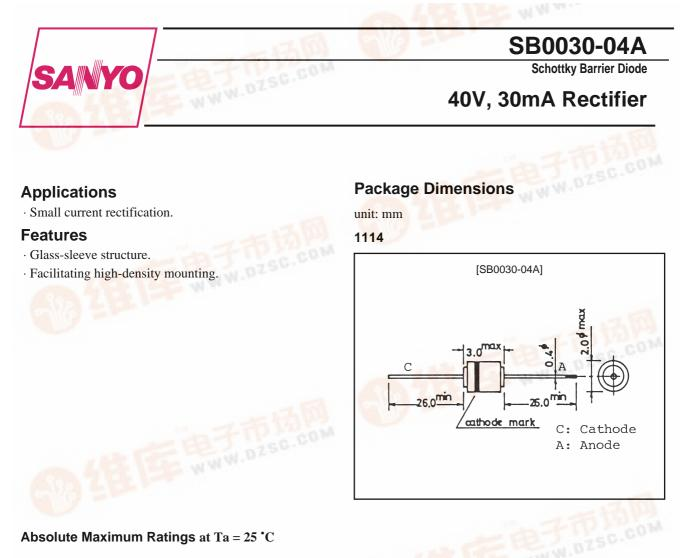
捷多邦,专业PCB打样工厂,24小时加急出货

查询SB0030-04A供应商

Ordering number : EN5596A



Parameter	Symbol	Conditions	Ratings	Unit
Peak Reverse Voltage	V _{RM}		40	V
Reverse Voltage	V _R	APP -	40	V
Average Rectified Current	lo	COM	30	mA
Junction Temperature	- Tj 2 3	0.	125	°C
Storage Temperature	Tstg		-55 to +125	°C

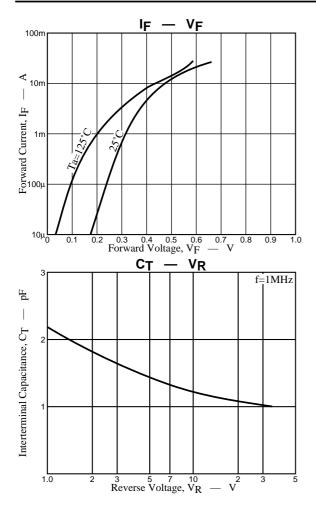
Electrical Characteristics Ta = 25 °C

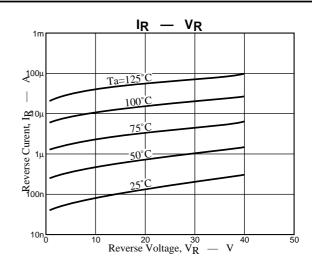
PDF

Parameter	Symbol	Conditions	- 1.3. S.C.	Ratings		
	Symbol		min	typ	max	Unit
Forward Voltage	V _F	I _F =1 mA			0.37	V
Reverse Current	I _R	V _R =25 V			0.5	μΑ
Interterminal Capacitance	CT	V _R =1 V, f=1 MHz		2.0		pF



SB0030-04A





- No products described or contained herein are intended for use in surgical implants, life-support systems, aerospace equipment, nuclear power control systems, vehicles, disaster/crime-prevention equipment and the like, the failure of which may directly or indirectly cause injury, death or property lose.
- Anyone purchasing any products described or contained herein for an above-mentioned use shall:
 - ① Accept full responsibility and indemnify and defend SANYO ELECTRIC CO., LTD., its affiliates, subsidiaries and distributors and all their officers and employees, jointly and severally, against any and all claims and litigation and all damages, cost and expenses associated with such use:
 - ② Not impose any responsibility for any fault or negligence which may be cited in any such claim or litigation on SANYO ELECTRIC CO., LTD., its affiliates, subsidiaries and distributors or any of their officers and employees jointly or severally.
- Information (including circuit diagrams and circuit parameters) herein is for example only; it is not guaranteed for volume production. SANYO believes information herein is accurate and reliable, but no guarantees are made or implied regarding its use or any infringements of intellectual property rights or other rights of third parties.

This catalog provides information as of May, 1997. Specifications and information herein are subject to change without notice.