

T&B Catalog Number: TY1X3NPG6 **UPC Number:** 78621095703

Description: Wiring Duct Narrow Slot 1"x3" Rigid PVC

Status: Active

General	
Style	Narrow Slot
Nominal Width (inches)	1
Nominal Height (inches)	3
Material	Rigid PVC
Color	Gray
Adhesive-Backed	No
Mounting Holes	Yes
Dimension Information	165
Width (inches)	1.25
	3.05
Height (inches) A (inches)	1.25
B (inches)	3.05
	1.25
C (inches)	2.99
D (inches) E (inches)	0.20
F (inches)	2.31
	0.32
G (inches)	0.10
H (inches)	0.10
I (inches)	0.50
Accessories & Components Cover	TY1CPG6
Packaging	1110100
T&B Order Multiple	120
T&B Inner Pack	6
Package in Units	120
T&B Sold in UOM	Feet
T&B Weight Per UOM	36.67 lbs. per 100
Application Support	30.07 lbs. per 100
Product Selector	TD_selector_duct_gray
T&B Sales Drawings	wsd-000181
Technical Information	Available on Website
Specifications	Available on Website Available on Website
Overview	Available on Website Available on Website
Wire Fill Calculator	Available on Website Available on Website
Notes	Available on vvebsite
Options	Catalog Number must be completed by adding suf-
Ориона	fix G for Gray, W for White, B for Black, I for Intrin-
	sic Blue. To order Adhesive-Backed duct, add suffix
	A. To order duct without mounting holes, add suffix
	_
	C
	NM to catalog number. Contact Customer Service for pricing and availability.



U.S. Electrical On-line Catalog

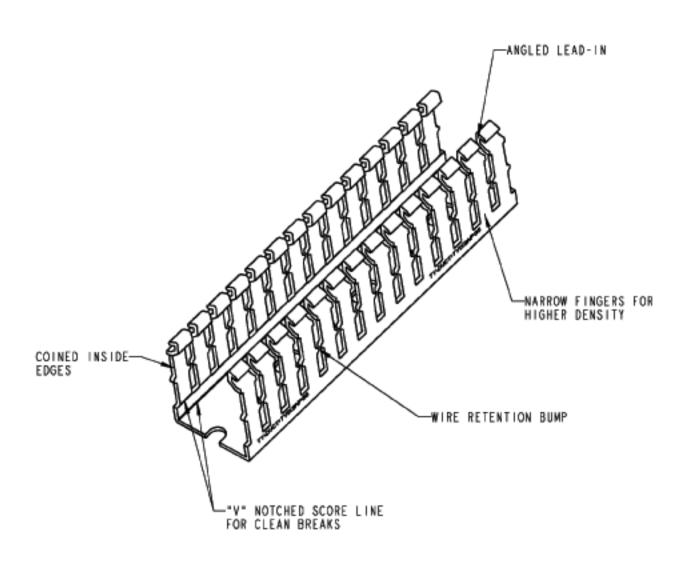
	Standard lengths are 6 feet.
Certifications	
RoHS Compliance	Yes
Webcat CE_recognized	Υ
Certifications	







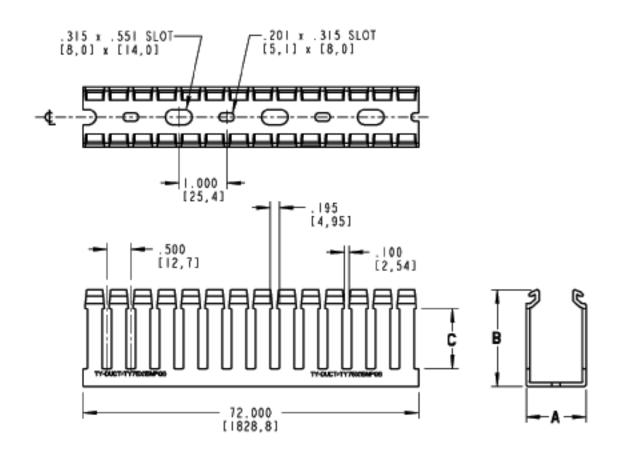




NOTES:

- I. MATERIAL: RIGID PVC
- 2. TEMPERATURE RATING: -40°F [-40°C] TO 122°F [50°C]
- 3. FLAMMABILITY RATING: UL94V-0
- 4. NORTH AMERICAN AND DIN STYLE MOUNTING HOLES
- 5. FLUSH MOUNT COVER DESIGN. COVER MOUNTS FLUSH WITH SIDE WALLS

GE	ENERAL MOTES			-	
	MENSIONS ARE FOR NCE ONLY.				homas@Betts
2. DIMENS	IONS IN BRACKETS []				
ARE IN	METRIC UNITS.	DESCRIPTION: NADDO	W SLOT	WIRING	DUCT
	REVISIONS	INARRO	W SLUI	MIKING	DOCI
3 SEE ERN	2006994				
	ROVAL SIGNATURES	ORIGINAL PROJECT NO / (ERN NO 1	SHEET NO:	REV. NO:	DRAWING NO:
& RELEAS PROJECT	NO: FD55400	FD55400 / (2005724)	1 OF 7	3	WSD-000181



CATALOG NO.	A (WIDTH)	B (HEIGHT)	С	RETENTION FEATURE	COVER CATALOG NO.
TY75X15NP+6	.940 [23,88]	1.500 [38,1]	.830 [21,08]		TY75CP+6
TYIXINP+6		1.025 [26,04]	.430 [10,92]		
TYIXI5NP+6]	1.500 [38,1]	.830 [21,08]		
TYIX2NP•6	1.250 [31,75]	2.014 [51,16]	1.249 [31,72]	D	TYICP*6
TYIX3NP+6]	3.000 [76,2]	2.175 [55,25]	F	
TYIX4NP*6]	4.317 [109,65]	3.487 [88,57]	F	

* = COLOR CODE

B = BLACK G = GRAY I = INTRINSIC BLUE W = WHITE

Thomas@Betts						
DESCRIPTION:	NARRO	W SLOT	WIRING	DUCT		
		SHEET NO: 2 OF 7		DRAWING NO: WSD-000181		

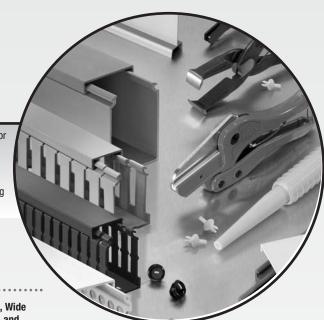
Ty-Duct™ and Accessories

Overview

Ty-Duct™ — The versatile configurations you need for routing and concealing wiring!

Thomas & Betts' innovative new Ty-Duct™ products offer a total solution for routing and concealing wiring in control panels. Many different sizes are available to accommodate anything from the smallest wallmount panel to the larger integrated systems!

Here are some of the impressive features incorporated into all of our wiring duct solutions.



Ty-Duct Features



- Available in Solid, Wide Slot, Narrow Slot, and Round Hole versions to meet your capacity and flexibility needs
- Widths from .75" to 6" and depths from 1" to 5"
- Optional adhesive back for quick, hassle-free installation
- Complete selection of accessories and tools for installation
- Lead-free construction
- Lightweight Halogen-free unit available for Wide Slot Wiring Duct

Ty-Duct Certifications

- UL Recognized Continuous-Use Temperature — 122° F (50° C)
- . UL 94 Flammability Rating of V-0
- Conforms with NFPA 79-2002 Section 14.3.1 Requirement for Flame Retardant Material
- CE compliant for European shipping
- CSA Certified
- RoHS Compliant

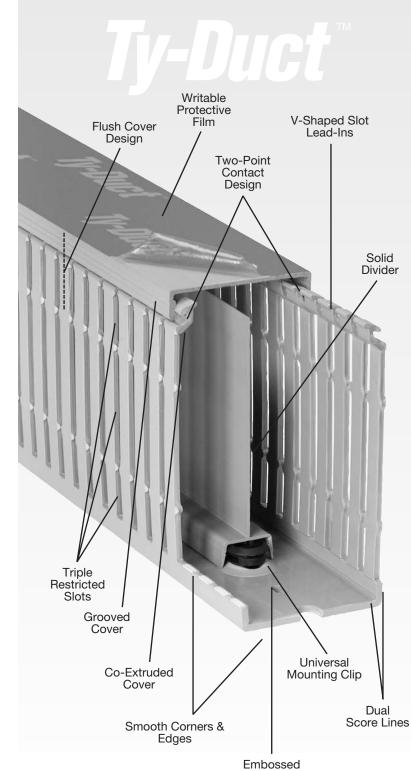






Ty-Duct™ and Accessories

Overview



Holes

Ty-Duct™ Advantages

- Two-point contact design enables the cover to be easily installed in the right place with less force
- **Co-extruded cover** ensures the cover will stay in place and will not slip once installed
- Smooth corners and edges will not damage or disfigure wires
- Flush cover design enables greater capacity and sits flush with duct side wall
- Triple restricted slots speed installation while enabling better wire retaining in duct
- Dual score lines Upper score line allows fingers to be broken out without tools and the lower score line allows side wall sections to be removed easily
- V-shaped slot lead-in funnels wires into slot for easier wire insertion
- Staggered mounting hole pattern (larger widths)
- **Universal Mounting Clip** secures into the base to perform several tasks:
 - Enables divider to be snapped into base
 - Slots in the Universal Mounting Clip allow cable ties to pass through to hold wire bundles in place
 - 2 slot sizes on Universal Mounting Clip accommodate traditional nylon cable ties or hook and loop fasteners
- Slotted and Solid Divider accommodates various wiring applications
- Grooved cover provides better grip for removal and placement of cover onto base
- Writable protective film on covers protects from work site scratches and scuffs and enables temporary marking or labeling
- Embossed holes enable Universal Mounting Clips to be installed, even after the duct has been riveted to the panel
- **PVC construction** is excellent for flame retardancy
- North American and DIN standard mounting holes

Ty-Duct[™] **Narrow Slot Wiring Duct**

Designed to fit the spacing of high-density terminal blocks!

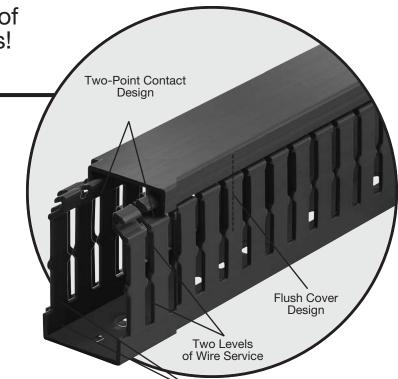
Narrow Slot Wiring Duct

- Smaller, higher number of fingers for more concise harnessing
- Non-slip cover does not slide easily and resists vibration
- · Rounded edges keep hands and wires free of abrasion
- V-shaped slot lead-in enables easier and faster wire installation
- · Restricted slot design makes sure that wires are held with or without the cover inserted
- Flush cover attaches flush with sidewall for finished look

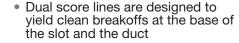
 Versatile North American and DIN Standard mounting holes enable same duct for multiple applications

Three Levels

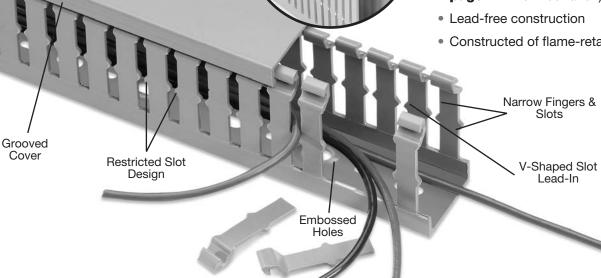
of Wire Service



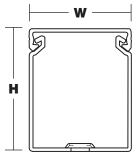




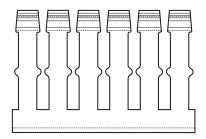
- Finger design restricts wire from slipping along the edge; creates two or three levels of wire service (see page 114 for illustration)
- Constructed of flame-retardant PVC



Ty-Duct[™] **Narrow Slot Wiring Duct**



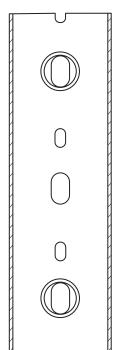




Side View


For a complete listing of Narrow Slot dimensional details see page 114.





Bottom View

CAT. NO.	DESCRIPTION	SIZE (V	V x H)	COVER	DUCT STD.	COVER STD.	LENGTH
		IN.	MM	CAT. NO.	CTN. QTY	CTN. QTY	(FT.)
TY75X15NP[_]6	.75 x 1.5 Narrow Slot Duct	0.94 x 1.60	23.9 x 40.6	TY75CP[_]6	120	120	6
TY1X1NP[_]6	1 x 1 Narrow Slot Duct	1.25 x 1.14	31.8 x 29.0		120		
TY1X15NP[_]6	1 x 1.5 Narrow Slot Duct	1.25 x 1.60	31.8 x 40.6		120		
TY1X2NP[_]6	1 x 2 Narrow Slot Duct	1.25 x 2.10	31.8 x 53.3	TY1CP[_]6	120	120	6
TY1X3NP[_]6	1 x 3 Narrow Slot Duct	1.25 x 3.05	31.8 x 77.5		120		
TY1X4NP[_]6	1 x 4 Narrow Slot Duct	1.25 x 4.37	31.8 x 111.0		60		
TY15X1NP[_]6	1.5 x 1 Narrow Slot Duct	1.75 x 1.14	44.5 x 29.0		120		
TY15X15NP[_]6	1.5 x 1.5 Narrow Slot Duct	1.75 x 1.60	44.5 x 40.6		120		
TY15X2NP[_]6	1.5 x 2 Narrow Slot Duct	1.75 x 2.10	44.5 x 53.3	TY15CP[_]6	120	120	6
TY15X3NP[_]6	1.5 x 3 Narrow Slot Duct	1.75 x 3.05	44.5 x 77.5		120		
TY15X4NP[_]6	1.5 x 4 Narrow Slot Duct	1.75 x 4.37	44.5 x 111.0		60		
TY2X1NP[_]6	2 x 1 Narrow Slot Duct	2.25 x 1.24	57.2 x 31.5		120		
TY2X15NP[_]6	2 x 1.5 Narrow Slot Duct	2.25 x 1.70	57.2 x 43.2		120		
TY2X2NP[_]6	2 x 2 Narrow Slot Duct	2.25 x 2.19	57.2 x 55.6	TY2CP[_]6	120	120	6
TY2X3NP[_]6	2 x 3 Narrow Slot Duct	2.25 x 3.14	57.2 x 79.8		60		
TY2X4NP[_]6	2 x 4 Narrow Slot Duct	2.25 x 4.46	57.2 x 113.3		60		
TY2X5NP[_]6	2 x 5 Narrow Slot Duct	2.25 x 5.15	57.2 x 130.8		60		
TY25X2NP[_]6	2.5 x 2 Narrow Slot Duct	2.75 x 2.19	69.9 x 55.6		120		
TY25X3NP[_]6	2.5 x 3 Narrow Slot Duct	2.75 x 3.14	69.9 x 79.8	TY25CP[_]6	60	120	6
TY25X4NP[_]6	2.5 x 4 Narrow Slot Duct	2.75 x 4.46	69.9 x 113.3		60		
TY3X1NP[_]6	3 x 1 Narrow Slot Duct	3.25 x 1.24	82.6 x 31.5		120		
TY3X2NP[_]6	3 x 2 Narrow Slot Duct	3.25 x 2.19	82.6 x 55.6		60		
TY3X3NP[_]6	3 x 3 Narrow Slot Duct	3.25 x 3.14	82.6 x 79.8	TY3CP[_]6	60	120	6
TY3X4NP[_]6	3 x 4 Narrow Slot Duct	3.25 x 4.46	82.6 x 113.3		60		
TY3X5NP[_]6	3 x 5 Narrow Slot Duct	3.25 x 5.15	82.6 x 130.8		60		
TY4X2NP[_]6	4 x 2 Narrow Slot Duct	4.25 x 2.19	108.0 x 55.6		60		
TY4X3NP[_]6	4 x 3 Narrow Slot Duct	4.25 x 3.14	108.0 x 79.8	TY4CP[_]6	60	120	6
TY4X4NP[_]6	4 x 4 Narrow Slot Duct	4.25 x 4.46	108.0 x 113.3		30		
TY4X5NP[_]6	4 x 5 Narrow Slot Duct	4.25 x 5.15	108.0 x 130.8		30		
TY6X4NP[_]6	6 x 4 Narrow Slot Duct	6.25 x 4.46	158.8 x 113.3	TY6CP[_]6	30	60	6



Standard lengths are 6 feet.

Catalog Number must be completed by adding suffix G for Gray, W for White, I for Intrinsic Blue, B for Black.

Example: TY75X15NPB6 a .75" x 1.5" narrow slot black duct.

To order duct without mounting holes, add suffix NM to catalog number. **Example:** TY75X15NPB6NM a .75" x 1.5" narrow slot black duct with no mounting holes.

To order Adhesive-Backed Duct, add suffix A to Catalog Number.

Example: TY75X15NPB6A a .75" x 1.5" narrow slot black duct with adhesive backing. Shelf life for adhesive is 1 year.

PVC vinyl duct is UL® Recognized N, CSA Certified and CE Compliant.



Properties of Materials Used in Wiring Duct

Property	Units	ASTM Test	PVC	Halogen Free
Specific Gravity		D792	1.43	1.10
IZOD	ftlb./in.	D256	2	5.0
Flexural Strength	psi	D790	10,900	12,800
Flexural Modulus	psi	D790	382,000	360,000
Tensile Strength	psi	D638	5,500	7,800
Compressive Strength	psi	D695	8,600	16,000
Water Absorption	24 hrs%	D570	0.10	0.07
Hardness	Rockwell Duro D	D785 D676	R-111 78	R-115
Dielectric Strength		D149		
60Hz, 25° C,	vpm			400
Dielectric Constant 60Hz, Dry 1MHz, Dry		D150	1.9	2.65 2.64
Volume Resistivity	ohm-cm	D257		1017
Heat Deflecting (° F@ 264 psi)	°F	D648	158	212
Flammability			94 V-O	94 V-1

The above information is believed reliable. The user should, however, check the applicable specifications to verify values.

Rigid Polyvinyl Chloride (PVC)

- General-purpose material for indoor applications
- UL flammability rating of V-0
- UL94 recognized for use in temperatures up to 50° C (122° F)
- · Economical wiring duct material

Halogen Free

- For use in halogen-free or high-temperature applications
- UL flammability rating of V-1
- UL94 recognized for use in temperatures up to 95° C (203° F)
- 20% lighter than PVC