

## U1600A Series Handheld Digital Oscilloscope

## **Data Sheet**

Delivering more functionality and performance with a handheld digital oscilloscope



#### **Features**

- Three-in-one solution: Dual channel oscilloscope, True RMS DMM, and Real-Time Data Logger
- Large 4.5" color LCD display
- Up to 40 MHz bandwidth with advanced triggering
- Up to 200 MSa/s sampling rate
- 125 kilobytes of waveform memory depth
- 22 automatic scope measurement functions available
- 6,000-count DMM resolution with built-in measurement functions including voltmeter, ohmmeter, and auxiliary meter
- Zoom and Dual Waveform Math functions (additional FFT function with four windowing techniques available in U1604A)
- Full remote control and data transfer via PC Link application software
- USB 2.0 full-speed interface connectivity
- Multi-language Quick Help support

## Introduction

The U1600A Series handheld digital oscilloscope has a 4.5-inch LCD color display, which helps to clearly distinguish waveforms between two channels. This U1600A Series provides a high performance troubleshooting and quality assurance tool for technical professionals in the installation, maintenance, service, and automotive industries. The U1600A Series consists of two models: U1602A - 20 MHz oscilloscope and U1604A - 40 MHz oscilloscope. Each model has a real-time sampling rate of up to 200 MSa/s. Users can use the Dual Waveform Math (DWM) and Fast Fourier Transform (FFT) functions (in the U1604A model) to perform quick waveform analyses in both time and frequency domains. The built-in 6000 resolution count true RMS digital multimeter (DMM) comes with an auto-range feature that gives users the flexibility to perform quick and accurate meter measurements including voltage, resistance, and auxiliary measurements. In addition,

the standard versions of the U1600A Series models also contain a data logger function.

# A scope, true RMS DMM, a real-time data logger in one instrument

The U1600A Series is a robust, high performance and reliable handheld waveform and meter measurement tool for today's challenging industrial environments. Not only do these instruments provide fully featured oscilloscope functions, but also a 6,000-count true RMS DMM with real-time data logger. The DMM measurement functions include a voltmeter (for DC voltage, AC voltage and true RMS AC + DC voltage measurements), an ohmmeter (for 2-wire resistance, capacitance, diode and continuity tests), and an auxiliary meter (for temperature, ampere measurement).

## Clearly distinguish your waveform

The U1600A Series models come with a color display, which allows you to quickly and clearly identify your signal between two channels. The large LCD display – 4.5" with 320 x 240 resolution – makes it much easier for you to view more pieces of information at one glance.

# Capture signal deviations, glitches and dropouts effectively

The U1600A Series offers the best product specification for users. This instrument provides a real-time sampling rate of up to 200 MSa/s. Use the U1600A Series to capture both instantaneous and repetitive signal anomalies effectively.

## High-precision zoom-in capability in deep memory

With 125 kilobytes of memory depth, you can now capture long time spans and non-repeating signals while maintaining a maximum sampling rate of 200 MSa/s. Deep memory allow you to quickly zoom in the segment of interest and uncover even the most subtle details of the signal at a given time-base setting.

## Isolate and analyze the signal vou want to see

The U1600A Series comes with flexible triggering capabilities that allow you to isolate and capture the condition you want to characterize. The advanced triggering function includes edge, pulse width, pattern, and video signal triggering, giving you the flexibility needed to best capture your signal.

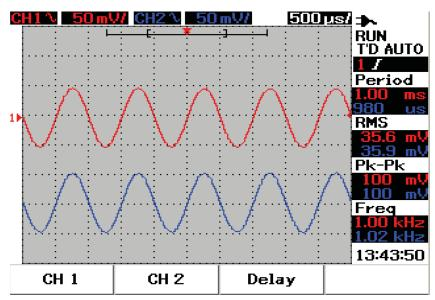


Figure 1 High-definition of color resolution in large 4.5" LCD display allows you to quickly distinguish and identify your signals and observe signal activity.

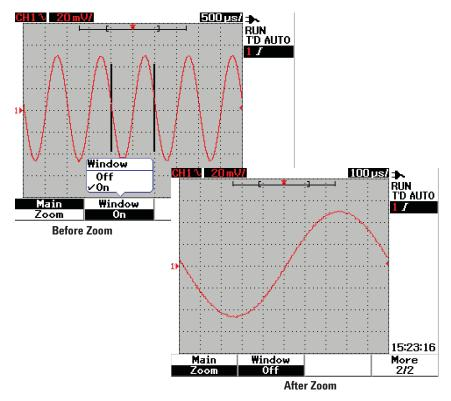


Figure 2 With a deep memory of 125 kilobytes per channel, use the zoom-in function to magnify a signal to the segment of your interest and scrutinize subtle details of your signals.

## FFT (U1604A only) and Dual Waveform Math functions for waveform analysis

Besides of the standard Dual Waveform Math (DWM) function in U1600A Series, the U1604A model is equipped with a FFT (Fast Fourier Transform) function. This function allows you to view the waveform in a frequency domain using four windowing techniques (Rectangular, Hanning, Hamming, Black-Harris). Use the DWM function to perform math functions for signal addition and subtraction from multiple channels.

## Easy, straightforward connectivity

The U1600A Series expands the oscilloscope's capability with the PC Link application software that caters for data collection, storage and documentation needs from instrument via USB 2.0 full-speed connection. You can control the instrument remotely from a PC, retrieve your waveform and print it using a connected printer. This PC Link application software is bundled with the purchase of any U1600A Series model. Connect a USB flash drive via the USB host port to store your waveform and configuration setup. This feature is available as an option (option 001) to users.

## Built-in multi-lingual Quick Help menu provides instant assistance

Need assistance while operating the instrument? The built-in multi-lingual Quick Help menu helps to minimize downtime in the event that you need help to set up scope and DMM functions. The supported languages include English, German, Italian, Spanish, Portuguese, French, Korean, Traditional Chinese, Simplified Chinese, and Japanese.

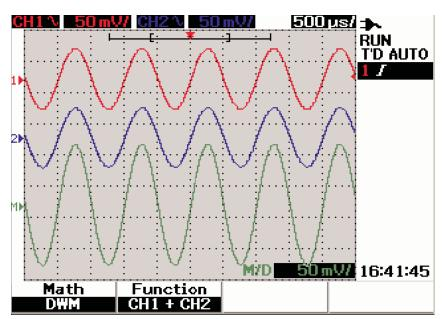


Figure 3 The U1600A Series comes equipped with DWM features, allowing you to perform spectrum analyses and evaluate signal additions and subtractions from multiple channels.

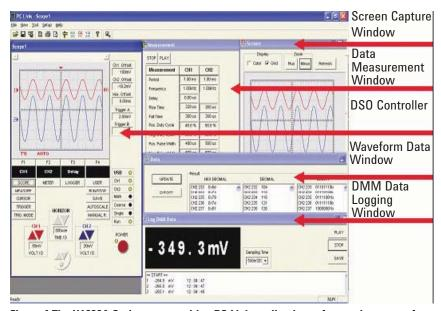


Figure 4 The U1600A Series comes with a PC Link application software that caters for data collection, storage and documentation needs via USB full-speed remote control from PC.

## **U1600A Series Features**

## Oscilloscope Mode

The U1600A Series handheld digital oscilloscope offers the following standard and advanced features to make your analysis and troubleshooting tasks easier and faster.

## Deep memory

The U1600A Series has 125 kilobytes of memory depth.

#### **Autoscale**

Autoscale enables the instruments to quickly display any active signals, and automatically adjust the vertical and horizontal settings with trigger control for best-possible signal display.

## Dual Waveform Math (DWM) and Fast Fourier Transform (FFT)

The U1600A Series offers analysis functions including addition and subtraction for DWM, as well as FFT with four windowing techniques (Rectangular, Hanning, Hamming and Blackman-Harris). The FFT function is only available on the U1604A model.

#### **Cursor** measurement

You can use the cursor function to manually place the readout of the waveform's voltage at any desired vertical or horizontal point.

### 22 automatic measurements

Up to 22 automatic measurements are available. You can carry out and display four different measurements simultaneously.

### Advanced triggering

Advanced triggering includes edge, pulse width, pattern, and video functionality to help you isolate the signal you want to see.

### Easy connectivity

The PC Link application software is bundled with the purchase of any U1600A Series handheld digital oscilloscope. This software provides flexibility for data collection, storage and documentation needs via USB connectivity.

## Save and recall waveform and setup memories

Up to 10 waveforms and configuration setups can be stored in the instrument and recalled at any time for future use and reference.

## Logger Mode

The U1600A Series allows you to customize your data logging for any DMM measurement. This sophisticated function allows you to record and consolidate a sequence of data points for data plotting purposes.

## Digital Multimeter (DMM) Mode

#### Auto-range

All meter measurements come in auto-range mode – the instruments automatically select the most appropriate measurement range.

#### Voltmeter

Voltmeter measurements include DC voltage, AC voltage, and AC + DC voltage with auto-measurement of minimum, maximum, and average values.

#### **Ohmmeter**

Ohmmeter measurements include resistance, capacitance, diode test, and continuity test. The automeasurement of minimum, maximum, and average values applies only to resistance test.

### **Auxiliary meter**

The auxiliary meter carries out temperature and ampere measurements. The automeasurement of minimum, maximum, and average values are also available in this mode.

## **SCOPE SPECIFICATIONS**[1]

Vertical System: Scope Channels			
Bandwidth (–3 dB) U1602A: DC to 20 MHz U1604A: DC to 40 MHz			
DC vertical gain accuracy	gain accuracy 5 mV/div to 20 mV/div: ± 5% full scale 50 mV/div to 100 V/div: ± 3% full scale		
Scope Channel Triggering			
Trigger sensitivity	DC to 5 MHz: 0.8 divisions U1602A: 5 MHz to 20 MHz — 1 division U1604A: 5 MHz to 40 MHz — 1 division		

## **SCOPE CHARACTERISTICS**[2]

Acquisition: Scope Channels		
Maximum sample rate	U1602A: 200 MSa/s interleaved, 100 MSa/s each channel (50 s/div to 125 ns/div) U1604A: 200 MSa/s interleaved, 100 MSa/s each channel (50 s/div to 250 ns/div)	
Equivalent sample rate U1604A: 2.5 GSa/s (125 ns/div to 10 ns/div)		
Vertical resolution	8 bits	
Maximum memory depth	125 kilobytes	
Peak detection	ction 5 ns	
Average	Selectable in average number of 2, 4, 8, 16, 32, 64, 128, 256	

## **Vertical System: Scope Channels**

Analog channels	Channel 1 and Channel 2 simultaneous acquisition	
Bandwidth (-3 dB)	U1602A: DC to 20 MHz	
	U1604A: DC to 40 MHz	
AC coupled	< 10 Hz without probe	
	< 1 Hz with 10 M $\Omega$ 10:1 probe	
Rise time	U1602A: < 17.5 ns	
	U1604A: < 8.8 ns	
Single shot bandwidth	U1602A: 20 MHz	
	U1604A: 40 MHz	
Vertical sensitivity	5 mV/div to 100 V/div (1:1 scope probe)	
	50 mV/div to 1 kV/div (10:1 scope probe)	
	500 mV/div to 10 kV/div (100:1 scope probe)	
Maximum input	CAT III 300 Vrms (up to 400 Hz) from terminal to ground	
Offset/Dynamic range	± 5 div	
Input impedance	1 MΩ I I < 20 pF	
Coupling	AC, DC, GND	
Probes	U1560-60001: 1:1 passive probe	
	U1561-60001: 10:1 passive probe	
	U1562-60001: 100:1 passive probe	
Probe attenuation factors	1x, 10x, 100x	
Coupling	3 Vp-p, ~ 1 kHz	
Maximum probe input	1x CAT III 300 VAC	
	10 x, 100x CAT III 600 VAC	

<sup>[1]</sup> All specifications are warranted. Specifications are valid after a 30-minute warm-up period and within a range of ±10 °C from firmware calibration temperature.

<sup>[2]</sup> All characteristics are typical performance values and are not warranted. Characteristics are valid after a 30-minute warm-up period and within a range of  $\pm 10$  °C from firmware calibration temperature.

Noise peak-to-peak		3% of full scale or 5 mV, whichever is greater	
DC vertical offset accuracy		$\pm$ 0.1% div $\pm$ 2 mV $\pm$ 0.5% offset value	
Single cursor ac	curacy	4% full scale	
Dual cursor accuracy		4% full scale	
Horizontal Syst	em		
Range		U1602A: 50 ns to 50 s/div	
		U1604A: 10 ns to 50 s/div	
Resolution		U1602A: 2 ns U1604A: 400 ps	
Reference posit	ion	Left, center, right	
Delay range (pre	e-trigger)	15 divisions	
Delay range (po	st-trigger)	1000 divisions	
Analog ∆t accui	асу	± 3% reading ± 0.4% screen	
Modes		Main, XY, Roll	
RMS Jitter		5% of horizontal scale or 5 ns, whichever is higher	
Trigger System			
Source		Channel 1 and Channel 2	
Modes		Auto, normal, single	
Selections		Edge, pulse width, pattern, video	
	Edge	Trigger on a rising or falling edge of any source	
	Pattern	Trigger at the beginning of a pattern of high, low levels and rising or falling edge established conditions of AND, OR, NOR and NAND between the channels.	
	Pulse Width	200 ns to 10 s. Trigger when a positive or negative pulse width of any source larger than, less than, equal to or not equal to duration.	
	Video	Video trigger sensitivity: 0.7 division trigger level. Available to both Channel 1 and Channel 2. Analog progressive and interlaced video standards including NTSC, PAL and SECAM Positive or negative sync pulse polarity. Modes – all fields, even fields, odd fields or line 5 – 263 within a field.	
Range		± 4 divisions from center screen	
Level accuracy		± 0.5 divisions	
Trigger sensitivity		DC to 5 MHz: 0.8 divisions U1602A: 5 MHz to 20 MHz – 1 division U1604A: 5 MHz to 40 MHz – 1 division	
Coupling		DC, AC (< 1 Hz), HF reject (> 50 kHz), LF reject (< 30 kHz), Noise reject	
Measurement S			
Autoscale		Finds and displays all active scope channels, sets edge trigger mode on highest numbered channel, sets vertical sensitivity on scope channel. Requires voltage > 20 mVp-p, 0.5% duty cycle and frequency > 100 Hz.	
Automatic measurement		Measurements continuously updated.	
Voltage		Peak-to-peak, maximum, minimum, amplitude, top, base, +overshoot, -overshoot, preshoot, RMS, mean and one cycle mean.	
Time		Frequency, period, +width, -width, and +duty cycle and -duty cycle on any channel. rise time, fall time, delay and phase shift.	

Currence M. H. L. L. (1.1. (1.1.) AV)		
Cursors Manually place readout of horizontal $(X, \Delta X)$ and vertical $(Y, \Delta Y)$ .		
Waveform math CH1 + CH2, CH1 – CH2, CH2 – CH1		
FFT <sup>[1]</sup>		
Window	Rectangular, Hanning, Hamming, Blackman-Harris	
Amplitude display	Selectable in amplitude displays of 1 dB, 2 dB, 5 dB, 10 dB	

## **Digital Multimeter Specifications**<sup>[1]</sup> ± (% reading + % range)

Funtion	Range	Frequency, Test Current or Burden Voltage	1 year Tcal ± 5° C
DC Voltage	600.0 mV		0.3 + 0.08
	6.000 V		0.3 + 0.08
	60.00 V		0.3 + 0.08
	600.0 V		0.3 + 0.08
AC Voltage	600.0 mV - 600.0 V	50 Hz – 1 kHz	1.0 + 0.2
		1 kHz – 30 kHz	3.0 + 0.2
AC + DC Voltage	6.000 V - 600.0 V	50 Hz – 1 kHz	1.0 + 0.2
		1 kHz – 30 kHz	3.0 + 0.2
Resistance	600.0 Ω		0.5 + 0.2
	$6.000~\mathrm{k}\Omega$		0.5 + 0.2
	60.00 k $\Omega$		0.5 + 0.2
	600.0 k $\Omega$		0.5 + 0.2
	$6.000~{ m M}\Omega$		0.5 + 0.2
	$60.00~{ m M}\Omega$		1.0 + 0.2
Capacitance	60.00 nF		2.0 + 0.2
	600.0 nF		2.0 + 0.2
	6.000 μF		2.0 + 0.2
	60.00 μF		2.0 + 0.2
	300.0 μF		2.0 + 0.2
Diode	1.000 V	0.5 mA	2.0 + 0.08

## Auxiliary Meter Specifications $\pm$ (% of reading + % of range)

Function	Range	Frequency	1 year Tcal ± 5 °C
Temperature, °C	600.0 °C		0.3 + 0.08
	6000 °C		0.3 + 0.08
Temperature, °F	600.0 °F		0.3 + 0.08
	6000 °F		0.3 + 0.08
AC Current	60.00 A	50 Hz – 1 kHz	1.0 + 0.2
	600.0 A	50 Hz – 1 kHz	1.0 + 0.2
DC Current	60.00 A		1.0 + 0.08
	600.0 A		1.0 + 0.08

## **Measurement Characteristics**

Full scale reading	6,000-count	
DC voltage, True RMS AC voltage	Maximum input voltage, 600 Vrms CAT II, 300 Vrms CAT III DC coupled input coupling	
Continuity	Beeper < 60 W in 600 W range	

Data Logger		
Source	Digital multimeter measurements	
Range	10 divisions	
Record size	Up to 8800 data points (with option 001)	
Time span	Auto range 150 seconds to 20 days	
Time reference	Time from start	
Record method	Selectable minimum, maximum and average	
Display System		
Display	4.5-inch diagonal color CSTN LCD	
Resolution	320 x 240 pixels	
Control	Contrast control, infinite persistance on/off	
Built-in help system	Functional help displayed by pressing help button	
Real-time clock	Time and date (user-adjustable)	
Storage		
Save/Recall (non-volatile)	Up to 10 setups and traces	

## **GENERAL CHARACTERISTICS**

## **Power Adapter**

Line voltage range 50/60~Hz, 100-240~VAC Output voltage 12~VDC

## **Battery**

Ni-MH rechargeable battery pack 7.2 V, 4500 mAH

Operating time: 4 hours

Charging time: 5 hours, measurement unit off

Allow ambient temperature during charging: 10 °C to 40 °C

## **Operating Environment**

Te	emperature	Operating full accuracy	0 °C to 50 °C
		Non-operating	–20 °C to 70 °C
Н	umidity	Operating full accuracy	to 80% RH at 40 °C
Α	ltitude	Operating full accuracy	Up to 2000 m
		Non-operating	15000 m (50000 ft)
ESE	) tolerance	± 4 kV	

### **Safety Compliance**

IEC 61010-1: 2001/EN61010-1: 2001 CSA C22.2 No. 61010-1: 2004

UL 61010-1: 2004 Pollution degree 2

This instrument is rated for indoor use only.

## Dimensions (HxWxD)

24.1 cm height x 13.8 cm width x 6.6 cm depth

## Weight

1.5 kg

## 1/0

USB 2.0 full-speed client (standard)

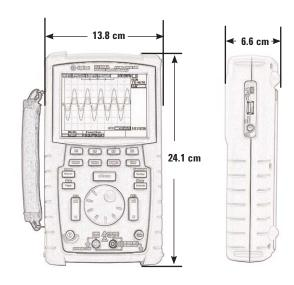
USB 2.0 full-speed host (option 001)

Firmware upgrade through USB.

## Warranty

3 years

## **DIMENSIONS**



## **Accessories**

Product Name	Item	Description
U1160A	Standard test lead kit	<ul> <li>Includes two test leads (red and black), alligator clips, fine tip test probes, SMT grabbers and mini grabber (black only)</li> <li>Test leads: CAT III 1000 V, 15 A</li> <li>Alligator clips: CAT III 1000 V, 10 A</li> <li>Fine tip test probes: CAT II 300 V, 3 A</li> <li>SMT grabber: CAT II 300 V, 3 A</li> <li>Mini grabber (black only): CAT II 300 V, 3 A</li> </ul>
U1161A	Extension test lead kit	<ul> <li>Includes two extensions test leads (red and black), two test probes, medium sized alligator clips and 4 mm banana plugs</li> <li>Extension Test leads: CAT III 1000 V, 15 A</li> <li>Test Probes: CAT III 1000 V, 15 A</li> <li>Medium Sized Alligator Clips: CAT III 600 V, 10 A</li> <li>4 mm Banana Plugs: CAT II 600 V, 10 A</li> </ul>
U1162A	Alligator clips	<ul> <li>One pair of insulated alligator clips (red and black)</li> <li>Recommended for use with Agilent standard test leads</li> <li>Rated CAT III 1000 V, 10 A</li> </ul>
U1163A	SMT grabbers	<ul> <li>One pair of SMT grabbers (red and black)</li> <li>Recommended for use with Agilent standard test leads</li> <li>Rated CAT II 300 V, 3 A</li> </ul>
U1164A	Fine-tip test probes	<ul> <li>One pair of insulated alligator clips (red and black)</li> <li>Recommended for use with Agilent standard test leads</li> <li>Rated CAT II 300 V, 10 A</li> </ul>
U1181A	Immersion temperature probe	<ul> <li>Type-K thermocouple for use in oil and other liquids temperature measurements</li> <li>Measurement range: -50 °C to 700 °C</li> <li>Temperature module (U1586A) is required to connect to DMM inputs of the handheld scope</li> </ul>
U1182A	Industrial surface temperature probe	<ul> <li>Type-K thermocouple for use in still surface temperature measurements</li> <li>Measurement range: -50 °C to 400 °C</li> <li>Temperature module (U1586A) is required to connect to DMM inputs of the handheld scope</li> </ul>
U1183A	Air temperature probe	<ul> <li>Type-K thermocouple for use in air and non-caustic gas temperature measurements</li> <li>Measurement range: -50 °C to 800 °C</li> <li>Temperature module (U1586A) is required to connect to DMM inputs of the handheld scope</li> </ul>

Product Name	Item	Description
U1560A	1:1 Scope probe	<ul> <li>Includes ground alligator and hook clips</li> <li>Rated CAT III 300 V</li> <li>Frequency range from 0 to 45 MHz</li> </ul>
U1561A	10:1 Scope probe	<ul> <li>Includes ground alligator and hook clips</li> <li>Rated CAT III 600 V</li> <li>Frequency range from 0 to 250 MHz</li> </ul>
U1562A	100:1 Scope probe	Includes ground alligator and hook clips     Rated CAT III 600 V     Frequency range from 0 to 300 MHz
U1570A	AC power adapter	AC power adapter for handheld scope
U1554A	Hook clip for probe tip	Rated CAT II 1000 V, CAT III 600 V
U1571A	Ni-MH battery pack	Ni-MH Battery Pack for U1602A and U1604A, 4500 mA, 7.2 V
U1580A	DMM terminal test lead set	Includes DMM test probe leads and DMM alligator clips     Rated CAT III 1000 V
U1583A	AC current clamp	<ul> <li>Dual range (40 A and 400 A)</li> <li>Rated CAT III 600 V</li> <li>BNC-to-banana plug provided, for use with DMMs or handheld scope</li> </ul>
U1586A	Temperature module	<ul> <li>Measure –50°C to 1000°C/–58°F to 1832°F</li> <li>K-type bead probe supplied</li> <li>Can be used with U1181A, U1182A, and U1183A</li> </ul>
U1590A	Soft carrying case	• Dimensions: 9.6" (H) x 13.0" (W) x 4.5" (T) • PVC leather material

## Agilent Email Updates

www.agilent.com/find/emailupdates Get the latest information on the products and applications you select.



www.agilent.com/find/agilentdirect Quickly choose and use your test equipment solutions with confidence.

Agilent Open

### www.agilent.com/find/open

Agilent Open simplifies the process of connecting and programming test systems to help engineers design, validate and manufacture electronic products. Agilent offers open connectivity for a broad range of system-ready instruments, open industry software, PC-standard I/O and global support, which are combined to more easily integrate test system development.



### www.lxistandard.org

LXI is the LAN-based successor to GPIB, providing faster, more efficient connectivity. Agilent is a founding member of the LXI consortium.

#### Remove all doubt

Our repair and calibration services will get your equipment back to you, performing like new, when promised. You will get full value out of your Agilent equipment throughout its lifetime. Your equipment will be serviced by Agilent-trained technicians using the latest factory calibration procedures, automated repair diagnostics and genuine parts. You will always have the utmost confidence in your measurements.

Agilent offers a wide range of additional expert test and measurement services for your equipment, including initial start-up assistance, onsite education and training, as well as design, system integration, and project management.

For more information on repair and calibration services, go to:

www.agilent.com/find/removealIdoubt

## www.agilent.com

For more information on Agilent Technologies' products, applications or services, please contact your local Agilent office. The complete list is available at:

#### www.agilent.com/find/contactus

Americas	
Canada	(877) 894-4414
Latin America	305 269 7500
<b>United States</b>	(800) 829-4444

## Asia Pacific

Australia	1 800 629 485
China	800 810 0189
Hong Kong	800 938 693
India	1 800 112 929
Japan	0120 (421) 345
Korea	080 769 0800
Malaysia	1 800 888 848
Singapore	1 800 375 8100
Taiwan	0800 047 866
Thailand	1 800 226 008

#### **Europe & Middle East**

Austria	0820 87 44 11
Belgium	32 (0) 2 404 93 40
Denmark	45 70 13 15 15
Finland	358 (0) 10 855 2100
France	0825 010 700*
	*0.125 €/minute
Germany	01805 24 6333**
	**0.14 €/minute
Ireland	1890 924 204
Israel	972-3-9288-504/544
Italy	39 02 92 60 8484
Netherlands	31 (0) 20 547 2111
Spain	34 (91) 631 3300
Sweden	0200-88 22 55
Switzerland	0800 80 53 53
United Kingdom	44 (0) 118 9276201
Other European Countries:	
www.agilent.com/find/contactus	

Revised: March 27, 2008

Product specifications and descriptions in this document subject to change without notice.

© Agilent Technologies, Inc. 2008 Printed in USA, May 15, 2008 5989-5576EN

