

W33 series

One- and Two-Pole Thermal Circuit Breaker

FL

Features

- Combines on/off switch and circuit protection in a single unit.
- 2 to 20 amp ratings (<2A types available as special order).
- One or two pole sensing.
- Lighted or non-lighted rocker actuator in various colors.
- · Convenient, snap-in mounting.
- · Optional auxiliary switch available.
- Trip-free operation.

Electrical Data

Calibration: Breaker will continuously carry 100% of rated load. It may trip

between 101% and 135% of rated load, but must trip at

135% within one hour at +25°C. **Dielectric Strength:** Over 2,000 volts rms.

Maximum Operating Voltages: 50VDC; 250VAC to 400 Hz...

Interrupt Capacity: 1,000 amps at 50VDC; 250VAC, 60Hz.; 125/250VAC,

400 Hz.

1,500 amps at 125/250VAC, 60 Hz.

Resettable Overload Capacity: Ten times rated current.

Agency Approvals

W33 series is UL1077 Recognized as Supplementary Protectors, File E69543 and CSA Certified as Appliance Component Protectors, File LR15734.

Mechanical/Environmental Data

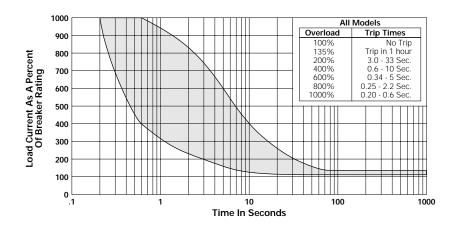
Termination: Poles 1&2: .250" (6.35mm) quick connect/solder terminals. **Opt. Aux. Sw.:** .110" (2.79mm) quick connect terminals.

Mounting: Snaps into panel from front. Actuator: Rocker or lighted rocker. Shock: 30g tested to IEC 68-2-27, test Ea. Vibration: 8g tested to IEC 68-2-6, test Fc.

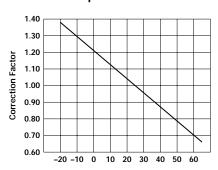
Endurance Cycling: 50,000 operations at rated load.

1,000 operations at 200% rated load.

Time vs. Current Trip Values @ 25°C




Ambient Compensation Chart



Ambient Temperature In Degrees Centigrade (°C)

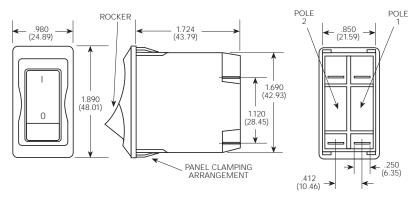
To use this chart: Read up from the ambient temperature to the curve, and across to find a correction factor. Multiply the breaker rating by the correction factor to determine the compensated rating. Calculate the overloads in terms of the compensated rating to use the published trip curve.



Stock Items - The following items are normally maintained in stock for immediate delivery.

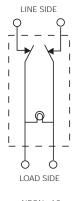
W33-S1N1Q-5 W33-T2N1Q-20 W33-S1N1Q-15 W33-T4B1Q-10 W33-S4B1Q-15 W33-S4B1Q-15

Outline Dimensions



FITS .875 x 1.750 (22.22 x 44.45) PANEL OPENING FROM .032" - .250" (.813mm - 6.35mm) THICK

Schematic



NEON - AC INCANDESCENT - DC