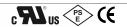


查询"02090.25MXEP"供应商

RoHS Po

209 Series Lead-Free 2AG, Slo-Blo® (Time-Lag) Fuse





Agency Approvals

Agency	Agency File Number	Ampere Range		
c FL °us	E10480	250mA - 1A		
PS	NBK210405-E10480 G/H	1A		
C€		250mA - 1A		
4	WWW.	OZSC.COM		

Description

Littelfuse 209 Series (2AG) 350V, Time-Lag (Slo-Blo®) Fuses are available in cartridge form or with axial leads. This series provides the same performance characteristics as its 3AG counterpart, while occupying one-third the space. Sleeved fuses are available.

Features

- In accordance with Underwriter's Laboratories Standard UL 248-14
- Fuses are boardwashable in most solvents
- Available in cartridge and axial lead form and with various forming dimensions
- RoHS compliant and Lead-free

Applications

• Electronic Lighting Ballasts

Electrical Characteristics for Series

% of Ampere Rating	Opening Time	
100%	4 Hours, Min.	
135%	1 Hour, Max.	
200%	3 Sec. Min.; 20 Sec. Max	

Electrical Characteristic Specifications by Item

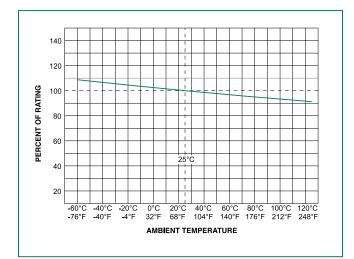
	Ampere Voltage Rating (A) Voltage Rating (V) Interrupting Rating (Ohms) Nominal Cold Resistance (Ohms) Nominal Resistance (Ohms)	Voltage	+3/100	Nominal Cold	Nominal	А	gency Approva	ls
Amp Code			c 71 2 us	PSE	Œ			
.250	0.25	350	100A @ 350Vac	2.410	0.216	×		×
.375	0.375	350		1.170	0.580	Х		×
.500	0.5	350		0.688	1.160	Х	_ 17.1	×
.600	0.6	350		0.477	1.750	X	TO MY	×
.750	0.75	350		0.340	2.950	X	WISC.	×
.800	0.8	350		0.304	3.450	×	- "	X
001.	1	350		0.210	5.640	×	X	Х



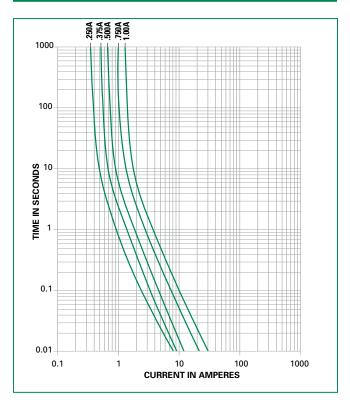


查询"02090.25MXEP"供应商

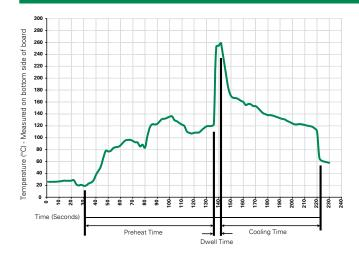
Temperature Rerating Curve



Average Time Current Curves



Soldering Parameters - Wave Soldering



Recommended Process Parameters:

Wave Parameter	Lead-Free Recommendation		
Preheat:			
(Depends on Flux Activation Temperature)	(Typical Industry Recommendation)		
Temperature Minimum:	100° C		
Temperature Maximum:	150° C		
Preheat Time:	60-180 seconds		
Solder Pot Temperature:	260° C Maximum		
Solder DwellTime:	2-5 seconds		

Recommended Hand-Solder Parameters:

Solder Iron Temperature: 350° C +/- 5°C Heating Time: 5 seconds max.

Note: These devices are not recommended for IR or Convection Reflow process.



Axial Lead & Cartridge Fuses 2AG > Time Lag > 209 Series

查询"02090.25MXEP"供应商

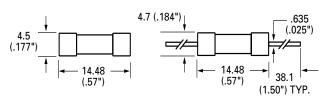
Product Characteristics

Materials	Body: Glass Cap: Nickel-plated brass Leads: Tin-plated Copper		
Terminal Strength	MIL-STD-202G, Method 211A, Test Condition A		
Solderability	Reference IEC 60127 Second Edition 2003-01 Annex A		
Product Marking	Cap1: Brand logo, current and voltage ratings Cap2: Series and agency approval marks		

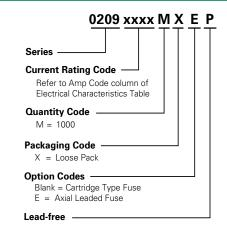
Operating Temperature:	−55°C to 125°C.
Thermal Shock:	MIL-STD-202G, Method 107G, Test Condition B (5 Cycles -65°C to +125°C).
Vibration	MIL-STD-202G, Method 201A
Humidity	MIL-STD-202G, Method 103B, Test Condition A: High RH (95%) and elevated temp (40°C) for 240 hours
Salt Spray	MIL-STD-202G, Method 101D, Test Condition B

Dimensions

209 000P Series **209** 000EP Series



Part Numbering System



Packaging

Packaging Option	Packaging Specification	Quantity	Quantity & Packaging Code	Taping Width
209 Series				
Bulk	N/A	1000	MX	N/A
Bulk	N/A	1000	MXE	N/A
Reel and Tape	EIA 296-E	1500	DRT1	T1=52mm (2.062")



查询"02090.25MXEP"供应商