

Sonardyne UK (Head Office) T. +44 (0) 1252 872288 F. +44 (0) 1252 876100

E. sales@sonardyne.com

www.sonardyne.com

Datasheet

Fusion USBL Transceivers







Description

Sonardyne's family of Fusion Ultra-Short BaseLine (USBL) transceivers support the use of modern Wideband signal technology, offering improved noise immunity, increased dynamic range and greater accuracy.

The Type 8021 transceiver offers a hemispherical pattern of acoustic coverage whilst still ensuring rejection of vessel noise. The transceiver allows tracking of targets from below and to the side of the vessel and it is suitable for a wide variety of survey tasks such as towfish tracking and ROV positioning.

The Type 8023 transceiver is optimised to receive signals arriving within a ±50° cone. Any noise generated outside of this area, for example by thrusters, is attenuated further, therefore improving the

signal to noise ratio and so the positioning accuracy.

In practise, this has been proven to allow the accurate positioning of the noisiest vessels. On quieter vessels, it enables even deeper depths to be achieved.

The all new hardware platform on which the Fusion USBL transceivers are based means that the units can be easily upgraded remotely via a serial interface.

They can also be used as Medium Frequency Long Baseline (LBL) transceivers when required. This removes the cost and inconvenience of installing and setting up a separate LBL transceiver when the need arises.

Key features

- Choice of transceivers depending on operating environment, water depth and vessel
- Incorporates Sonardyne's latest Wideband® signal technology
- Operates as an LBL transceiver for all MF frequency operations
- Remote firmware upgrade via serial interface
- Improved noise immunity and analysis
- Non-Sonardyne frequencies supported



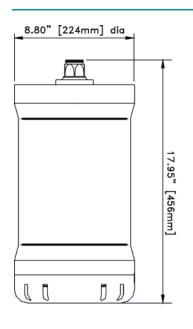


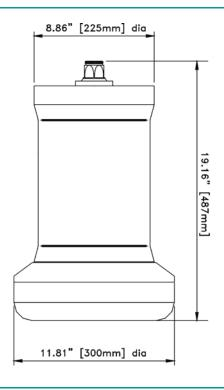
Sonardyne UK (Head Office) T. +44 (0) 1252 872288 F. +44 (0) 1252 876100

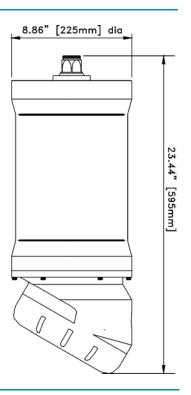
E. sales@sonardyne.com
www.sonardyne.com

Specifications

Fusion USBL Transceivers







Feature		Type 8021	Type 8023
Operational Frequency		MF (18-36kHz)	MF (18-36kHz)
Transceiver	Operating Range	Up to 7,000 Metres	Up to 7,000 Metres
Performance	Acoustic Cover	± 90°	±50° Optimised for deep water
	Range Accuracy	Better that 0.2 metres	Better that 0.2 metres
	Positioning Repeatability	All transceivers tested to better	All transceivers tested to better that 0.1% of
		than 0.1% of slant range 1 Drms	slant range 1 Drms
Electrical	Maximum Power	+48VDC (38V to 50V), can	+48VDC (38V to 50V), can operate on
		operate on +24VDC (18V to 30V)	+24VDC (18V to 30V)
		Typical 15W, Max 50W	Typical 15W, Max 50W
Communication		RS485, baud rate switchable	RS485, baud rate switchable
Dimensions (LxDia)		456mm (17.95") x 225mm (8.86") 487mm (19.16") x 300mm (11.81")	
Weight in Air		28kg	41kg
Weight in Water		13.5kg	20kg
Options		Tilted Array Adaptor	Tilted Array Adapter
Note		The absolute accuracy of the system is dependent upon the quality of attitude	
		and heading sensors, beacon source level, vessel noise, water depth, mechanical rigidity of the transceiver deployment machine and proper calibration of the total system using CASIUS	

