

DESCRIPTION

2SC3440 is a super mini silicon NPN epitaxial type transistor designed with high collector current, small $V_{CE(sat)}$.
Complementary with 2SA1365.

FEATURE

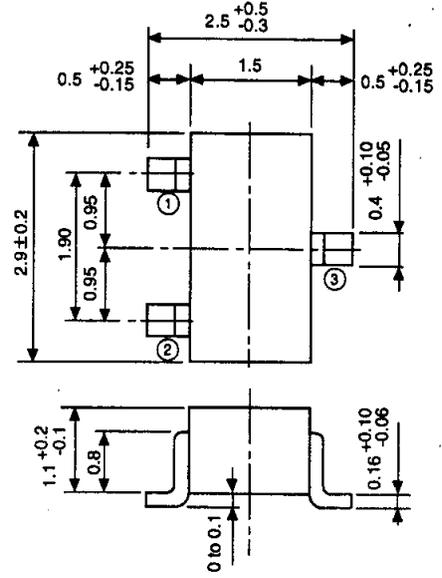
- Low collector to emitter saturation voltage
 $V_{CE(sat)}=0.2V$ typ
- Excellent linearity of DC forward current gain
- Super mini package for easy mounting
- High collector current $I_{CM}=1A$
- High gain band width product $f_T=180MHz$ typ

APPLICATION

Small type motor drive, relay drive, power supply.

OUTLINE DRAWING

Unit:mm

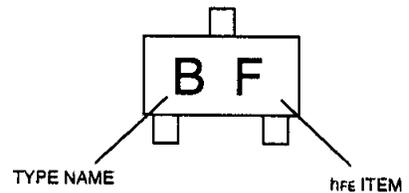


TERMINAL CONNECTOR

- ① : BASE
 - ② : EMITTER
 - ③ : COLLECTOR
- EIAJ : SC-59
JEDEC : TO-236 resemblance

Note)
The dimension without tolerance represent central value.

MARKING



MAXIMUM RATINGS (Ta=25°C)

Symbol	Parameter	Ratings	Unit
V_{CBO}	Collector to Base voltage	25	V
V_{EBO}	Emitter to Base voltage	4	V
V_{CEO}	Collector to Emitter voltage	20	V
I_{CM}	Peak collector current	1	A
I_C	Collector current	700	mA
P_C	Collector dissipation(Ta=25°C)	150	mW
T_j	Junction temperature	+125	°C
T_{stg}	Storage temperature	-55 to +125	°C

ELECTRICAL CHARACTERISTICS (Ta=25°C)

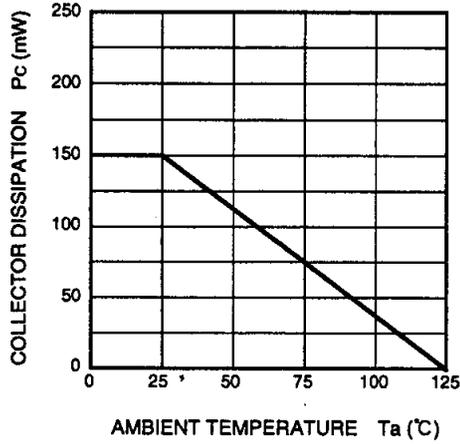
Symbol	Parameter	Test conditions	Limits			Unit
			Min	Typ	Max	
$V_{(BR)CBO}$	C to B break down voltage	$I_C=10\mu A, I_E=0$	25			V
$V_{(BR)EBO}$	E to B break down voltage	$I_E=10\mu A, I_C=0$	4			V
$V_{(BR)CEO}$	C to E break down voltage	$I_C=100\mu A, R_{BE}=\infty$	20			V
I_{CBO}	Collector cut off current	$V_{CB}=25V, I_E=0$			1	μA
I_{EBO}	Emitter cut off current	$V_{EB}=2V, I_C=0$			1	μA
$h_{FE} *$	DC forward current gain	$V_{CE}=4V, I_C=100mA$	150		300	—
$V_{CE(sat)}$	C to E saturation voltage	$I_C=500mA, I_B=25mA$		0.2	0.5	V
f_T	Gain band width product	$V_{CE}=6V, I_E=-10mA$		180		MHz

* : It shows hFE classification in right table.

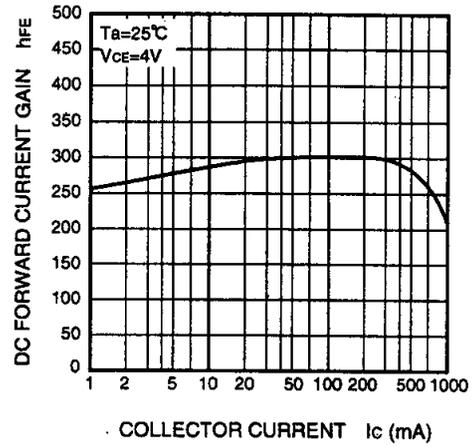
Marking	BE	BF	BG
hFE	150 to 300	250 to 500	400 to 800

TYPICAL CHARACTERISTICS

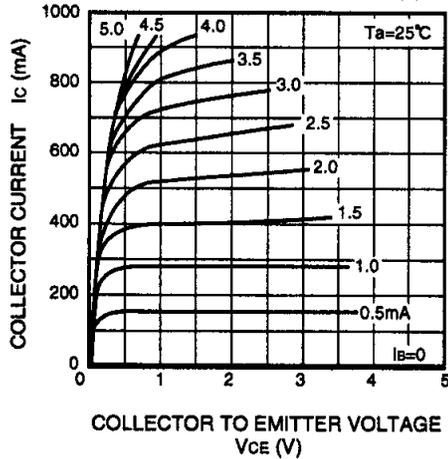
COLLECTOR DISSIPATION VS. AMBIENT TEMPERATURE



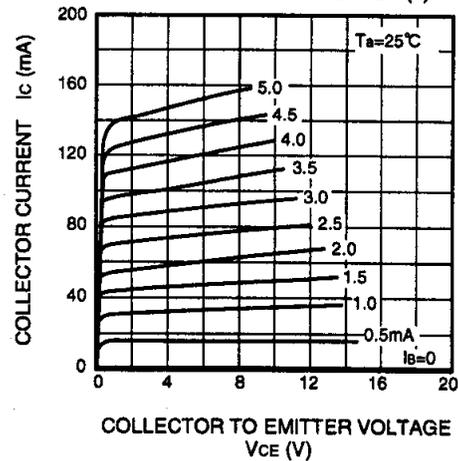
DC FORWARD CURRENT GAIN VS. COLLECTOR CURRENT



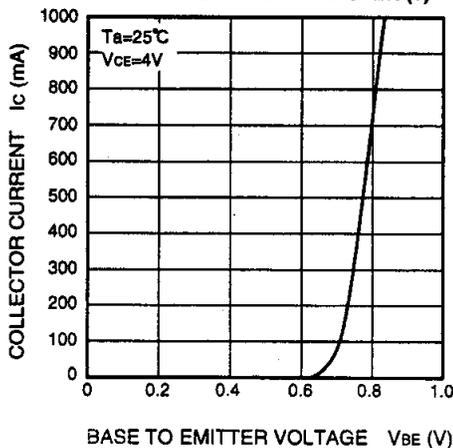
COMMON EMITTER OUTPUT (1)



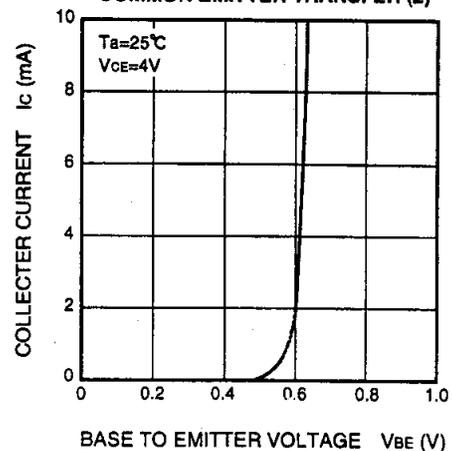
COMMON EMITTER OUTPUT (2)



COMMON EMITTER TRANSFER (1)



COMMON EMITTER TRANSFER (2)



 **ISAHAYA ELECTRONICS CORPORATION**

<http://www.idc-com.co.jp>
6-41, TSUKUBA, ISAHAYA, NAGASAKI, 854-0065, JAPAN

Keep safety in your circuit designs !

Isahaya Electronics Corporation puts the maximum effort into making semiconductor products better and more reliable, but there is always the possibility that trouble may occur with them. Trouble with semiconductors may lead to personal injury, fire or property damage. Remember to give consideration to safety when making your circuit designs, with appropriate measures such as (i) placement of substitutive, auxiliary circuits, (ii) use of non-flammable material or (iii) prevention against any malfunction or mishap.

Notes regarding these materials

•These materials are intended as reference to assist out customers in the selection of the Isahaya semiconductor product best suited to the customer's application, they do not convey any license under any intellectual property rights, or any other rights, belonging to Isahaya Electronics Corporation or a third party.
•Isahaya Electronics Corporation assumes no responsibility for any damage, or infringement of any third-party rights, originating in the use of any product data, diagrams, charts or circuit application examples contained in the materials.
•All information contained in these materials, including product data, diagrams and charts, represent information on products at the time of publication of these materials, and are subject to change by Isahaya Electronics Corporation without notice due to product improvements or other reasons. It is therefore recommended that customers contact Isahaya Electronics Corporation or authorized Isahaya Semiconductor product distributor for the latest product information before purchasing a product listed herein.
•The prior written approval of Isahaya Electronics Corporation is necessary to reprint or reproduce in whole or in part these materials.
•If these products or technologies are subject to the Japanese export control restrictions, they must be exported under a license from the Japanese government and cannot be imported into a country other than the approved destination. Any diversion or reexport contrary to the export control laws and regulations of Japan and/or the country of destination is prohibited.
•Please contact Isahaya Electronics Corporation or an authorized Isahaya Semiconductor product distributor for further details on these materials or the products contained therein.
