

3.5 x 6.0 mm

Ceramic - SM Crystal

FEATURES:

- Surface Mount Ceramic base Weld Metal lid Package with 4 pads
- Stable frequency characteristics over temperature and drive level
- Packed in Embossed Carrier Tape & Reel for Automatic Handling (Standard 1,000 piece/reel compliant with EIA-481-2)

APPLICATIONS:

Surface mount 3.5 x 6.0mm x 1.2mm Max. crystal is ideal for application to high-density circuit boards with reliable precision & excellent shock performance in wireless telecommunications devices.

• ELECTRICAL SPECIFICATIONS:

CTS Crystal Model Number	406	
Operating Mode of Oscillation & Cut	Fundamental/3 rd OT & AT-cut	
Frequency Range	10.0 to 50.0 MHz	
Frequency Calibration Tolerance @ 25°C	±30ppm Standard	
	(Other tighter tolerances are available; See P/N System).	
Frequency Stability Tolerance		
(Ref. to 25°C readings over Operating Temperature Range)	(Other tighter tolerances are available; See P/N System).	
Operating Temperature Range	-20°C to +70°C Standard.	
	(Extended -40°C to +85°C is available; See P/N System).	
Storage Temperature Range	-55°C to +125°C in a non-operating condition	
Drive Level	25 μw Typical & 100 μw Maximum	
Equivalent Series Resistance Maximum (ESR Max.)	See ESR Table	
Resonance Mode (To be specified by customer)	S for Series or Parallel with load capacitance	
	13Pf, 18Pf, 20Pf, Etc. (See P/N System).	
Surface Mount Temperature Reflow Condition	255°C ±5°C & 10 Sec. Max.	
Shunt Capacitance (C0)	4.0 pF Max. (2.5 ±0.5 pF Typ.)	

◆ ◆ CTS Communications Components, Inc. ◆ 171 Covington Drive ◆ Bloomingdale, IL 60108 ◆ 630-924-3500 ◆ ◆ ◆
 Document No. 008-0260-0

Page 1 of 4

Revision B Date: Nov. 21, 2003



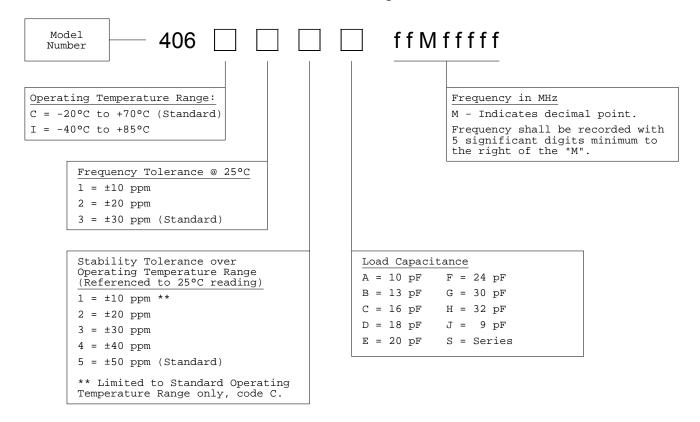
3.5 x 6.0 mm

Ceramic - SM Crystal

ESR Table:

Frequency Range (MHz)	Mode of Oscillation	ESR Max. (Ohms)
10.000 ~ 15.999 MHz	Fundamental	60
16.000 ~ 42.000 MHz	Fundamental	40
30.000 ~ 50.000 MHz	3 rd OT	80

PART NUMBERING SYSTEM for Ordering Information:



Part Number Examples: 406C35A14M31818, 406I33H24M00000

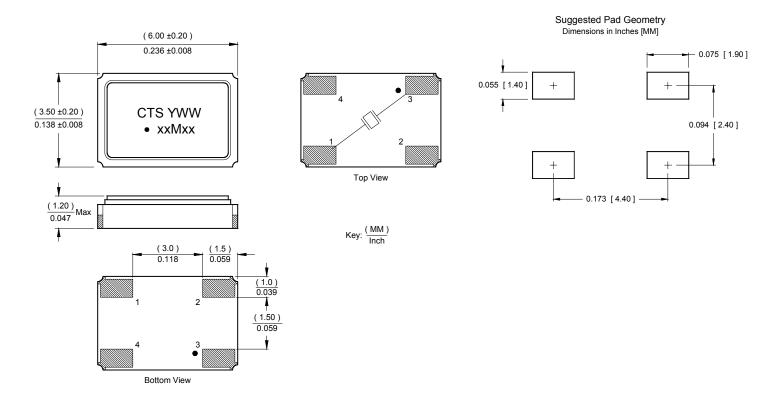
Page 2 of 4 Date: Nov. 21, 2003



3.5 x 6.0 mm

Ceramic - SM Crystal

MECHANICAL SPECIFICATIONS: 4 Pad Terminations plated with 0.3 to 1.0 µm gold (Au).



PRODUCT MARKING:

YWW = Date Code (last digit of year & week number)

xxMxx = Frequency shall be marked with 2 significant digits to the right of the "M".

(Customer specified codes maximum 6 characters can be marked instead of frequency)

QUALITY AND RELIABILITY:

- Quality Systems meet or exceed the requirements of ISO 9000: 2000 standards.
- Reliability Audits are performed on this or similar products with results available upon request.

◆ ◆ CTS Communications Components, Inc. ◆ 171 Covington Drive ◆ Bloomingdale, IL 60108 ◆ 630-924-3500 ◆ ◆ ◆

Revision B

Document No. 008-0260-0 Page 3 of 4

3.5 x 6.0 mm

Ceramic - SM Crystal

ENVIRONMENTAL SPECIFICATIONS:

 Storage Temperature -55°C to +125°C in a non-operating condition & no degradation of

performance following such exposure

• Temperature Cycle: 400 cycles, -55°C to +125°C, 10 min dwell, 1 min transfer

Mechanical Shock: 1,500g's, 0.5mS, 1/2 sine wave, 3 shocks each direction, in 3 planes Sinusoidal Vibration: 0.06" D.A., 10 to 55 Hz and 20g's, 55 to 2,000 Hz, 3 cycles per plane Gross Leak:

No leak shall appear while immersed in an FC40 or equivalent liquid

at 125°C for 20 seconds

Mass spectrometer leak rates less than 2x10⁻⁸ atm. cc/sec of Helium • Fine Leak: Product must survive 3 reflows of 260°C peak, 10 seconds maximum Resistance to Soldering Heat:

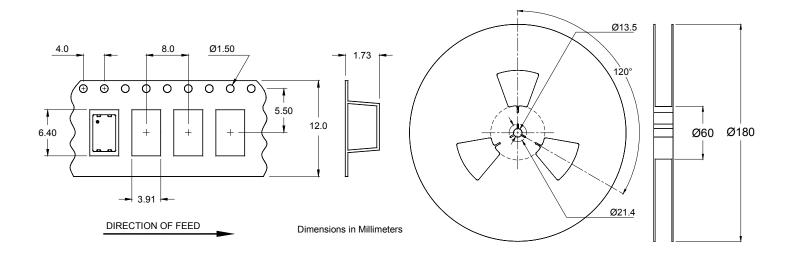
High Temperature Operating Bias: 2,000 hours at 125°C, disregarding frequency shift

≤ 5 ppm shift in 1,000 hours at 85°C Frequency Aging:

 Insulation Resistance 500 MΩ @ 100 ±15VDC

TAPE AND REEL PACKAGING INFORMATION:

Standard packaging quantity shall be 1,000 pieces on a 180mm reel compliant with Standard EIA-481-2



Page 4 of 4

Revision B Date: Nov. 21, 2003